


Impact of Climate Change on Temperature, Precipitation & Extreme Climate Indices in the Arab Region

Phil Graham
Senior Researcher – Climate and Water
Swedish Meteorological and Hydrological Institute (SMHI)
Sweden




Creating RICCAR Climate Projections

- A first step within RICCAR was to establish a common modelling domain for regional climate downscaling (became part of WCRP-CORDEX, a global cooperation)
- An ensemble of RCM projections was created over this domain
- Analyses were performed to assess the projected climate changes

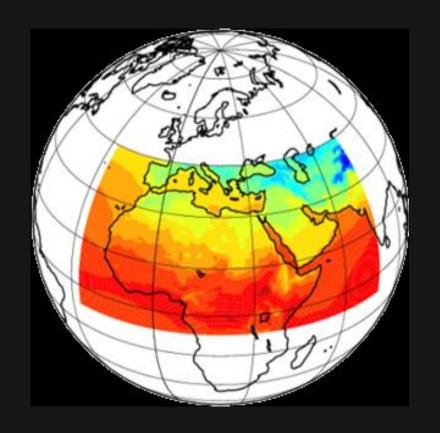






The CORDEX-Mena/Arab Domain

Regional "Domain" (RCM)



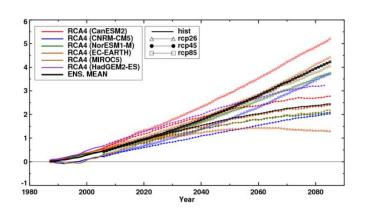
Size determined by Arab water resources & climate processes

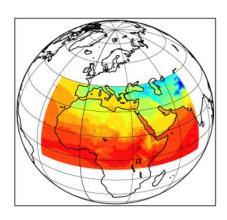
A specific region of the globe to be investigated in more detail with *R*egional *C*limate *M*odels (RCMs)



Climate Model Ensembles

- An "ensemble" means that we reproduce results many times using variations in how we go about it
- For climate modelling, different GCMs are coupled to RCMs to produce a range of results based on the same emissions





Global Climate Models (GCMs)

Regional Climate Models (RCMs)



RCM Simulations Used

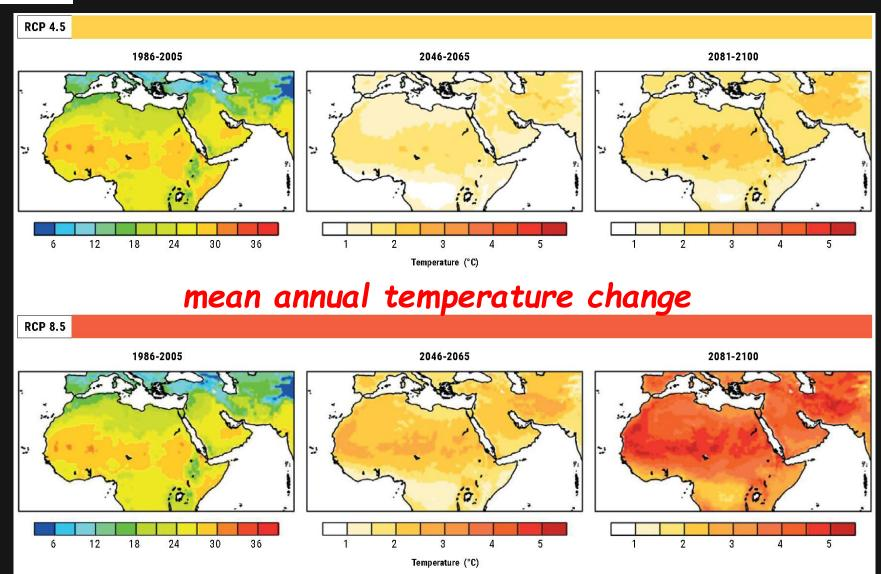
RCM Ensemble Matrix

RCM	Driving GCM/ Reanalysis	Evaluation 1979-2010	Historical 1950-2005	RCP 2.6 2006-2100	RCP 4.5 2006-2100	RCP 8.5 2006-2100	RESOLUTION (km)
RCA4	ERA-INTERIM	х					50
RCA4	EC-Earth		Х	X	Х	Х	50
RCA4	EC-Earth		Х			Х	25
RCA4	CNRM-CM5		Х		Х	Х	50
RCA4	GFDL-ESM2M		Х		Х	Х	50
RCA4	GFDL-ESM2M		Х			Х	25
HIRAM	GFDL-ESM2M		Х				25
REMO	MPI-ESM-LR		Х				50

8 future climate simulations analysed



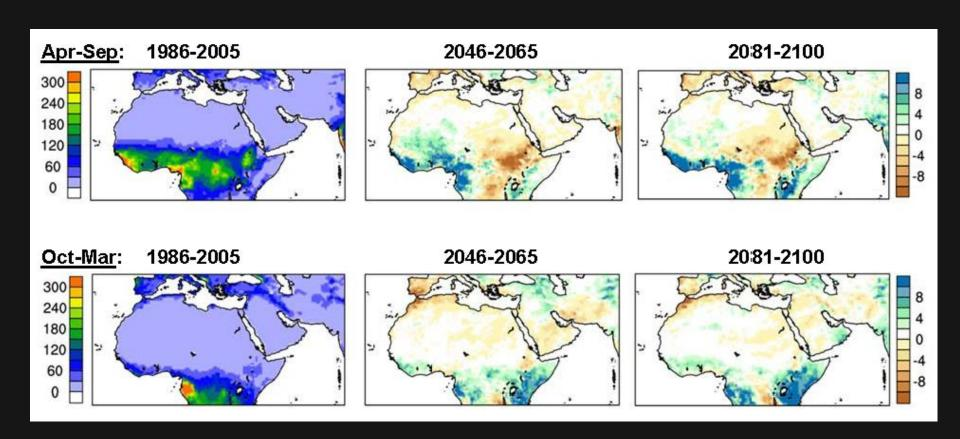
Future Projections - Temperature



RCA4: 3-member ensemble



Future Projections - Prec RCP 4.5

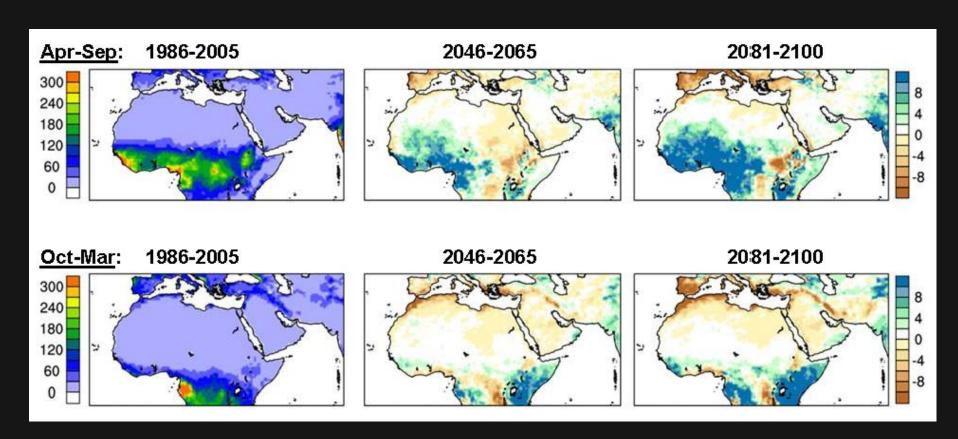


Precipitation

RCA4: 3-member ensemble



Future Projections - Prec RCP 8.5

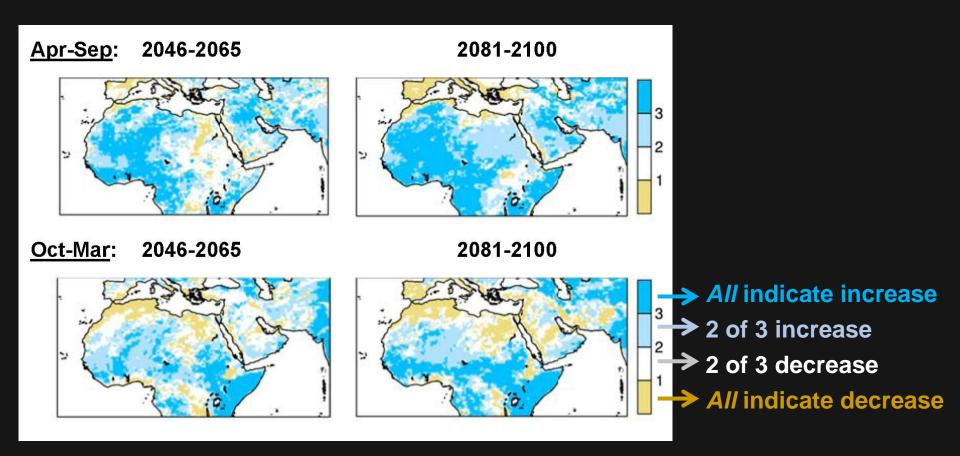


Precipitation

RCA4: 3-member ensemble




Future Projections - Prec RCP 8.5



RCA4: 3-member ensemble

Precipitation - agreement on signal of change

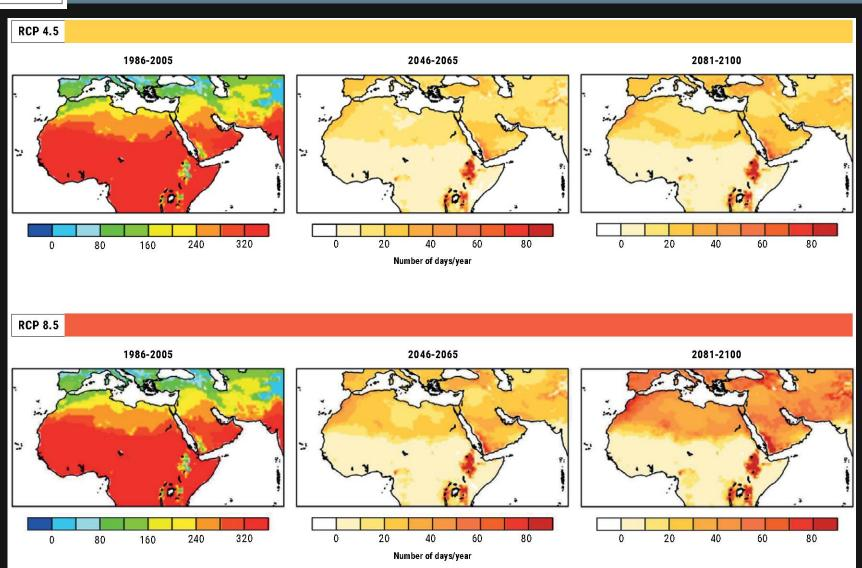



Climate Extremes Indices

SU	Number of summer days: Annual count of days when,
50	daily maximum temperature > 25°C
	daily maximum temperature > 25 C
SU35	Number of hot days: Annual count of days when,
	daily maximum temperature > 35 °C {defined for application in RICCAR}
SU40	Number of very hot days: Annual count of days when,
	daily maximum temperature > 40 °C { defined for application in RICCAR}
TR	Number of tropical nights: Annual count of days when,
	daily minimum temperature > 20°C.
	eme PRECIPITATION Indices
Extr	eme PRECIPITATION Indices Maximum length of dry spell: maximum number of consecutive days with, daily precipitation < 1mm
	Maximum length of dry spell: maximum number of consecutive days with,
CDD	Maximum length of dry spell: maximum number of consecutive days with, daily precipitation < 1mm
CDD	Maximum length of dry spell: maximum number of consecutive days with, daily precipitation < 1mm Maximum length of wet spell: maximum number of consecutive days with,
CDD CWD R10	 Maximum length of dry spell: maximum number of consecutive days with, daily precipitation < 1mm Maximum length of wet spell: maximum number of consecutive days with, daily precipitation ≥ 1mm
CDD	 Maximum length of dry spell: maximum number of consecutive days with, daily precipitation < 1mm Maximum length of wet spell: maximum number of consecutive days with, daily precipitation ≥ 1mm Annual count of 10mm precipitation days: when, daily precipitation ≥ 20mm

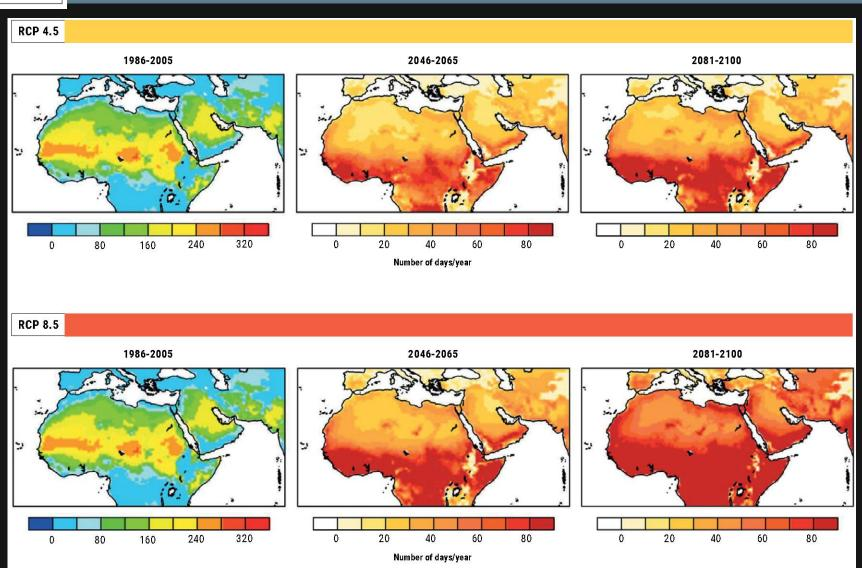



Temperature – "Summer" days (>25°C)



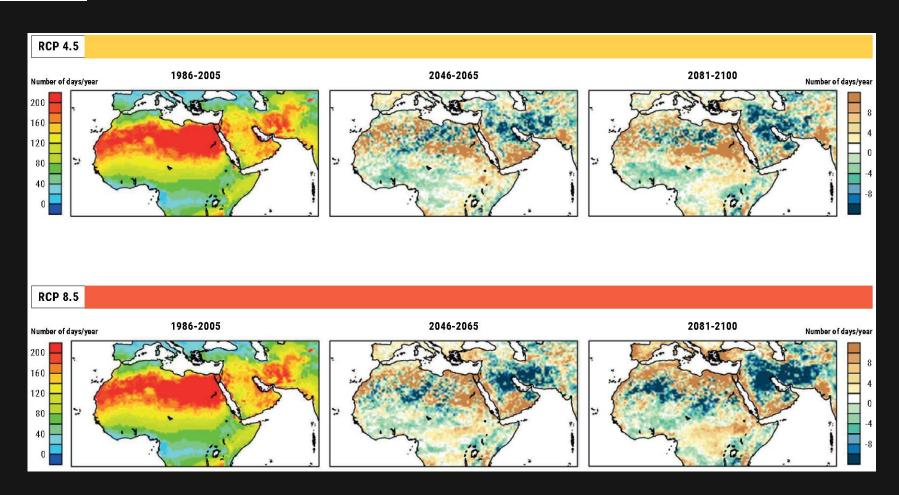



Temperature – "Hot" days (>35°C)



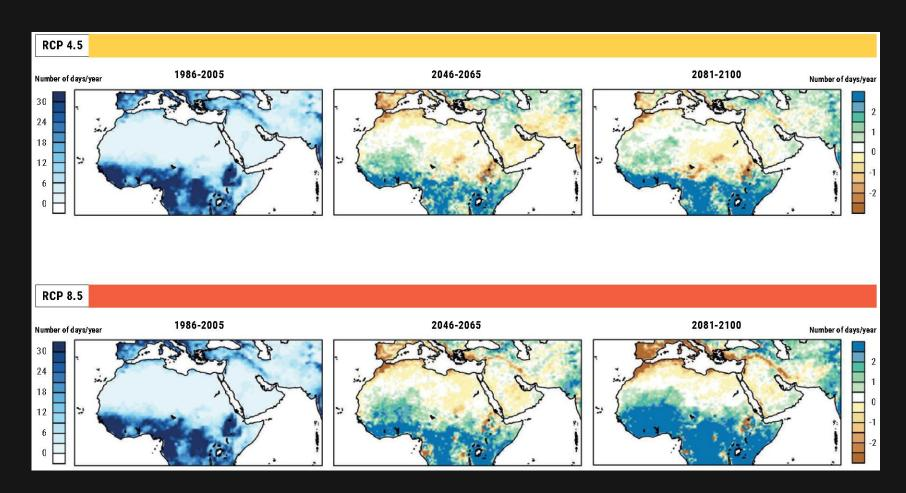



Dry Periods – # Consecutive Dry Days



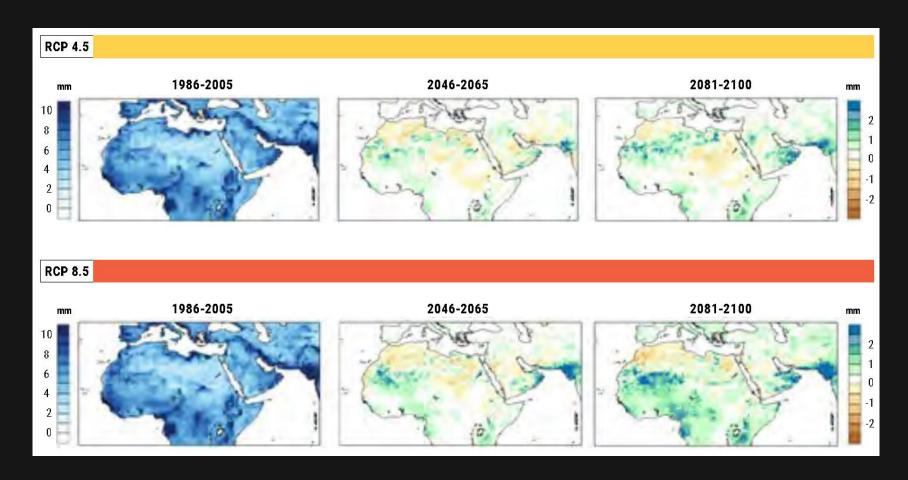


Intense Rainfall - R10 mm





Intense Rainfall - SDII





Highlights from RCM Projections

- Mean annual temperature change over the entire Arab domain is projected to
 - 1.6 °C at mid-century, 1.9 °C by end-of-century for RCP 4.5
 - 2.2 °C at mid-century, 4.0 °C by end-of-century for RCP 8.5 (with variations over different regions)
- A number of regions show larger temperature increase during summer than during winter
 - large increases for "hot" days (>35°C) and "very hot" days (>40°C)
 - much more severe for RCP 8.5 than for RCP 4.5
- Precipitation changes vary considerably over the region many areas show decreases
 - more severe for RCP 8.5 than for RCP 4.5
 - length of dry periods mostly increasing in both RCPs



Conclusions

- RICCAR sets a baseline for impact assessment in the Arab Region
- The lifetime of climate projections is usually long
- The RICCAR projection results will continue to be analysed by others over coming years, who will likely
 - apply different (innovative?) approaches to look at further aspects of impacts
 - add additional projections to add further insight and perspective



