Workshop on Employment Creation in the Lebanese Formal ICT Sector

Economic and Social Commission for Western Asia

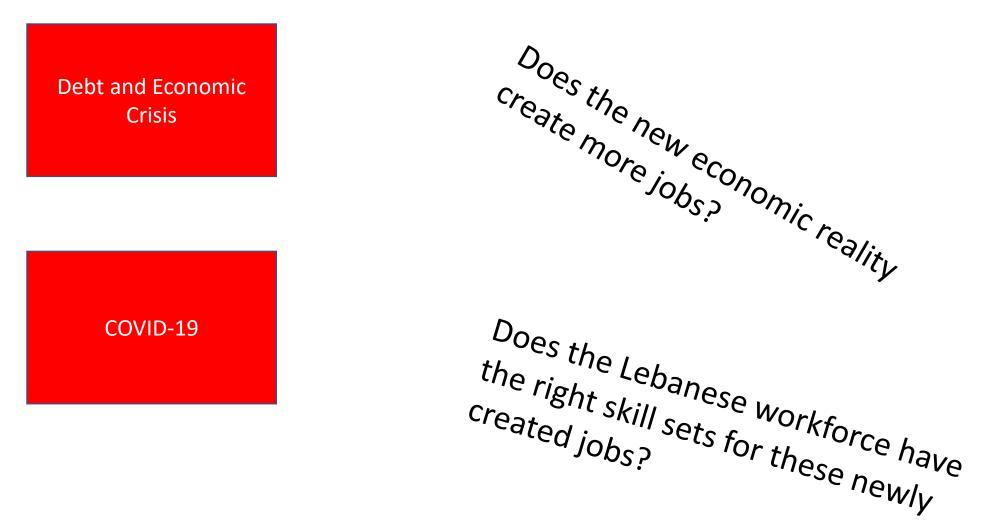


UNITED NATIONS

الدسلوا ESCWA Prepared by Salim Araji and Maria Hitti: Cluster 2 : Gender Justice, population and inclusive development cluster

Employment Creation in the Formal ICT Sector

Background



1. Employment Creation in the Formal Private Sector

Lebanon's Enterprise Surveys for 2013 and 2019 are used to have an overview on the structure of the formal private sector and how it has changed over time. The IT sector data coverage is limited!!!

These surveys cover firms in the manufacturing, agriculture and services **sectors** in six regions throughout Lebanon: Beirut, the Beqaa Valley, **Moun**t Lebanon, Nabatiyeh, North Lebanon, and South Lebanon.

They provide information on private sector development and employment creation factors that shape the business environment and employment demand.

ICT firms in the Sample.

<u>2013</u>

5 Firms in Computer and Related Activities of which:

- 1 Firm in Software Publishing
- **1** Firm in Software Consultancy and Supply
- 1 Firm in Database Activities and Online
 Distribution of Electronic Content
- 2 Firms in Other Computer Related Activities (Internet Programming and Tracking System based on description in dataset)
- 6 Firms in Wholesale of Electronic and Telecom Parts and Equipment
- 2 Firms in Telecommunications

<u>2019</u>

- 6 Firms in Computer and Related Activities of which:
 - **1** Firm in Software Publishing
 - 4 Firms in Software Consultancy and Supply
 - 1 Firm in Database Activities and Online
 Distribution of Electronic Content
- 3 Firms in Wholesale of Electronic and Telecom Parts and Equipment
- 2 Firms in Telecommunications

Employment Creation in the Formal Private Sector And ICT

EMPLOYMENT GROWTH BY SIZE, TRADE AND SECTOR

	2013	2019
Employment Growth	Percentages	Percentages
By Firm Size		
Small	8.5	-2.10
Medium	5.0	-0.87
Large	10.0	-0.9
By Trade		
Exporter	9.1	0.6
Non-Exporter	5.2	-2.1
By Sectors		
Manufacturing	8.7	-1.0
Hotels and restaurants	-6.0	-3.0
Transport	1.9	-8.0
Construction	14.8	-17.0
Wholesale and retail	6.7	1.2

	ICT Sector 2			2019		
	Employme	nt Growth	25%	25%		
ICT Sector		2013		2019		
Firm Size	Small	Medium	Large	Small	Medium	Large
Employment Growth	9%	58%	No data	0%	12%	No data

Source: ESCWA calculations based on the World Bank Enterprise Survey.

Note: Exporting firms here is based on 10 per cent and above of sales going to direct export activities. Note: *number of observations less than 50.

Employment Creation in the Formal Private Sector And ICT

Log Productivity

11.68

11.05

PRODUCTIVITY BY TRADE AND SECTOR

Productivity	Log Productivity	Log Productivity		
By Firm Size	2013	2019		
Small	11.03	10.79		
Medium	11.04	10.75		
Large	11.1	10.49		
By Trade				
Exporter	11.13	10.88		
Non-Exporter	11.00	10.71		
By Sector				
Manufacturing	10.9	10.7		
Hotels and restaurants	10.1	10.3		
Transport	10.7	11		
Construction	11	10.7		
Wholesale and retail	11.4	10.9		

	ICT Sec	ctor		2013	20	19
Log Productivity				11.47	11.	.25
CT Sector	2013				2019	
Firm Size	Small	Medium	Large	Small	Medium	Large

No data

Source: ESCWA calculations based on the World Bank Enterprise Survey. Note: Exporting firms here is based on 10 per cent and above of sales going to direct export activities. Note: *number of observations less than 50.

7

10.89

No data

11.55

Employment Creation in the Formal Private Sector And ICT

Elasticities	No Unit	No unit
By Firm Size	2013	2019
Small	0.28	0.06
Medium	0.29	0.10
Large	0.44	0.12
By Trade		
Exporter	0.51	0.48
Non-Exporter	0.16	-0.04
By Sector		
Manufacturing	0.36	0.11
Hotels&		
restaurants	0.5*	-1.1
Transport	1.66*	-0.14*
Construction	-0.28*	0.68
Wholesale and		
retail	0.23	0.19

ICT Sector	2013	2019
Elasticity	0.40	1.31
2013		2019

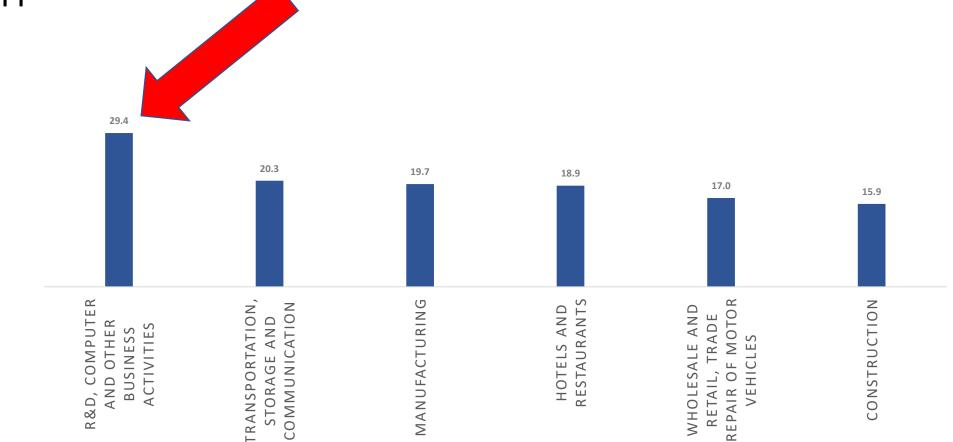
	r Sector	2013			2019		
Fi	rm Size	Small	Medium	Large	Small	Medium	Large
E	asticity	0.10	1.33	No data	0.45	2.17	No data

Source: ESCWA calculations based on the World Bank Enterprise Survey.

Note: Exporting firms here is based on 10 per cent and above of sales going to direct export activities.

Note: *number of observations less than 50.

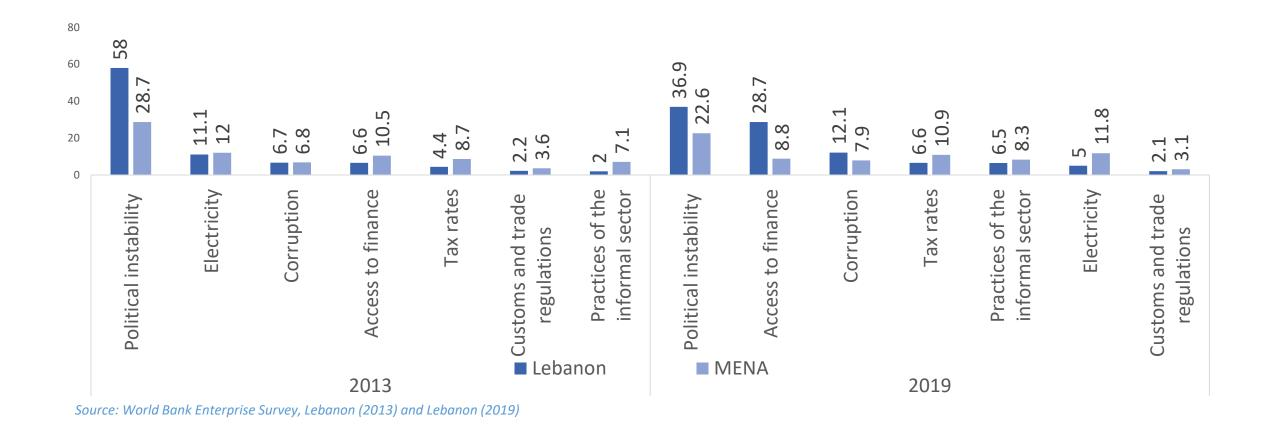
Female share of employment across sectors in the Arab region



Source: ESCWA calculations based on the World Bank Enterprise Survey.

FEMALE SHARE IN TOTAL FULL-TIME EMPLOYMENT (PERCENT)

5. Biggest Obstacles Facing Private Firms and relevant to ICT (%)



Political instability, corruption, access to finance and lack of electricity are all time blockers of Private sector development.

Thank you!

Economic and Social Commission for Western Asia



UNITED NATIONS

الاسلوا **ESCWA**