ESCWA Country Profiles 2009

] 🗢 🗢 🗲 🕒 🌒 🖕 🗲] 💷 🗲 🗢 🔵



United Nations Economic and Social Commission for Western Asia

ESCWA Country Profiles 2009



United Nations Economic and Social Commission for Western Asia

ACKNOWLEDGEMENTS

Efforts of ESCWA staff from the Statistics Division and the Office of the Executive Secretary, as well as Dr. Yusuf Mansur, Chief Executive Officer of Envision Consulting Group, have resulted in the issuance of this publication. The cover design, maps and layout were prepared by the ESCWA graphic design and publications unit.

CONTACT INFORMATION

For further information, inquiries or remarks, you may wish to contact the Statistics Division at ESCWA by e-mail: riecan@un.org, doumit@un.org, telephone: +961-1-978351, or fax: +961-1-981510.

CONTENTS

Acknowledgements	ii
Contact information	ii
Introduction	v
Symbols and abbreviations	vi
Map/ESCWA member countries	vii
National Statistical Offices of ESCWA member countries	viii
Glossary of terms	ix
Reference and data sources	xii
Country profiles	1
Bahrain	2
Egypt	4
Iraq	6
Jordan	8
Kuwait	10
Lebanon	12
Oman	14
Palestine	16
Qatar	18
Saudi Arabia	20
The Sudan	22
Syrian Arab Republic	24
United Arab Emirates	26
Yemen	28

The Economic Commission for Western Asia (ECWA) was established on 9 August 1973. In recognition of the social component of its work, the Commission was renamed the United Nations Economic and Social Commission for Western Asia (ESCWA) on 26 July 1985.

ESCWA covers 14 Arab countries, 13 of which are in Western Asia: Bahrain, Egypt, Iraq, Jordan, Kuwait, Lebanon, Oman, Palestine, Qatar, Saudi Arabia, the Syrian Arab Republic, the United Arab Emirates and Yemen, and the Sudan¹.

ESCWA aims at supporting economic and social development in the countries of the region and facilitating regional cooperation and integration. Distinguished by the power to convene, the Commission provides a regional forum for coordination and forging of common positions among its member countries.

This publication outlines the main social and economic indicators of ESCWA member countries. It was jointly prepared by the Statistics Division and the Office of the Executive Secretary. The data presented by this publication have been collected from diverse United Nations and national sources² and are for the most recent year available at the time of data collection.

It gives me great pleasure to present this publication which has been prepared as an indicative and general source of information highlighting the socio-economic situation of ESCWA member countries, and targeting the broad public.

Bader Omar Al Dafa ESCWA Executive Secretary

¹ The Sudan became a member of ESCWA in July 2008 pursuant to ECOSOC resolution 2008/8.

² All sources used in this publication are listed under the "References and Data Sources" section.

SYMBOLS AND ABBREVIATIONS

()	Data not available
65+	65 years of age or more
km ²	Square kilometres
%	Percentage
CAPMAS	Central Agency for Public Mobilization and Statistics (Egypt)
COSIT	Central Organization for Statistics and Information Technology (Iraq)
CPA	Comprehensive Peace Agreement
CPI	Consumer price index
ECWA	Economic Commission for Western Asia
EDB	Economic Development Board
FAO	Food and Agriculture Organization
GDI	Gender-related development index
GDP	Gross domestic product
ILO	International Labour Organization
IMF	International Monetary Fund
PLO	Palestinian Liberation Organization
PPP	Purchasing power parity
UNDP	United Nations Development Programme
UNESCO	United Nations Educational, Scientific and Cultural Organization
WHO	World Health Organization

MAP/ESCWA MEMBER COUNTRIES





NATIONAL STATISTICAL OFFICES OF ESCWA MEMBER COUNTRIES

Bahrain

Central Informatics Organization, at http://www.cio.gov.bh/en/default.asp

Egypt

Central Agency for Public Mobilization and Statistics (CAPMAS), at <u>http://www.capmas.gov.eg</u>

Iraq

Central Organization for Statistics and Information Technology (COSIT)

Jordan

Ministry of Planning, Department of Statistics, at http://www.dos.gov.jo

Kuwait

Central Statistical Organization, at http://scs.mop.gov.kw/

Lebanon

Central Administration for Statistics, at http://www.cas.gov.lb/

Oman

Ministry of National Economy, at http://www.moneoman.gov.om/

Palestine

Central Bureau of Statistics, at http://www.pcbs.gov.ps/

Qatar

Statistical Authority, at http://www.planning.gov.qa/

Saudi Arabia

Central Department of Statistics, at http://www.cds.gov.sa/statistics/indexe.htm

Syrian Arab Republic

Central Bureau of Statistics, at http://www.cbssyr.org/

United Arab Emirates

Central Directorate of Statistics, at http://www.economy.ae/English/Pages/default.aspx

Yemen

Central Statistical Organization, at http://cso-yemen.org/index.php?lng=english&/

GLOSSARY OF TERMS

Adult (15+) illiteracy rate: Percentage of the population aged 15 and over which cannot both read and write with understanding over total population in the same age class.

Adult economic activity rate: Percentage of the population aged 15 and over which is economically active according to the International Labour Organization definition, which includes all employed and unemployed persons, including those seeking work for the first time.

Consumer price index (CPI): Measure of the average price of consumer goods and services purchased by households.

Gender parity index in primary level enrolment (ratio of girls to boys): Ratio of the number of female students enrolled at primary level of education to the number of male students at the level.

Gender-related development index (GDI): Composite index of the standard of living in a country. It aims to show the inequalities between men and women in long and healthy life, knowledge, and a decent standard of living.

Gross domestic product (GDP): Aggregate measure of production equal to the sum of the gross values added of all resident institutional units engaged in production (plus any taxes, and minus any subsidies, on products not included in the value of their outputs).

Human development index: Composite index combining information on indicators of life expectancy, educational attainment and income (calculated for 177 countries).

Illiteracy rate (%) (ages 15-24): Percentage of the population aged 15-24 which cannot both read and write with understanding over total population in the same age class.

Infant mortality rate: Number of infants dying before reaching the age of one year per 1,000 live births in a given year.

Inflation rate: Rate of growth (percentage change) of the consumer price index (CPI) in the reference period.

Life expectancy at birth (years): Average number of years that a person at birth can be expected to live, assuming that age-specific mortality levels remain constant.

Maternal mortality ratio: Number of women who die from any cause related to or aggravated by pregnancy or its management (excluding accidental or incidental causes) during pregnancy and childbirth or within 42 days of termination of pregnancy, irrespective of the duration and site of the pregnancy, per 100,000 live births.

Median age of total population: Age that divides a population into two numerically equal groups, that is, half the people are younger than this age and half are older.

Mortality rate of children under five years old: See "Infant mortality rate".

Net enrolment ratio in secondary education: See "Net enrolment ratio in primary education".

Net enrolment ratio in primary education: Ratio of the number of children of official school age (as defined by the national education system) who are enrolled in primary school to the total population of children of official school age.

Per capita gross domestic product (constant US\$2,000): Real gross domestic product at US\$2,000 divided by total population.

Population: Counts all residents, regardless of legal status or citizenship, except for refugees not permanently settled in the country of asylum, who are generally considered part of the population of the country of origin.

Population below purchasing power parity (PPP) US\$1 per day (%): Percentage of the population living on less than US\$1.08 a day in terms of purchasing power parities at 1993 international prices. See "Purchasing power parity".

Population undernourished: Population below the minimum level of dietary energy consumption. The measure of food deprivation is based on the calculation of the average amount of food available for human consumption per person, the level of inequality in access to that food and the minimum number of calories required for an average person.

Purchasing power parity (PPP): Rate of currency conversion that equalizes the purchasing power of different currencies by eliminating the differences in price levels between countries. In their simplest form, the parities are simply price relatives which show the ratio of the prices in national currencies of the same good or service in different countries.

Real gross domestic product: Gross domestic product evaluated at the prices of the base year. It represents a measure of the volume of production, net of inflation.

Total fertility rate: Total number of children a woman would have by the end of her reproductive period if she experienced the currently prevailing age-specific fertility rates throughout her childbearing life.

Unemployment rate: Number of unemployed people divided by the total labour force. Unemployed people are all those who are not employed during a specified reference period but are available for work and have taken concrete steps to seek

paid employment or self-employment. The labour force consists of those who are employed plus those who are unemployed during the relevant reference period. It is the economically active portion of the population. Employment refers to being engaged in an economic activity during a specified reference period or being temporarily absent from such an activity, while economic activity refers to the production of goods and services for pay or profit or for use by own household.

Value added: Value added (at basic prices) is calculated from the production value plus subsidies on products less the purchases of goods and services (other than those purchased for resale in the same condition) plus or minus the change in stocks of raw materials and consumables less other taxes on products which are linked to turnover but not deductible. It represents the value added by the various factor inputs in the operating activities of the unit/country concerned.

Youth unemployment rate, ages 15-24: Number of unemployed people ages 15-24 divided by the labour force of the same age group. See "Unemployment rate".

REFERENCES AND DATA SOURCES

Government structure and political situation

Source: www.undp-pogar.org/countries

Demographic indicators

- Demographic indicators: Total population Source: United Nations Population Division, Population Prospects
- Human development indicators Source: United Nations Development Programme (UNDP), Human Development Report 2008 Update

Economic and social indicators

- Economic Source: ESCWA (<u>http://www.escwa.un.org</u>)
- Employment
 Sources:
 ESCWA (<u>http://www.escwa.un.org</u>)
 International Labour Organization (ILO)
- Education and literacy Source: United Nations Educational, Scientific and Cultural Organization (UNESCO) Statistics, (<u>http://www.uis.unesco.org</u>)
- Health

Sources: World Bank Database, World Development Indicators 2008 World Health Organization (WHO), Core Health Indicators Database (http://www.who.int/whosis/database/) Food and Agriculture Organization (FAO), FAOSTAT Database (http://faostat.fao.org/)

Charts and figures

- Population pyramids
 Source: United Nations Population Division, Population Prospects (<u>http://esa.un.org/unpp/</u>)
- Percentage of population by rural/urban status Source: Human Development Report 2007/2008, UNDP (http://hdrstats.undp.org/countries/datasheets)

- Real GDP growth rates in the ESCWA region Source: ESCWA, based on national sources and official figures
- Inflation rates Source: ESCWA, National Accounts Bulletin of the ESCWA Region No. 26
- Data for country groups are weighted averages, where weights for each year are based on GDP in 2,000 constant prices
- GDP per capita in constant US\$2,000 Source: ESCWA, National Accounts Bulletin of the ESCWA Region No. 28
- Value added by economic activity percentage distribution Source: United Nations Statistics Division, National Accounts Main Aggregate Database, available at: <u>http://unstats.un.org</u>
- Employment rates by sector Source: Human Development Report 2007/2008

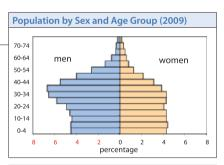




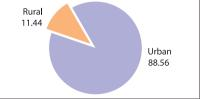
		-		-	
Government	structure and political situation		Base .	and the state	ating .
Type of State	Constitutional monarchy/unitary	_			PEASOAN
Independence	15 August 1971	_	A norpet		UDL3
Constitution	Approved and promulgated on 26 May 1973, suspended on 26 August 1975. The National Action Charter was approved by a national popular referendum on 14-15 February 2001, and a new constitution was issued on 14 February 2002.				Sense and Sense
Head of State	Shaikh Hamad bin Isa Al-Khalifa succeeded his late father as emir on 6 March 1999, and became king on 14 February 2002.	_			
Branches	Executive - King (chief of State); prime minister (head of Government); Council of Ministers (cabinet) is appointed by the king and headed by the prime minister.	_		Sector Sector	
	<i>Legislative</i> - The bicameral parliament (, Council of Representatives and a 40-me king. Members of both chambers serve	mber Sh	nura (Consulta		
	Judicial - The judiciary is organized in tw	/o branc	hes: the civil l	aw courts and th	ne Shari'a law courts.
Administrative divisions	Five governorates (muhafazat): Manam	a, Muha	rraq, Norther	n, Central and So	outhern.

Key ministries	Ministry of Social Development
and agencies	Ministry of Industry and Commerce
economic	Ministry of Finance
and social	Economic Development Board (EDB)
involved in economic	Ministry of Finance

Demographic indicators	
Total population, 2009	791,473
Female (%), 2009	42.61
Annual population growth rate (%), 2005-2010	1.79
Median age of total population (years), 2005	28.8
Human development index (rank 1-182), 2009	39
Total fertility rate (children per woman), 2005-2010	2.29
Life expectancy at birth (years), 2005-2010	75.64
Infant mortality rate (per 1,000 live births), 2005-2010	11.2
GDI rank, 2007	33







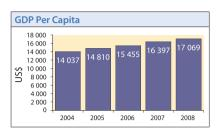
BAHRAIN

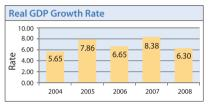
Economic indicators	
GDP (current US\$ million), 2008	21,902
GDP (constant US\$ million, base year 2000), 2008	31,239
Growth rate of real GDP, 2008	6.3
CPI (2000=100), 2008	114.4
Total exports (US\$ million), 2008	18,865
Total imports (US\$ million), 2008	12,530

Employment	
Adult economic activity rate (%), total (2007)	63.7
Adult economic activity rate (%), male (2007)	84.4
Adult economic activity rate (%), female (2007)	33.6
Unemployed (%), total (2007)	2.6
Unemployed (%), male (2007)	0.4
Unemployed (%), female (2007)	9.8
Estimated earned income, female (PPP US\$), 2005	10,496
Estimated earned income, male (PPP US\$), 2005	29,796
Economic activity rate (female rate as % of male rate, aged 15 and older), 2007	40

Education and literacy	
Net enrolment ratio in secondary education (2006)	93.4
Gross enrolment ratio in tertiary education (2006)	32.1
Adult (15+) illiteracy rate (%), men (2005-2007)	9.6
Adult (15+) illiteracy rate (%), women (2005-2007)	13.6
Illiteracy rate (%, ages 15-24), men (2005-2007)	0.2
Illiteracy rate (%, ages 15-24), women (2005-2007)	0.2
Public expenditure on education (% of GDP)	
Public expenditure on education (% of total Government expenditure)	
Health	

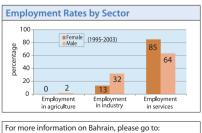
Health	
Public expenditure on health (% of GDP), 2005	2.5
Private expenditure on health (% of GDP), 2005	1.3
Population undernourished (% of total population)	
Health expenditure per capita (PPP US\$), 2005	933











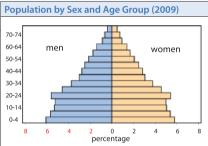
www.info.gov.bh/ar/s,69.





Government	structure and political situation	EGYPT
Type of State	Republic/unitary	LIBYAN ARAS
Independence	28 February 1922	DAMANURIYA separati a binne ana ana ana ana ana ana ana ana ana
Constitution	11 September 1971	A statement of the stat
Head of State	President: Muhammad Hosni Mubarak, since 14 October 1981	A Anny Anny Anny Anny Anny Anny Anny An
Branches	<i>Executive</i> - The prime minister and the cabinet are appointed by the president.	C Service Serv
	Legislative - Bicameral system; consists of the 454-seat People's Assembly (Majits al-Sha'b), 444 elected by popular vote and 10 appointed by the president; and the Advisory Council (Majits al-Shura), which functions only in a consultative role and consists of 264 seats, of which 176 are elected by popular vote and 88 are appointed by the president.	The second secon
		ivil law and Islamic legal principles with three levels of ; appeals; and cassation. The supreme court, or court of peals for all lower court cases.
Administrative divisions	Al Gharbiyah, Al Iskandariyah, Al Isma'ili	liyah, Al Bahr al Ahmar, Al Buhayrah, Al Fayyum, yah, Al Jizah, Al Minufiyah, Al Minya, Al Qahirah, rqiyah, As Suways, Aswan, Asyut, Bani Suwayf, Bur Sa'id, atruh, Qina, Shamal Sina', and Suhaj.
Key ministries	Ministry of Industry and Commerce	
and agencies involved in	Ministry of Social Affairs	
economic	Ministry of Finance	Population by Sex and Age Group (2009)
and social development		

Demographic indicators	
Total population, 2009	82,999,393
Female (%), 2009	49.7
Annual population growth rate (%), 2005-2010	1.76
Median age of total population (years), 2005	22.9
Human development index (rank 1-182), 2009	123
Total fertility rate (children per woman), 2005-2010	2.89
Life expectancy at birth (years), 2005-2010	71.34
Infant mortality rate (per 1,000 live births), 2005-2010	29.3
GDI rank, 2007	-







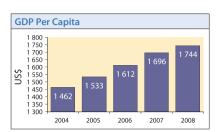
EGYPT

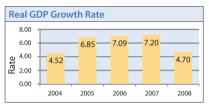
Economic indicators	
GDP (current US\$ million), 2008	160,582
GDP (constant US\$ million, base year 2000), 2008	142,193
Growth rate of real GDP, 2008	4.7
CPI (2000=100), 2008	186.4
Total exports (US\$ million), 2008	26,738
Total imports (US\$ million), 2008	54,045.8

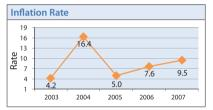
Employment	
Adult economic activity rate (%), total (2007)	47.3
Adult economic activity rate (%), male (2007)	71.2
Adult economic activity rate (%), female (2007)	23.8
Unemployed (%), total (2007)	9
Unemployed (%), male (2007)	6
Unemployed (%), female (2007)	18.6
Estimated earned income, male (PPP US\$), 2005	7,024
Estimated earned income, female (PPP US\$), 2005	1,635
Economic activity rate (female rate as % of male rate, aged 15 and older), 2007	33

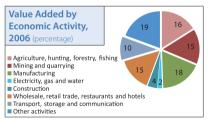
Education and literacy	
Net enrolment ratio in secondary education (2002)	80
Gross enrolment ratio in tertiary education (2005)	34.7
Adult (15+) illiteracy rate (%), men (2005-2007)	25.4
Adult (15+) illiteracy rate (%), women (2005-2007)	42.2
Illiteracy rate (%, ages 15-24), men (2005-2007)	12.1
Illiteracy rate (%, ages 15-24), women (2005-2007)	18.2
Public expenditure on education (% of GDP), 2007	3.8
Public expenditure on education (% of total Government expenditure), 2007	12.6

Health	
Public expenditure on health (% of GDP), 2005	2.3
Private expenditure on health (% of GDP), 2005	3.8
Population undernourished (% of total population), (2003-2005)	< 5
Health expenditure per capita (PPP US\$), 2005	279











www.eip.gov.eg/AboutEgypt/GeneralInfo.aspx.





Government s	structure and political situation	IRAQ
Type of State	Republic/federal	
Independence	Kingdom: 3 October 1932; Republic: 14 July 1958	SYRLAN / RESPUTE
Constitution	Provisional Constitution: 16 July 1970; Permanent Constitution: 15 October 2005	-
Head of State	The National Assembly re-elected President Jalal Talibani on 22 April 2006 for a second term in office.	致
Branches	<i>Executive</i> - The executive branch consists of the Presidency Council, the Council of Ministers, and its presiding prime minister. The Presidency Council consists of the president and two deputies, to be elected by the National Assembly.	- 20 5 A E O Same - 20 5 - 5 - 5 - 5 - 5 - 5 - 5 - 5 -
	<i>Legislative</i> - The National Assembly elected D 2006. The federal legislative authority is made and the Council of Union.	
	Judiciary - The judiciary is represented by cour rulings according to law. The Iraqi court syster status, and criminal courts.	
Administrative divisions	18 governorates (muhafazat): Al Anbar, Al Ba Babil, Baghdad, Dhi Qar, Diyala, Karbala', May As-Sulaymaniyah, and Dahuk. The last three	san, Ninaw



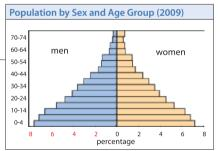
oud Mash-hadani as its speaker on 22 April e Council of Representatives (parliament)

erent kinds and levels which issue their ed into the civil courts, courts of personal

uthanna, Al Qadisiyah, An Najaf, At Ta'mim, va, Salahad Din, Wasit, Irbil, ted in the Kurdish Autonomous Region in the North.

Key ministries Ministry of Labour and Social Affairs and agencies involved in Ministry of Planning and Development Cooperation economic Ministry of Finance and social development

Demographic indicators		
Total population, 2009	30,747,296	
Female (%), 2009	49.44	
Annual population growth rate (%), 2005-2010	1.84	
Median age of total population (years), 2005	18.9	
Human development index (rank 1-182), 2009		
Total fertility rate (children per woman), 2005-2010	4.26	
Life expectancy at birth (years), 2005-2010	59.55	
Infant mortality rate (per 1,000 live births), 2005-2010	81.5	
GDI rank, 2009		







IRA

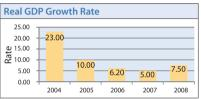
Economic indicators	
GDP (current US\$ million), 2008	89,128
GDP (constant US\$ million, base year 2000), 2008	21,701
Growth rate of real GDP, 2008	7.5
CPI (2000=100), 2008	664
Total exports (US\$ million), 2008	61,273
Total imports (US\$ million), 2008	21,005

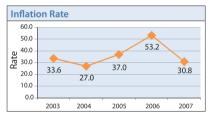
Employment	
Adult economic activity rate (%), total (2007)	28.4
Adult economic activity rate (%), male (2007)	47.8
Adult economic activity rate (%), female (2007)	8.3
Unemployed (%), total (2006)	17.5
Unemployed (%), male (2006)	16.2
Unemployed (%), female (2006)	22.6
Estimated earned income, male (PPP US\$), 2005	1,925
Estimated earned income, female (PPP US\$), 2005	374
Economic activity rate (female rate as % of male rate, aged 15 and older), 2007	17

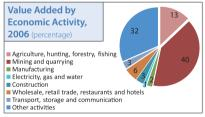
Education and literacy	
Net enrolment ratio in secondary education (2005)	38.4
Gross enrolment ratio in tertiary education (2005)	15.8
Adult (15+) illiteracy rate (%), men (1995-2004)	15.9
Adult (15+) illiteracy rate (%), women (1995-2004)	
Illiteracy rate (%, ages 15-24), men (1995-2004)	11.1
Illiteracy rate (%, ages 15-24), women (1995-2004)	
Public expenditure on education (% of GDP)	
Public expenditure on education (% of total Government expenditure)	

Health	
Public expenditure on health (% of GDP), 2005	3.1
Private expenditure on health (% of GDP), 2005	1
Population undernourished (% of total population)	
Health expenditure per capita (PPP US\$), 2005	130











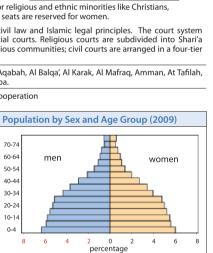
mofa.gov.iq/english/aboutiraq/default.aspx? pageid=38.





Government s	structure and political situation	and
Type of State	Constitutional monarchy/unitary	Contraction of the second
Independence	25 May 1946	17
Constitution	1 January 1952	NET-
Head of State	King Abdullah II became king on 7 February 1999.	EL
Branches	Executive - The prime minister and the Council of Ministers are appointed by the king to conduct all affairs of the State, internal and external, and are responsible to the House of Representatives.	THE REAL
	Legislative - The bicameral parliament (Majlis al-Umma) consists of a House of Notables (Senate) of 55 senators, who are appointed by the king for four years, and the House of Representatives (Majlis Al-Nuwaab), a 110-member body popularly elected for four years. Some seats are reserved f Circassians, Bedouins, and Chechens. Siz	
	Judiciary - Jordanian law is based on is divided into religious, civil, and spe courts and tribunals of non-Muslim relig- hierarchy.	cial courts. Religiou
Administrative divisions	12 governorates (muhafazat): Ajlun, Al ' Az Zarqa, Irbid, Jarash, Ma'an, and Mada	
Key ministries	Ministry of Planning and International C	ooperation
and agencies involved in	Ministry of Industry and Trade	
economic	Ministry of Finance	Population by S
		1

Ministry of Social Development



RIAN ARAB

*

Demographic indicators		
Total population, 2009	6,316,432	
Female (%), 2009	48.7	
Annual population growth rate (%), 2005-2010	3.04	
Median age of total population (years), 2005	21.1	
Human development index (rank 1-182), 2009	96	
Total fertility rate (children per woman), 2005-2010	3.13	
Life expectancy at birth (years), 2005-2010	72.54	
Infant mortality rate (per 1,000 live births), 2005-2010	19.4	
GDI rank, 2007	87	





and social

development

JORDAN


Economic indicators	
GDP (current US\$ million), 2008	21,259
GDP (constant US\$ million, base year 2000), 2008	13,187
Growth rate of real GDP, 2008	7.75
CPI (2000=100), 2008	145
Total exports (US\$ million), 2008	7,781.9
Total imports (US\$ million), 2008	16,872.2

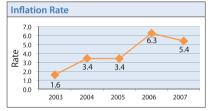
Employment	
Adult economic activity rate (%), total (2007)	39.8
Adult economic activity rate (%), male (2007)	64.4
Adult economic activity rate (%), female (2007)	14.7
Unemployed (%), total (2007)	13.1
Unemployed (%), male (2007)	10.3
Unemployed (%), female (2007)	25.6
Estimated earned income, female (PPP US\$), 2005	374
Estimated earned income, male (PPP US\$), 2005	2,566
Economic activity rate (female rate as % of male rate, aged 15 and older), 2007	23

Education and literacy		
Net enrolment ratio in secondary education (2007)	83.7	
Gross enrolment ratio in tertiary education (2007)	39.9	
Adult (15+) illiteracy rate (%), men (2005-2007)	4.8	
Adult (15+) illiteracy rate (%), women (2005-2007)	13	
Illiteracy rate (%, ages 15-24), men (2005-2007)	1.1	
Illiteracy rate (%, ages 15-24), women (2005-2007)	1	
Public expenditure on education (% of GDP), 1999	4.9	
Public expenditure on education (% of total Government expenditure), 1999	20.6	

Health	
Public expenditure on health (% of GDP), 2005	4.8
Private expenditure on health (% of GDP), 2005	
Population undernourished (% of total population), 2003-2005	
Health expenditure per capita (PPP US\$), 2005	649











www.tourism.jo/Inside/AboutJordan_ar.asp.



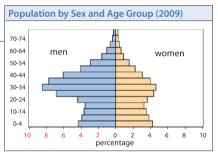


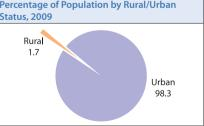
Government s	structure and political situation	a la
Type of State	Constitutional monarchy/unitary	- IRAQ
Independence	19 June 1961	* (*)
Constitution	11 November 1962	. KUWAIT
Head of State	Sheikh Sabah al-Ahmad al-Sabah became the emir of Kuwait on 29 January 2006.	
Branches	<i>Executive</i> - The emir appoints the prime minister and also appoints and dismisses ministers in consultation with the prime minister.	
	Legislative - The Kuwaiti legislature is the unicameral National Assembly (Majles al-Ummah) comprised of 50 members elected for a four-year term of office and 15 ministers who are not elected as members of parliament but who sit as ex-officio members.	
	and deputy of the court of cassation, the	by the Judicial Council, which consists of the president e president and deputy of the court of appeal, the I-Kulliyya Court, and the deputy of the Ministry of

divisions	Al Jahra', and Hawalli.
Key ministries and agencies involved in economic and social development	Ministry of Social Affairs and Labour Ministry of Planning Ministry of Finance

Administrative Five governorates (muhafazat): Al Ahmadi, Al Farwaniyah, Al 'Asimah,

Demographic indicators	
Total population, 2009	2,985,046
Female (%), 2009	40.46
Annual population growth rate (%), 2005-2010	2.44
Median age of total population (years), 2005	29.2
Human development index (rank 1-182), 2009	31
Total fertility rate (children per woman), 2005-2010	2.18
Life expectancy at birth (years), 2005-2010	77.59
Infant mortality rate (per 1,000 live births), 2005-2010	8.1
GDI rank, 2007	34





Percentage of Population by Rural/Urban

Status, 2009

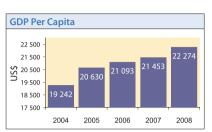
KUWAIT

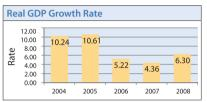
Economic indicators	
GDP (current US\$ million), 2008	147,909
GDP (constant US\$ million, base year 2000), 2008	65,019
Growth rate of real GDP, 2008	6.3
CPI (2000=100), 2008	130.8
Total exports (US\$ million), 2008	87,093
Total imports (US\$ million), 2008	24,875

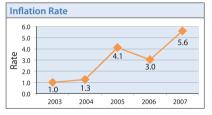
Employment	
Adult economic activity rate (%), total (2007)	66.9
Adult economic activity rate (%), male (2007)	81
Adult economic activity rate (%), female (2007)	43.1
Unemployed (%), total (2006)	1.3
Unemployed (%), male (2006)	0.8
Unemployed (%), female (2006)	2.9
Estimated earned income, female (PPP US\$), 2005	12,623
Estimated earned income, male (PPP US\$), 2005	36,403
Economic activity rate (female rate as % of male rate, aged 15 and older), 2007	53

Education and literacy		
Net enrolment ratio in secondary education (2006)	76.6	
Gross enrolment ratio in tertiary education (2006)	17.6	
Adult (15+) illiteracy rate (%), men (2005-2007)	4.8	
Adult (15+) illiteracy rate (%), women (2005-2007)	6.9	
Illiteracy rate (%, ages 15-24), men (2005-2007)	1.6	
Illiteracy rate (%, ages 15-24), women (2005-2007)	1.5	
Public expenditure on education (% of GDP), 2006	3.6	
Public expenditure on education (% of total Government expenditure), 2006	12.9	

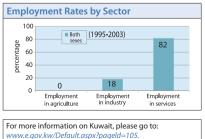
Health	
Public expenditure on health (% of GDP), 2005	1.7
Private expenditure on health (% of GDP), 2005	0.5
Population undernourished (% of total population), 2003-2005	< 5
Health expenditure per capita (PPP US\$), 2005	490













Government structure and political situation

Type of State	Republic/unitary	
Independence	22 November 1943	
Constitution	The Constitution was adopted on 23 May 1926 and later amended in 1949. The National Reconciliation Agreement (the Taif Accord) of 1989 created a 50-50 balance between Christian and Muslim parliament members, increased the number of seats in parliament, and transferred some powers from the head of State to the prime minister and the cabinet.	
Head of State	President: Michel Suleiman, since 25 May 2008	
Branches	Executive - The executive branch consists of the prime minister and the Council of Ministers. The prime minister, serving as the president of	



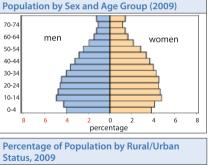
the Council of Ministers, is the head of Government. According to the Constitution, presidential acts must be countersigned by the prime minister or the ministers concerned, with the exception of the decree appointing the prime minister and the decree accepting the resignation of the Government.

Legislative - An assembly of 128 members elected for four-year terms.

Judiciary - Courts are divided into ordinary courts and religious courts. Ordinary courts are subdivided into criminal and civil departments. The Shari'a courts are divided into Sunni and Shi'a units, which settle matters of personal status in each community. The ecclesiastical courts, composed of various Christian and Jewish divisions, settle matters of personal status for individuals from their respective communities.

Administrative divisions	<i>Six regional governorates (muhafazat):</i> Beirut, North Lebanon (Ech-Chimal), Mount Lebanon (Jabal Loubnan), South Lebanon (Ej-Jnoub), Bekaa (El-Bekaa), and Al-Nabatiyah.	
Key ministries and agencies involved in economic and social development	Ministry of Economy and Trade Ministry of Social Affairs Ministry of Finance	Population by Sex and Age Group (2009)

Demographic indicators	
Total population, 2009	4,223,553
Female (%), 2009	51
Annual population growth rate (%), 2005-2010	1.05
Median age of total population (years), 2005	27.1
Human development index (rank 1-182), 2009	83
Total fertility rate (children per woman), 2005-2010	2.21
Life expectancy at birth (years), 2005-2010	71.99
Infant mortality rate (per 1,000 live births), 2005-2010	22
GDI rank, 2007	71





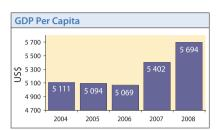
LEBANON

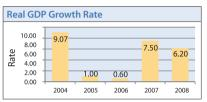
Economic indicators	
GDP (current US\$ million), 2008	27,195
GDP (constant US\$ million, base year 2000), 2008	23,878
Growth rate of real GDP, 2008	6.2
CPI (2000=100), 2008	130.9
Total exports (US\$ million), 2008	3,478.3
Total imports (US\$ million), 2008	16,136.7

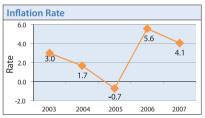
Employment	
Adult economic activity rate (%), total (2007)	50.1
Adult economic activity rate (%), male (2007)	77.3
Adult economic activity rate (%), female (2007)	24.8
Unemployed (%), total, (2004)	7.9
Unemployed (%), male, (2004)	7.3
Unemployed (%), female, (2004)	9.5
Estimated earned income, female (PPP US\$), 2005	2,701
Estimated earned income, male (PPP US\$), 2005	8,585
Economic activity rate (female rate as % of male rate, aged 15 and older), 2007	32

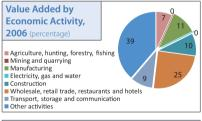
Education and literacy	
Net enrolment ratio in secondary education (2008)	74.6
Gross enrolment ratio in tertiary education (2007)	51.6
Adult (15+) illiteracy rate (%) (2005-2007), men	6.6
Adult (15+) illiteracy rate (%) (2005-2007), women	14
Illiteracy rate (%, ages 15-24) (2005-2007), men	1.6
Illiteracy rate (%, ages 15-24) (2005-2007), women	0.9
Public expenditure on education (% of GDP), 2007	2.7
Public expenditure on education (% of total Government expenditure), 2007	9.6

Health	
Public expenditure on health (% of GDP), 2005	3.8
Private expenditure on health (% of GDP), 2005	4.9
Population undernourished (% of total population), 2003-2005	< 5
Health expenditure per capita (PPP US\$), 2005	584













- ·				
Government	structure	and po	litical	situation

Type of State	Monarchy/unitary
Independence	In 1970, the country's name was changed from the Sultanate of Masqat and Oman to the Sultanate of Oman.
Constitution	The Basic Law was enacted on 6 November 1996 by Royal Decree No. 101 of 1996.
Head of State	Sultan Qaboos bin Said al Said became sultan on 23 July 1970.
Branches	<i>Executive</i> - The sultan also serves as the prime minister and presides over the Council of Ministers.
	Legislative - The bicameral parliament, which functions mainly in an advisory capacity but has some powers to propose legislation, is composed of an appointed upper house, the Council of State (Majlis ad-Dawla), and a lower chamber, the Shura Council (Majlis ash-Shura), whose members are elected for three-year terms.



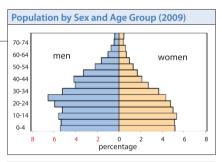
Judiciary - All civil, criminal and commercial matters fall under the jurisdiction of the courts of first instance. Shari'a courts have jurisdiction over matters of personal status and family law.

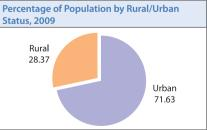
 Administrative divisions
 Six regions (mintaqat): Ad Dakhiliyah, Al Batinah, Al Wusta, Ash Sharqiyah, Az Zahirah, and Masqat with two governorates (muhafazat): Musandam, Zufar.

 Key ministries
 Ministry of National Economy

and agencies involved in economic and social development Ministry of Social Affairs

Demographic indicators	
Total population, 2009	2,845,415
Female (%), 2009	43.58
Annual population growth rate (%), 2005-2010	1.97
Median age of total population (years), 2005	22.5
Human development index (rank 1-182), 2009	56
Total fertility rate (children per woman), 2005-2010	3
Life expectancy at birth (years), 2005-2010	75.64
Infant mortality rate (per 1,000 live births), 2005-2010	12.3
GDI rank, 2007	56





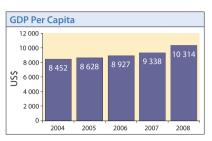
OMAN

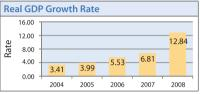
Economic indicators	
GDP (current US\$ million), 2008	60,377
GDP (constant US\$ million, base year 2000), 2008	28,729
Growth rate of real GDP, 2008	12.84
CPI (2000=100), 2008	122.5
Total exports (US\$ million), 2008	37,719.1
Total imports (US\$ million), 2008	22,924.7

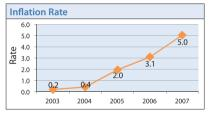
Employment	
Adult economic activity rate (%), total (2007)	55.2
Adult economic activity rate (%), male (2007)	76.6
Adult economic activity rate (%), female (2007)	25.8
Unemployed (%), total (2003)	23
Unemployed (%), male (2003)	19.4
Unemployed (%), female (2003)	40.1
Estimated earned income, female (PPP US\$), 2005	4,516
Estimated earned income, male (PPP US\$), 2005	23,880
Economic activity rate (female rate as % of male rate, aged 15 and older), 2007	34

Education and literacy	
Net enrolment ratio in secondary education (2008)	78.2
Gross enrolment ratio in tertiary education (2007)	25.5
Adult (15+) illiteracy rate (%), men (2005-2007)	10.6
Adult (15+) illiteracy rate (%), women (2005-2007)	22.5
Illiteracy rate (%, ages 15-24), men (2005-2007)	1.2
Illiteracy rate (%, ages 15-24), women (2005-2007)	2.1
Public expenditure on education (% of GDP), 2006	4
Public expenditure on education (% of total Government expenditure), 2006	31.1

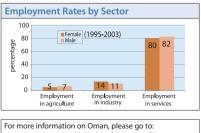
Health	
Public expenditure on health (% of GDP), 2005	2.1
Private expenditure on health (% of GDP), 2005	0.4
Population undernourished (% of total population)	
Health expenditure per capita (PPP US\$), 2005	390











www.omanet.om/arabic/regions/regions.asp?cat=reg.





Government structure and political situation

dovernment structure and pointeur struction		
Type of State	N/A	
Independence	On 13 September 1993, the Declaration of Principles on Interim Self-Government Arrangements was signed by Palestinian Liberation Organization (PLO) Head Yasser Arafat and Israeli Prime Minister Yitzhak Rabin.	
Constitution	The Basic Law was ratified on 29 May 2002.	
Head of State	Mahmoud Abbas was elected president on 9 January 2005.	
Branches	<i>Executive</i> - The president, the prime minister and the cabinet form the executive branch. The president appoints the prime minister, who forms the cabinet.	
	<i>Legislative</i> - The unicameral legislative branch is the Palestinian Legislative Council with 132 elected members. The president serves as the 133 rd member.	
	Judiciary - The judiciary is composed of a instance, and courts of appeal.	



Judiciary - The judiciary is composed of a hierarchy of courts: magistrate courts, courts of first instance, and courts of appeal.

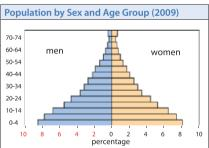
 Administrative divisions
 16 electoral constituencies: Jerusalem, Jericho, Bethlehem, Hebron, Nablus, Jenin, Tulkarm, Qalqilya, Tubas, Salfit, Ramallah, Gaza North (Jabaliah), Gaza City, Deir el-Balah, Khan Younis, and Rafah.

 Key ministries and agencies involved in Unistry of National Economy
 Ministry of National Economy

 Ministry of Social Affairs
 Population by Sex and Age Group (2009)

development	
and social	Ministry of Finance
economic	Ministry of Social Affairs
	M:
involved in	

Demographic indicators	
Total population, 2009	4,277,360
Female (%), 2009	49.1
Annual population growth rate (%), 2005-2010	3.2
Median age of total population (years), 2005	16.9
Human development index (rank 1-182), 2009	110
Total fertility rate (children per woman), 2005-2010	5.09
Life expectancy at birth (years), 2005-2010	73.42
Infant mortality rate (per 1,000 live births), 2005-2010	17.5
GDI rank, 2007	







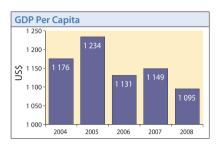
PALESTINE


Economic indicators	
GDP (current US\$ million), 2008	5,271
GDP (constant US\$ million, base year 2000), 2008	4,539
Growth rate of real GDP, 2008	-1.7
CPI (2000=100), 2008	139.2
Total exports (US\$ million), 2008	426
Total imports (US\$ million), 2008	2,710

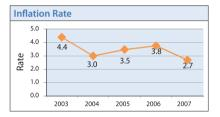
Employment	
Adult economic activity rate (%), total (2007)	41.9
Adult economic activity rate (%), male (2007)	67.7
Adult economic activity rate (%), female (2007)	15.7
Unemployed (%), total (2007)	21.5
Unemployed (%), male (2007)	22.1
Unemployed (%), female (2007)	19
Estimated earned income, female (PPP US\$), 2005	
Estimated earned income, male (PPP US\$), 2005	
Economic activity rate (female rate as % of male rate, aged 15 and older), 2007	23

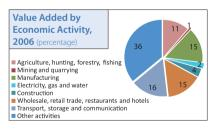
Education and literacy	
Net enrolment ratio in secondary education (2007)	88.6
Gross enrolment ratio in tertiary education (2007)	46.2
Adult (15+) illiteracy rate (%), men (2005-2007)	2.8
Adult (15+) illiteracy rate (%), women (2005-2007)	9.7
Illiteracy rate (%, ages 15-24), men (2005-2007)	0.9
Illiteracy rate (%, ages 15-24), women (2005-2007)	1.1
Public expenditure on education (% of GDP)	
Public expenditure on education (% of total Government expenditure)	

Health	
Public expenditure on health (% of GDP), 2004	7.8
Private expenditure on health (% of GDP), 2004	5.2
Population undernourished (% of total population), 2003-2005	
Health expenditure per capita (PPP US\$)	











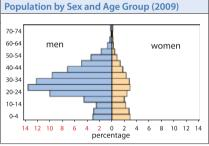


Government structure and political situation

	and and pointed of an official official official of the second seco	Atlant, all Valle at Detail
Type of State	Monarchy/unitary	- An annual of States Annual Annual
Independence	3 September 1971	Tarray and the state of the sta
Constitution	Adopted on 29 April 2003, but not promulgated	and an and a stars and a stars and a stars
Head of State	Since 27 June 1995, Emir Sheikh Hamad bin Khalifa al-Thani	Law and a second
Branches	<i>Executive</i> - Executive authority consists of the emir and the prime minister, whom the emir appoints.	
	Legislative - The Advisory Council (Majlis al-Shura), with the power to legislate and question ministers, consists of 30 elected members and 15 appointed by the emir.	
	Judiciary - The judiciary is organized in a three-tier system: the court of justice, the Shari'a courts of first instance, and the court of cassation. The court of	
	cassation has one chamber for Shari'a case court of justice.	es and one that serves as the appellate court for the
Administrative divisions	Ten municipalities (baladiyat) : Ad Dawhah Ar Rayyan, Ash Shamal, Jarayan al Batnah, L	. Al Ghuwayriyah, Al Jumayliyah, Al Khawr, Al Wakrah, Imm Sa'id, and Umm Salal.

Key ministries Ministry of Economy and Commerce and agencies General Secretariat for Development Planning involved in Ministry of Finance economic and social development

Demographic indicators	
Total population, 2009	1,409,423
Female (%), 2009	24.58
Annual population growth rate (%), 2005-2010	2.11
Median age of total population (years), 2005	31.1
Human development index (rank 1-182), 2009	33
Total fertility rate (children per woman), 2005-2010	2.66
Life expectancy at birth (years), 2005-2010	75.59
Infant mortality rate (per 1,000 live births), 2005-2010	8.2
GDI rank, 2007	35



QATAR





OATAR

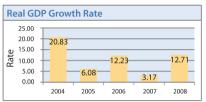
Economic indicators	
GDP (current US\$ million), 2008	100,407
GDP (constant US\$ million, base year 2000), 2008	34,036
Growth rate of real GDP, 2008	12.7
CPI (2000=100), 2008	176.9
Total exports (US\$ million), 2008	56,593.6
Total imports (US\$ million), 2008	27,900.6

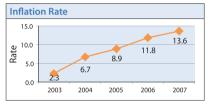
Employment	
Adult economic activity rate (%), total (2007)	85.1
Adult economic activity rate (%), male (2007)	94.9
Adult economic activity rate (%), female (2007)	49.3
Unemployed (%), total (2007)	0.5
Unemployed (%), male (2007)	0.2
Unemployed (%), female (2007)	2.6
Estimated earned income, female (PPP US\$), 2005	9,211
Estimated earned income, male (PPP US\$), 2005	37,774
Economic activity rate (female rate as % of male rate, aged 15 and older), 2007	52

Education and literacy	
Net enrolment ratio in secondary education (2008)	79.2
Gross enrolment ratio in tertiary education (2007)	20
Adult (15+) illiteracy rate (%), men (2005-2007)	6.2
Adult (15+) illiteracy rate (%), women (2005-2007)	9.6
Illiteracy rate (%, ages 15-24), men (2005-2007)	0.9
Illiteracy rate (%, ages 15-24), women (2005-2007)	1
Public expenditure on education (% of GDP), 2005	3.3
Public expenditure on education (% of total Government expenditure), 2005	19.6

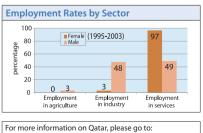
Health	
Public expenditure on health (% of GDP), 2005	3.2
Private expenditure on health (% of GDP), 2005	0.9
Population undernourished (% of total population)	
Health expenditure per capita (PPP US\$), 2005	1,283









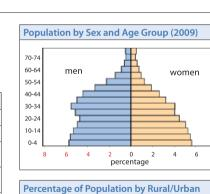


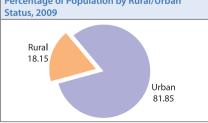
www.mofa.gov.qa/details.cfm?id=105.



SAUDI ARABIA

Government	structure and political situation	A A A A A A A A A A A A A A A A A A A
Type of State	Monarchy/unitary	ACTIVITY AND ACTIVITY ACTIVITY AND ACTIVITY
Independence	23 September 1932	
Constitution	The Basic Law was adopted by King Fahd in March 1992, and introduced in 1993.	C UNICA Pose noo Staff 163/01
Head of State	Crown Prince Abdullah bin Abd al-Aziz al-Saud ascended the throne on 3 August 2005.	
Branches	Executive - The king serves as prime minister.	
	Legislative - The king appoints the 120 members of the Consultative Council (Majlis ash-Shura), which is advisory with no legislative authority, for four-year terms.	
	Judiciary - The judicial system is composed of a four-tiered hierarchy of Shari'a courts.	
Administrative divisions		dud Ash Shamaliyah, Al Jawf, Al Madinah, Al Qasin e), 'Asir, Ha'il, Jizan, Makkah, Najran, and Tabuk.
Key ministries	Ministry of Economy and Planning	
and agencies involved in	Ministry of Social Affairs	
economic and social development	Ministry of Finance	





8

Demographic indicators	
Total population, 2009	25,720,605
Female (%), 2009	45.2
Annual population growth rate (%), 2005-2010	2.24
Median age of total population (years), 2005	23.3
Human development index (rank 1-182), 2009	59
Total fertility rate (children per woman), 2005-2010	3.35
Life expectancy at birth (years), 2005-2010	72.78
Infant mortality rate (per 1,000 live births), 2005-2010	18.8
GDI rank, 2007	60

ESCWA Country Profiles 2009

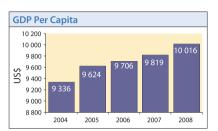
SAUDI ARABIA

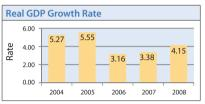
Economic indicators	
GDP (current US\$ million), 2008	467,601
GDP (constant US\$ million, base year 2000), 2008	252,414
Growth rate of real GDP, 2008	4.15
CPI (2000=100), 2008	117.2
Total exports (US\$ million), 2008	328,930
Total imports (US\$ million), 2008	115,113

Employment	
Adult economic activity rate (%), total (2007)	54.3
Adult economic activity rate (%), male (2007)	80.3
Adult economic activity rate (%), female (2007)	19.1
Unemployed (%), total (2007)	5.6
Unemployed (%), male (2007)	4.2
Unemployed (%), female (2007)	13.2
Estimated earned income, female (PPP US\$), 2005	4,031
Estimated earned income, male (PPP US\$), 2005	25,678
Economic activity rate (female rate as % of male rate, aged 15 and older), 2007	24

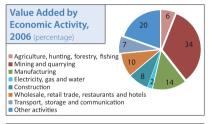
Education and literacy	
Net enrolment ratio in secondary education (2007)	73
Gross enrolment ratio in tertiary education (2006)	30.2
Adult (15+) illiteracy rate (%), men (2005-2007)	10.9
Adult (15+) illiteracy rate (%), women (2005-2007)	20.6
Illiteracy rate (%, ages 15-24), men (2005-2007)	1.9
Illiteracy rate (%, ages 15-24), women (2005-2007)	4.1
Public expenditure on education (% of GDP), 2005	6.8
Public expenditure on education (% of total Government expenditure), 2005	27.6

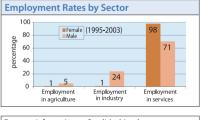
Health	
Public expenditure on health (% of GDP), 2005	2.6
Private expenditure on health (% of GDP), 2005	0.8
Population undernourished (% of total population), (2003-2005)	< 5
Health expenditure per capita (PPP US\$), 2005	570











For more information on Saudi Arabia, please go to: www.chamber.org.sa/dbs/trade_dir/Statistics/statYB2006/ Pages/Arabic_English_InformationKSA.htm.



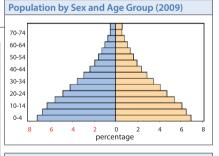


	structure and political situation	EGYPT
Type of State	Republic	and a second second for the second se
Independence	1 January 1956	
Constitution	Constitution implemented on 30 June 1998, partially suspended on 12 December 1999 by President Omar al-Bashir. Under the Comprehensive Peace Agreement (CPA), the Interim National Constitution was ratified on 9 July 2005.	
Head of State	Omar al-Bashir initially took office in 1989, though he was sworn in as president only in October 1993, then elected in March 1996 for a five-year term and re-elected in December 2000.	CUDAN
Branches	<i>Executive</i> - Chief of State: President Omar al-Bashir (since 16 October 1993); and a cabinet composed of the president, two vice-presidents and two assistants to the president.	De averande en la construir de
	members are indirectly elected by State	islature consists of a Council of States of 50 seats whose legislatures to serve six-year terms, and a National are currently appointed in accordance with the 2005 CPA er sharing.
		ustices, national supreme court, national courts of ational Judicial Service Commission undertakes overall
Administrative divisions	Al Buhayrat (Lakes), Al Jazirah (El Gezira), Al Wahdah (Unity), An Nil al Abyad (Whit (Northern), Bahr al Jabal (Bahr al Jabal), G Ghazal (Western Bahr al Ghazal), Ghab E Janub Kurdufan (Southern Kordofan), Ju Bahr al Ghazal (Northern Bahr al Ghazal),	li an Nil (Upper Nile), Al Bahr al Ahmar (Red Sea), Al Khartum (Khartoum), Al Qadarif (Gedaref), e Nile), An Nil al Azraq (Blue Nile), Ash Shamaliyah iharb al Istiwaïyah (Western Equatoria), Gharb Bahral Darfur (Western Darfur), Janub Darfur (Southern Darfur), ngali (Jonglei), Kassala (Kassala), Nahr an Nil (Nile), Shamal Shamal Darfur (Northern Darfur), Shamal Kurdufan (Eastern Equatoria), Sinnar (Sinnar), and Warab (Warab).
Key ministries	Ministry of Finance and National Econo	my
and agencies involved in	Ministry of Foreign Trade	
economic	Ministry of Investment	

Demographic indicators	
Total population, 2009	42,272,435
Female (%), 2009	49.6
Annual population growth rate (%), 2005-2010	2.22
Median age of total population (years), 2005	19.40
Human development index (rank 1-182), 2009	150
Total fertility rate (children per woman), 2005-2010	4.23
Life expectancy at birth (years), 2005-2010	58.56
Infant mortality rate (per 1,000 live births), 2005-2010	64.9
GDI rank, 2007	127

Ministry of Energy and Mining

Ministry of Industry



Percentage of Population by Rural/Urban Status, 2009

Data not available

ESCWA Country Profiles 2009

and social

development

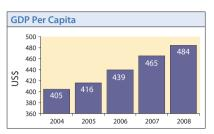
THE SUDAN


Economic indicators	
GDP (current US\$ million), 2008	61,505
GDP (constant US\$ million, base year 2000), 2008	10,280
Growth rate of real GDP, 2008	7.78
CPI (2000=100), 2008	190.6
Total exports (US\$ million), 2008	9,500.9
Total imports (US\$ million), 2008	16,416.7

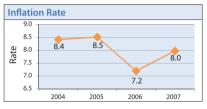
Employment	
Adult economic activity rate (%), total (2007)	51.5
Adult economic activity rate (%), male (2007)	71.6
Adult economic activity rate (%), female (2007)	31.3
Unemployed (%), total (2006)	17.3
Unemployed (%), male	
Unemployed (%), female	
Estimated earned income, female (PPP US\$), 2005	832
Estimated earned income, male (PPP US\$), 2007	3,317
Economic activity rate (female rate as % of male rate, aged 15 and older), 2007	44

Education and literacy	
Net enrolment ratio in secondary education	
Gross enrolment ratio in tertiary education	
Adult (15+) illiteracy rate (%), men (1995-2004)	28.9
Adult (15+) illiteracy rate (%), women (1995-2004)	48.2
Illiteracy rate (%, ages 15-24), men (1995-2004)	15.4
Illiteracy rate (%, ages 15-24), women (1995-2004)	28.6
Public expenditure on education (% of GDP)	
Public expenditure on education (% of total Government expenditure)	

Health	
Public expenditure on health (% of GDP), 2005	1.4
Private expenditure on health (% of GDP), 2005	2.4
Population undernourished (% of total population), 2003-2005	21
Health expenditure per capita (PPP US\$), 2005	54













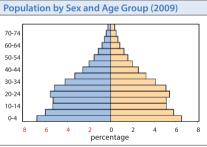


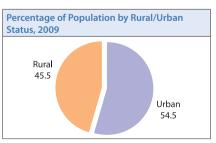
development

SYRIAN ARAB REPUBLIC

Government s	tructure and political situation	SYRIAN ARAB REPU
Type of State	Republic/unitary	
Independence	17 April 1946	
Constitution	13 March 1973	A Linkson
Head of State	Bashar al-Assad has been president since 10 July 2000. He was re-elected for a new seven-year term in a public referendum conducted on 17 May 2007.	AND PROPERTY AND
Branches	<i>Executive</i> -The executive branch consists of the cabinet and prime minister, appointed by the president.	Name of the second seco
	<i>Legislative</i> - The unicameral legislature, the People's Council (Majlis al-Shaab), is composed of 250 members elected for four-year terms.	to a difference of the second se
	Judiciary - The judiciary is composed of separate secular and religious courts. The secular courts, civil and criminal, are divided into a four-tiered hierarchy.	
Administrative divisions	14 provinces (muhafazat): Al Hasakah, A Ar Raqqah, As Suwayda', Dar'a, Dayr az Z and Tartus.	
Key ministries and agencies involved in economic and social	Ministry of Economy and Trade State Planning Commission Ministry of Social Affairs and Labour	
dovolonmont	Ministry of Finance	Population by S

Demographic indicators	
Total population, 2009	21,906,156
Female (%), 2009	49.5
Annual population growth rate (%), 2005-2010	2.52
Median age of total population (years), 2005	20.6
Human development index (rank 1-182), 2009	107
Total fertility rate (children per woman), 2005-2010	3.08
Life expectancy at birth (years), 2005-2010	74.14
Infant mortality rate (per 1,000 live births), 2005-2010	16
GDI rank, 2007	98





ature, ms. posed pourts. minal, rchy. kah, Al Ladhiqiyah, Al Qunaytirah, _µ raz Zawr, Dimashq, Halab, Hamah, Hims, Idlib, Rif Dimashq, ur

BLIC

SYRIAN ARAB REPUBLIC

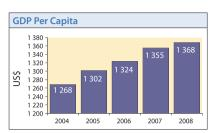
Economic indicators	
GDP (current US\$ million), 2008	49,277
GDP (constant US\$ million, base year 2000), 2008	29,043
Growth rate of real GDP, 2008	4.5
CPI (2000=100), 2008	161.4
Total exports (US\$ million), 2008	14,300
Total imports (US\$ million), 2008	18,320


Employment	
Adult economic activity rate (%), total (2007)	49.8
Adult economic activity rate (%), male (2007)	78.3
Adult economic activity rate (%), female (2007)	20.9
Unemployed (%), total (2006)	8.5
Unemployed (%), male (2004)	10.5
Unemployed (%), female (2004)	22
Estimated earned income, female (PPP US\$), 2005	1,907
Estimated earned income, male (PPP US\$), 2005	5,684
Economic activity rate (female rate as % of male rate, aged 15 and older), 2007	27

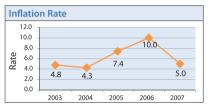
Education and literacy

Net enrolment ratio in secondary education (2008)	67.7
Gross enrolment ratio in tertiary education	
Adult (15+) illiteracy rate (%), men (2005-2007)	10.3
Adult (15+) illiteracy rate (%), women (2005-2007)	23.5
Illiteracy rate (%, ages 15-24), men (2005-2007)	4.6
Illiteracy rate (%, ages 15-24), women (2005-2007)	8
Public expenditure on education (% of GDP)	
Public expenditure on education (% of total Government expenditure)	

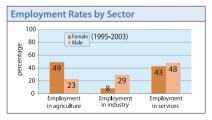
Health	
Public expenditure on health (% of GDP), 2005	2.1
Private expenditure on health (% of GDP), 2005	2
Population undernourished (% of total population), 2003-2005	< 5
Health expenditure per capita (PPP US\$), 2005	110











For more information on the Syrian Arab Republic, please go to: http://www.syriatourism.org/index.php?module=subjects&func=listpages&subid=119&newlang=ara.





Type of State	Federation of Emirates
Independence	2 December 1971
Constitution	Drafted in 2 December 1971, and made permanent on 2 December 1996
Head of State	Sheikh Khalifa bin Zayed al-Nahyan became head of State on 8 November 2004.
Branches	<i>Executive</i> - The executive branch is composed of the president, vice- president, and the Federal Supreme Council.
	Legislative - The unicameral legislative branch is composed of the Federal National Council (Majis al-Ittihad al-Watani). The Council has no legislative powers, and serves only in an advisory capacity.

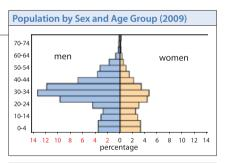


Judiciary - The United Arab Emirates has a federal judiciary encompassing all the emirates except Dubai and Ras al Khaimah. In civil matters, the lowest courts are the courts of first instance, located in each of the emirates. There are separate criminal and Shari'a courts.

Administrative
divisionsSeven emirates (imarat): Abu Dhabi (Abu Zaby), 'Ajman, Al Fujayrah, Sharjah (Ash Shariqah), Dubai
(Dubayy), Ra's al Khaymah, and Umm al Qaywayn.Key ministriesMinistry of Economy

and agencies involved in economic and social development

Demographic indicators	
Total population, 2009	4,598,602
Female (%), 2009	32.7
Annual population growth rate (%), 2005-2010	2.85
Median age of total population (years), 2005	29.4
Human development index (rank 1-182), 2009	35
Total fertility rate (children per woman), 2005-2010	2.31
Life expectancy at birth (years), 2005-2010	78.67
Infant mortality rate (per 1000 live births), 2005-2010	8.2
GDI rank, 2007	38







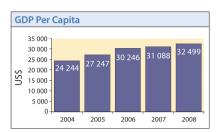
UNITED ARAB EMIRATES

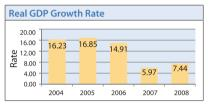
Economic indicators	
GDP (current US\$ million), 2008	254,394
GDP (constant US\$ million, base year 2000), 2008	145,754
Growth rate of real GDP, 2008	7.44
CPI (2000=100), 2008	166
Total exports (US\$ million), 2008	239,213
Total imports (US\$ million), 2008	200,327

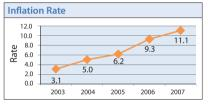
Employment	
Adult economic activity rate (%), total (2007)	77.7
Adult economic activity rate (%), male (2007)	92.5
Adult economic activity rate (%), female (2007)	40
Unemployed (%), total (2005)	3.1
Unemployed (%), male (2005)	2.5
Unemployed (%), female (2005)	7.1
Estimated earned income, female (PPP US\$), 2005	8,329
Estimated earned income, male (PPP US\$), 2005	33,555
Economic activity rate (female rate as % of male rate, aged 15 and older), 2007	43

Education and literacy	
Net enrolment ratio in secondary education (2007)	83.8
Gross enrolment ratio in tertiary education (2003)	23.2
Adult (15+) illiteracy rate (%), men (2005-2007)	10.5
Adult (15+) illiteracy rate (%), women (2005-2007)	8.5
Illiteracy rate (%, ages 15-24), men (2005-2007)	6.4
Illiteracy rate (%, ages 15-24), women (2005-2007)	3
Public expenditure on education (% of GDP), 2005	1.4
Public expenditure on education (% of total Government expenditure), 2005	28.3

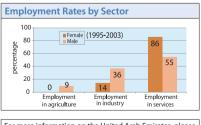
Health	
Public expenditure on health (% of GDP), 2005	1.9
Private expenditure on health (% of GDP), 2005	0.7
Population undernourished (% of total population), 2003-2005	< 5
Health expenditure per capita (PPP US\$), 2005	625











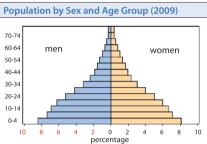
For more information on the United Arab Emirates, please go to: <u>http://www.gia.gov.ae/giawebsite/arabic/index.asp</u>.

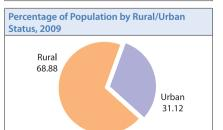




Government	structure and political situation	YEMEN SAUDI ARABIA
Type of State	Republic/unitary	
Independence	The Republic of Yemen was established on 22 May 1990.	
Constitution	Adopted on 16 May 1991, and amended in 1994 and 2001	
Head of State	Ali Abdallah Saleh, since 22 May 1990	when you way put a start that any the
Branches	<i>Executive</i> - The prime minister, who is the head of the Government, is appointed by the president. The prime minister, in consultation with the president, selects the Council of Ministers.	
	Legislative - The bicameral parliament is composed of an 111-member upper house, the Consultative Council, which serves in an advisory capacity and is appointed by the president, and a lower house with legislative powers, the House of Representatives, which is composed of 301 elected members who serve six-year terms.	
	Judiciary - The judicial system is compose hear civil, criminal, commercial, and fam	ed of courts of first instance (Mahkama Ibtida'iyya), which ily matters.
Administrative divisions	2 0 governorates (muhafazat): Abyan, 'Adan, Al Bayda', Al Hudaydah, Al Jawf, Al Mahrah, Al Mahwit, 'Ataq, Dhamar, Hadhramawt, Hajjah, Ibb, Lahij, Ma'rib, Sa'dah, Sana'a, Ta'izz, Al Daleh, Shabwah, and the capital city of Sana'a.	
Key ministries	Ministry of Planning and International C	ooperation
and agencies involved in economic	Ministry of Social Affairs	
	Ministry of Finance	Population by Sex and Age Group (2009)
and social development		70-74

Demographic indicators	
Total population, 2009	23,580,222
Female (%), 2009	49.4
Annual population growth rate (%), 2005-2010	2.97
Median age of total population (years), 2005	16.7
Human development index (rank 1-182), 2009	140
Total fertility rate (children per woman), 2005-2010	5.5
Life expectancy at birth (years), 2005-2010	62.7
Infant mortality rate (per 1000 live births), 2005-2010	58.6
GDI rank, 2007	122





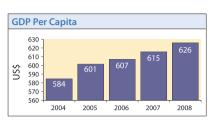
YEMEN

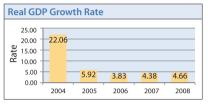
Economic indicators	
GDP (current US\$ million), 2008	28,748
GDP (constant US\$ million, base year 2000), 2008	14,344
Growth rate of real GDP, 2008	4.66
CPI (2000=100), 2008	249.1
Total exports (US\$ million), 2008	7,631
Total imports (US\$ million), 2008	10,316

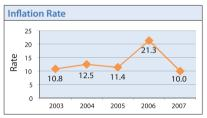
Employment	
Adult economic activity rate (%), total (2007)	43.9
Adult economic activity rate (%), male (2007)	66.1
Adult economic activity rate (%), female (2007)	21.6
Unemployed (%), total (2006)	16.1
Unemployed (%), male (2006)	11.9
Unemployed (%), female (2006)	26
Estimated earned income, female (PPP US\$), 2005	424
Estimated earned income, male (PPP US\$), 2005	1,422
Economic activity rate (female rate as % of male rate, aged 15 and older), 2007	33

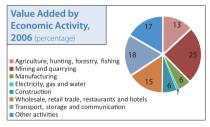
Education and literacy	
Net enrolment ratio in secondary education (2005)	37.4
Gross enrolment ratio in tertiary education (2006)	9.4
Adult (15+) illiteracy rate (%), men (2005-2007)	23
Adult (15+) illiteracy rate (%), women (2005-2007)	59.5
Illiteracy rate (%, ages 15-24), men (2005-2007)	6.6
Illiteracy rate (%, ages 15-24), women (2005-2007)	33.2
Public expenditure on education (% of GDP), 2001	9.6
Public expenditure on education (% of total Government expenditure), 2000	32.8

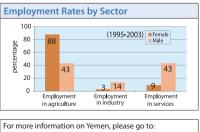
Health	
Public expenditure on health (% of GDP), 2004	2.1
Private expenditure on health (% of GDP), 2004	3
Population undernourished (% of total population), 2003-2005	32
Health expenditure per capita (PPP US\$), 2005	88











www.yementourism.com/arabic/yemen/detail.php?ID=1156







United Nations House, Riad El Solh Square P.O. Box: 11-8575, Beirut, LEBANON Tel.: +961 1 981301; Fax: +961 1 981510 www.escwa.un.org

Copyright C ESCWA 2010

Printed at ESCWA, Beirut

E/ESCWA/SD/2010/Technical Paper.2 United Nations Publication

10-0023 - May 2010 - 1000