LIFE CYCLE Inputs Inputs Inputs **Inputs Outputs Outputs** Birth Childhood **Adolescence** Adulthood **Old Age** Conception

Challenges for Development in Current Conflict Settings

The Impact of Conflict on Child Marriage and Adolescent Fertility







VISION

ESCWA, an innovative catalyst for a stable, just and flourishing Arab region

MISSION

Committed to the 2030 Agenda, ESCWA's passionate team produces innovative knowledge, fosters regional consensus and delivers transformational policy advice. Together, we work for a sustainable future for all.

Challenges for Development in Current Conflict Settings

The Impact of Conflict on Child Marriage and Adolescent Fertility



© 2020 United Nations
All rights reserved worldwide

Photocopies and reproductions of excerpts are allowed with proper credits.

All queries on rights and licenses, including subsidiary rights, should be addressed to the United Nations Economic and Social Commission for Western Asia (ESCWA), e-mail: publications-escwa@un.org.

The findings, interpretations and conclusions expressed in this publication are those of the authors and do not necessarily reflect the views of the United Nations or its officials or Member States.

The designations employed and the presentation of material in this publication do not imply the expression of any opinion whatsoever on the part of the United Nations concerning the legal status of any country, territory, city or area or of its authorities, or concerning the delimitation of its frontiers or boundaries.

Links contained in this publication are provided for the convenience of the reader and are correct at the time of issue. The United Nations takes no responsibility for the continued accuracy of that information or for the content of any external website.

References have, wherever possible, been verified.

Mention of commercial names and products does not imply the endorsement of the United Nations.

References to dollars (\$) are to United States dollars, unless otherwise stated.

Symbols of United Nations documents are composed of capital letters combined with figures. Mention of such a symbol indicates a reference to a United Nations document.

United Nations publication issued by ESCWA, United Nations House, Riad El Solh Square, P.O. Box: 11-8575, Beirut, Lebanon.

Website: www.unescwa.org.

Photo credit: © iStock.com

Acknowledgements

The present report was written by Valentina Calderón-Mejía, Stephanie Chaban, Belkacem Ayachi and Joaquin Salido-Marcos. We are grateful for contributions and comments from Valeria Cetorelli, Hrayr Wannis, Lubna Ismail, and Maya Ramadan at different stages of the research. The study also benefited from inputs from the London School of Economics – International Development and Humanitarian Emergencies MSc – Student Consultancy Project. The study was carried out under the direction of Youssef Chaitani (Chief, Conflict,

Occupation and Development Section, ESCWA) and Tarik Alami (Director, Emerging and Conflict-Related Issues Division, ESCWA) who provided critical feedback at various stages of the research. The study was done in partnership with the United Nations Children's Fund Middle East and North Africa Regional Office (UNICEF MENARO), the United Nations Population Fund (UNFPA) as well as internal partners in the ESCWA Center for Women (ECW), the Statistics Division (SD), and the Social Development Division (SDD).

Executive Summary

Conflict has a gendered impact, oftentimes reversing hard won gains and advances to ensure the safety, health and empowerment of women and girls. Over recent decades, the Arab region has seen positive progress for women on many fronts. However, several alarming trends have emerged since the conflicts stemming from the 2010-2011 uprisings. For example, while child marriage had been on the decline in the Arab region, the emergence of national and localized conflicts has resulted in its more frequent use as a negative coping mechanism. In an environment where girls and young women are perceived to be susceptible to sexual assault and rape, child marriage is seen as "protective", despite it being a form of gender-based violence.

Gender inequality, poverty, exclusion, marginalization and insecurity, particularly among conflict-affected and displaced communities, are some of the factors that contribute to the practice of child marriage. Commonly hand and in hand with the increasing rates of child marriage is an increase in fertility rates, which may compromise the short- and long-term health of mother and child, as well as the life choices (including education and employment opportunities) of the girl and her family.

It is universally agreed that child marriage is a core development and human rights issue, as it hinders the achievement of Agenda 2030 for Sustainable Development and the Sustainable Development Goals and contravenes several

human rights frameworks such as the Convention on the Elimination of All Forms of Discrimination against Women (1979) and the Convention on the Rights of the Child (1989). Furthermore, child marriage and increased adolescent fertility are likely to have long-term impacts not just on the girl and her immediate family, but also society as a whole, given that her ability to contribute to a robust, thriving and stable society and region will be severely hindered.

This report considers the growing adversities faced by women and girls in conflict-afflicted countries across the Arab region, noting that younger girls are increasingly disadvantaged due to exposure to violence in their communities and heightened perceptions of insecurity;² this includes child marriage.

Moreover, child marriage has been linked to the transmission of intergenerational disadvantage.

This report studies the effects of conflict exposure on child marriage and adolescent fertility using exposure data from the Uppsala Conflict Data Program and the Peace Research Institute Oslo (PRIO), the Uppsala Conflict Data Program (UCDP) Georeferenced Event Dataset (GED Data), and retrospective nuptiality, the frequency of marriage in a population, and birth history data from household surveys in Iraq, Libya and Yemen collected between 2003 and 2018, to calculate rates of child marriage and fertility rates. The report reveals that exposure to conflict affects subnational patterns in child marriage and fertility in detrimental ways. In Iraq, exposure to conflict appears to be positively correlated with both child

marriage and an increase in adolescent fertility. While in Libya, significant legislation against child marriage appears to have changed the culture and attitudes towards early marriage since the mid-1980s, and thus appears to be protecting girls for the time being against this practice even under a state of institutional collapse, though caution is necessary. In Yemen, where the practice of child marriage is common, exposure to increased levels of violence appear to be breaking the secular trend of decline in child marriage.

This report adds another dimension to the understanding of the link between violent conflict, marriage patterns and fertility behaviours for young women, and the role of public policies to mitigate such practices in conflict-afflicted countries. Moreover, the results add to the understanding of how demographic changes can generate social exclusionary dynamics, leading to self-perpetuating poverty traps and the long-term disempowerment of women and girls.

Contents

		Page
Ex Ab De	knowledgements ecutive Summary breviations and Acronyms finitions roduction: The Impact of Conflict on Child Marriage and Adolescent Fertility	iii v ix xi 1
1.	Conceptual Framework: Understanding the Effects of Conflict on Child Marriage and Adolescent Fertility	3
2.	Empirical Evidence on Child Marriage and Fertility in Armed Conflict Settings A. The divergent effects of conflict on child marriage B. The divergent effects of conflict on adolescent fertility	9 11 13
3.	Cultural and Legal Framework: Understanding Child Marriage and Family Formation in the Arab Region	17
4.	Legal Framework on Child Marriage	21
5.	Exposure to Violent Conflict in Iraq, Libya and Yemen A. Geographical differences in conflict intensities B. The conflicts of Iraq, Libya, and Yemen	35 37 39
6.	Measuring the Effects of Exposure to Violence on Child Marriage and Adolescent Fertility A. Rates of child marriage and fertility rates B. Child marriage in Iraq C. Child marriage in Libya D. Child marriage in Yemen	45 47 48 53 55
7.	Total Fertility Trends and Age-specific Fertility Trends A. Total fertility trends and age-specific fertility trends in Iraq, 1996-2017 B. Total fertility trends and age specific fertility trends in Libya, 1996-2013 C. Total fertility trends and age specific fertility trends in Yemen, 2004-2013	59 62 66 69
8.	Concluding Remarks and Discussion	71
Bil	pendix. Data and Methodology oliography dnotes	75 87 93

List of Tables	
Table 1. International and regional human rights instruments concerning early marriage	24
Table 2. Iraq, Libya and Yemen: ratification status of selected international and regional	
human rights instruments	28
Table 3. Legal minimum age of marriage outlined in national legislation	31
List of Figures	
Figure 1. Skill formation over different stages of life	7
Figure 2. Violence shift in Iraq 2003-2018 by district	39
Figure 3. Violence intensity in Iraq 2003-2018	41
Figure 4. Violence shift in Libya 2011-2018 by governorate	41
Figure 5. Violence intensity in Libya 2011-2018	42
Figure 6. Violence shift in Yemen 2011-2014 by governorate	43
Figure 7. Violence intensity in Yemen 2011-2018	43
Figure 8. Child marriage trend in Iraq 1990-2018	49
Figure 9. Child marriage trend by cluster in Iraq 1990-2018	50
Figure 10. Age at first marriage trend in Iraq 1990-2018	51
Figure 11. Average age of marriage by violence cluster in Iraq 1990-2018	52
Figure 12. Child marriage trend in Libya 1990-2013	53
Figure 13. Child marriage trend by cluster in Libya 1990-2013	54
Figure 14. Age at first marriage trend in Libya 1990-2013	54
Figure 15. Age at first marriage trend by cluster in Libya 1990-2013	55
Figure 16. Child marriage trend in Yemen 1990-2012	56
Figure 17. Child marriage trend by cluster in Yemen 1990-2012	57
Figure 18. Age at first marriage trend in Yemen 1990-2012	57
Figure 19. Age at first marriage trend by cluster in Yemen 1990-2012	58
Figure 20. Total fertility rate	61
Figure 21. Age-specific fertility rate 1997-2017	62
Figure 22. Age-specific fertility rate, indexed 1997-2017	63
Figure 23. Total fertility rate by violence cluster	63
Figure 24. Total fertility trend, Libya 1996-2013	67
Figure 25. Age-specific fertility rate, Libya 1996-2013	68
Figure 26. Age-specific fertility rate, indexed, Libya 1996-2013	68
Figure 27. Total fertility trend, Yemen 2004-2013	69
Figure 28. Age-specific fertility rate, Yemen 2004-2013	70
Figure 29. Age-specific fertility rate, indexed, Yemen 2004-2013	70
List of Poyos	
List of Boxes	
Box 1. Conflict, nationality laws and child statelessness	32
Box 2. Conflict and the rule of fear – sexual violence as a weapon of war	38
Box 3. Formerly enslaved Yezidi women and children born of rape	40

Abbreviations and Acronyms

ACRWC African Charter on the Rights and the Welfare of the Child ASFR Age-specific fertility rate			
ASFR Age-specific fertility rate			
CEDAW Convention on the Elimination of All Forms of Discrimination Against Wom	en		
CEDAW Committee Committee on the Elimination of Discrimination Against Women	Committee on the Elimination of Discrimination Against Women		
CRC Convention on the Rights of the Child	Convention on the Rights of the Child		
DHS Demographic and Health Survey	Demographic and Health Survey		
ESCWA Economic and Social Commission for Western Asia	Economic and Social Commission for Western Asia		
GED Georeferenced event dataset	Georeferenced event dataset		
ICCPR International Covenant on Civil and Political Rights			
ICESCR International Covenant on Economic, Social and Cultural Rights	International Covenant on Economic, Social and Cultural Rights		
IHSES Iraq Household Socioeconomic Survey	Iraq Household Socioeconomic Survey		
ISIL/ISIS Islamic State of Iraq and the Levant/Islamic State of Iraq and Syria	Islamic State of Iraq and the Levant/Islamic State of Iraq and Syria		
LSMS Living Standards Measurement Study	Living Standards Measurement Study		
MDG Millennium Development Goal	Millennium Development Goal		
MICS Multiple Indicator Cluster Survey	Multiple Indicator Cluster Survey		
NGO Non-governmental organization			
PAPFAM Pan-Arab Project for Family Health	Pan-Arab Project for Family Health		
PRIO Peace Research Institute of Oslo	Peace Research Institute of Oslo		
SDG Sustainable Development Goal	Sustainable Development Goal		
TFR Total fertility rate			

UCDP	Uppsala Conflict Data Program
UNDP	United Nations Development Programme
UNFPA	United Nations Population Fund
UNICEF	United Nations Children's Fund
USAID	United States Agency for International Development

Definitions

Age-specific fertility rate: Age-specific fertility rate is defined as the annual number of births to women of a specified age or age group per 1,000 women in that age group. The computation is based on Age-Period Rates, for all women age 15-49 years in seven five-year age groups (15-19, 20-24, 25-29, 30-34, 35-39, 40-44 and 45-49 years). The rate is calculated for each group using information from the three years preceding the survey. The numeration is the number of births that occurred in a period (typically the 1-36 months before the survey) to women in the age group at the time of the birth, divided by the number of women in the age group.

Birth rate (or crude birth rate): The number of live births per 1,000 population in a given year.

Child marriage: The marriage or union between two people in which one or both parties are younger than 18 years of age. Throughout this report we define child marriage as the number of girls under age 18 who have already married plus the number of adult women who were married before age 18. The definition differs from the Sustainable Development Goals (SDG) indicator 5.3.1 which measures child marriage as the proportion of women aged 20-24 years who were married or in a union before age 15 and before age 18.

Death rate (or crude death rate): The number of deaths per 1,000 population in a given year.

Demography: The scientific study of human populations, including their sizes, compositions, distributions, densities, growth and other characteristics, as well as the causes and consequences of changes in these factors.

Demographic transition: The historical shift of birth and death rates from high to low levels in a population. The mortality decline usually precedes the fertility decline, resulting in rapid population growth during the transition period.

Early marriage: Early marriage encompasses child marriage but also includes situations that do not qualify as child marriage, such as marriages in which one or both spouses may lack capacity to give full and informed consent or may lack capacity to consent to sex within a marriage.

Family planning: The conscious effort of couples to regulate the number and spacing of births through artificial and natural methods of contraception. Family planning connotes conception control to avoid pregnancy and abortion, but it also includes efforts of couples to induce pregnancy.

Marital fertility rate: The number of live births to married women per 1,000 married women ages 15-49 in a given year.

Marriage rate (or crude marriage rate): The number of marriages per 1,000 population in a given year.

Nuptiality: The frequency, characteristics and dissolution of marriages in a population.

Structural break: A structural break occurs when a time series abruptly changes at a point in time. This change could involve a change in mean or a change in the other parameters of the process that produce the series. Being able to detect when the structure of the time series

changes can give us insights into the problem we are studying.

Secular trend: A phenomenon that is not cyclical or seasonal and exists over a relatively long period of time.

Secular decline: An observed decline in a variable over that exists over a relatively long period of time and is not cyclical or seasonal.

Total fertility rate: The average number of children that would be born alive to a woman (or group of women) during her lifetime if she were to pass through her childbearing years conforming to the age-specific fertility rates of a given year.

Introduction: The Impact of Conflict on Child Marriage and Adolescent Fertility

This report considers the growing adversities faced by women and girls in conflict-afflicted countries across the Arab region, noting that younger girls are increasingly disadvantaged due to exposure to violence in their communities and heightened perceptions of insecurity.

These environments present unique challenges for women and girls, predominantly the most marginalized, as exposure to violence weakens their situation both inside and outside the home. Young women living in conflict-affected countries face risks that are likely to have negative effects on their sexual health and wellbeing.³

Not only are women and girls at high risk of being directly targeted by violence; in some instances, the mere perception of insecurity can translate into a deterioration of women's liberties and mobility, as the general state of chaos and lawlessness intensifies the risk of sexual violence. This includes the adoption of child marriage as a coping mechanism. Child marriage refers to any formal marriage or informal union between a child, defined as under the age of 18, and an adult or another child.⁴

Child marriage serves as a negative coping mechanism, meant to "protect" women and girls from sexual violence. Perceptions of insecurity may compel guardians to marry off women and girls earlier than they might have in the absence of violence; this, in turn, may result in early childbearing. Moreover, increased levels of poverty in conflict settings may also encourage families to marry off girls early.

Likewise, conflict leads to a steady erosion of socioeconomic rights, where women and girls are particularly hard hit. Conflict impacts individuals in specifically gendered way. These situations are disproportionally difficult for women, not only because they may be deliberately targeted by violence, but because violence also diminishes women's rights, agency and decision-making power, not because women are inherently vulnerable but because the context creates vulnerability. Violence exacerbates pre-existing gender inequalities, and adaptive responses to conflict may re-entrench harmful gender norms, leaving women and girls at a great risk of marginalization.6

Child marriage is a core development and human rights issue, as it hinders the achievement of 2030 Agenda for Sustainable Development and its Sustainable Development Goals (SDGs). These include target 5.3, which seeks to "eliminate all harmful practices, such as child, early and forced marriage and female genital mutilation" (under Goal 5 to "achieve gender equality and empower all women and girls"). Target 5.3 is critical to the sustainable

development agenda, as child marriage is rooted in gender inequality. Moreover, child marriage has been linked to the transmission of intergenerational disadvantage. Gender inequality, poverty, exclusion, marginalization and insecurity are both cause and consequence of child marriage.

This report examines how the recent conflicts in Iraq, Libya and Yemen have altered the marriage and fertility trends of young women in these countries. Despite the increasing attention to the practice of child marriage, it is still very widespread in Arab countries.

This report adds another dimension to the understanding of the link between violent conflict and marriage and fertility behaviours of young women, and the role of public policies to mitigate such practices in conflict settings.

The analysis is based on novel national individual and household microdata covering both the pre- and post-conflict periods, exploring a more refined geographical and timely sequence of violent events on individual outcomes, where timing and intensity of exposure to conflict are considered critical to the analysis.

The report is divided into five sections. The first section provides a conceptual framework to understand the effects of conflict on child marriage and adolescent fertility. The second section discusses the cultural and legal framework for marriage and family formation in Iraq, Libya and Yemen. The third section describes the evolution of conflict in these three countries. Section four presents the results, and section five provides a conclusion. The "Concluding remarks and discussion" section sums up the key findings from the report.

1. Conceptual Framework

Understanding the Effects of Conflict on Child Marriage and Adolescent Fertility





1. Conceptual Framework: Understanding the Effects of Conflict on Child Marriage and Adolescent Fertility

Understanding how conflict affects girls' health, education and productivity over the life cycle

Most of the human and economic costs of conflict do not result directly from deaths and injuries in battle, but indirectly from the loss of livelihoods caused by the dislocation of the economy and society. Conflict weakens all aspects of human development, however, often the most marginalized groups, including women, are the most ill-protected.

Aside from the material destruction, the most pervasive effect of exposure to violence is the erosion of human development. Events and circumstances that are commonly experienced in conflict settings can have lasting effects on an individual's trajectory. The adverse effects of conflict on human development often linger even after the violence has subsided.

The destruction of human capital and health is usually borne directly by individuals and their families, mainly the most vulnerable.

This section sets the stage by introducing a conceptual framework that allows us to understand how exposure to violence affects girls' health, education and productivity over the life cycle, exacerbates gender inequalities and perpetuates deprivation.

This report uses the life cycle skill formation model developed by Cuhna and Heckman (2007) as a conceptual framework to understand how conflicts might affect human development.

It is well established that early childhood is a critical period for skill development, and even prenatal events have lifelong consequences on the skill formation process.8 Extensive literature has documented the impact of exposure to conflict on investments in children.9 Exposure to violence in early life has been directly associated with poor educational and health outcomes. 10 Moreover, exposure to violence in critical and sensitive periods for skill development can lead to health and cognitive declines. 11

These studies suggest that exposure to violence represents a relevant marker of risk and inequality. These inequalities often translate into different health and human capital outcomes over the lifecycle, that can be carried from one generation to the next.

This report studies two aspects of human development affected by conflict, namely: child marriage and adolescent fertility. These two aspects are important determinants of human development with potential repercussions for future generations.

When a young girl marries, she rarely has decision-making power within the household, and she will possibly have no say on or power to make any consequential decisions.¹³

Conflict often disproportionally affects young, impoverished and poorly educated girls. Child marriage and pregnancy appear to be particularly detrimental to their human development prospects. Child marriage affects every aspect of a girl's life. Girls who marry early often have little or no access to education and economic opportunities, and they and their families are more likely to live in poverty. ¹⁴ Child marriage and pregnancy increase the risk of experiencing dangerous, life-threatening complications in pregnancy, contracting diseases and suffering domestic and sexual violence.

Life cycle circumstances and the skill formation process

Conflict is a particularly intense type of shock that unambiguously affects all aspects of human development, as it poses a serious threat to health and human capital accumulation over the lifecycle. Conflict leads to infrastructure destruction, food insecurity, deterioration of family resources and reduction of family investments in children; all of which have devastating long-term consequences on human development.

Since the foundations of later-life success are for the most part built in the early years, children and youth exposed to conflict will most likely carry these adversities throughout their lives. The skill formation model developed by Cunha and Heckman (2007) sets the stage to understand how conflicts could impact human development.

Skill formation is a multistage process in which each stage corresponds to a period in a person's life cycle, from conception to death.

Skills are multiple in nature and encompass cognition and personality, as well as health. 15 Skills are capacities to act; they shape expectations, constraints, and information.¹⁶ The acquisition of more skills enlarges a person's potential. At each stage of life, inputs or endowments, combined with investments, produce a set of outputs at each stage of life. In turn, the output is the level of skill achieved during that stage. The important feature of the skill formation model is that the skills produced at one stage become the inputs for the subsequent stages of life. This is what is referred to as "self-productivity". Consequently, skills acquired in one period will determine the skills acquired in future periods.

Figure 1 shows a representation of the skillformation technology over different stages of life.

Skill formation is a life cycle process. It starts in the womb and continues throughout life. Central to our analysis is the concept that all stages of life matter and have effects on the subsequent stages of life.

Families play the central role in this process, and thus any shock affecting their decision-making process will have serious consequences on the human development prospects of all family members. However, these effects may not be homogeneous across all family members.

The loss of livelihoods caused by the dislocation of the economy and society have a direct impact on the decision-making processes of families, and in turn make the transmission of disadvantage from one generation to the next more probable. Conflict is rarely gender neutral and frequently exacerbates gender inequalities that can be particularly detrimental to women and girls.¹⁷

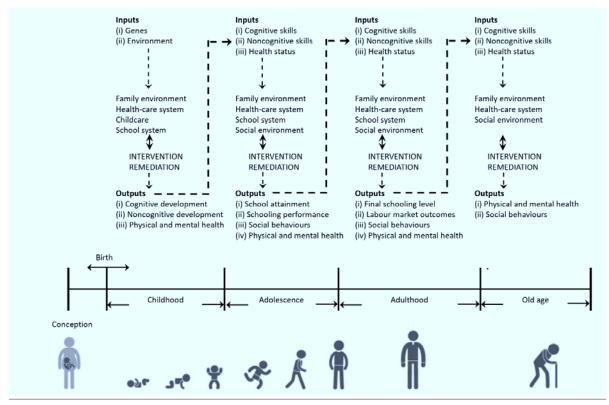


Figure 1. Skill formation over different stages of life

Source: ESCWA (2017), based on Urzúa (2016).

Deteriorating conditions related to conflict often diminish the ability of women and girls to make adequate investments in their own human capital and health and that of their children and, through this mechanism, increase the prospect of their children living in poverty, and the likelihood of inequality being transferred to the next generation.¹⁸

Child marriage also has implications for the well-being of families, and for society as a whole. Where girls are uneducated and ill-prepared for their roles as mothers and contributors to society, the costs are borne at

every level, from the individual household to the nation as a whole. 19

Moreover, child marriage and pregnancy seriously compromise intergenerational mobility by curtailing schooling opportunities for young mothers as well as those of their children.²⁰

Girls who marry early have limited opportunities for education and employment, are at increased risk of domestic violence and have little agency and decision-making power within the household. Moreover, adolescent pregnancy and childbirth can have negative consequences

for girls' physical and mental health and social well-being, their educational attainment and their income-earning potential.²¹

Child marriage is generally associated with early childbearing and high fertility, both of which pose health risks for women and their children. Married adolescents are less likely to know about contraceptive methods and sexually

transmitted diseases and are also at greater risk of dying from causes related to pregnancy and childbirth.²²

The next section presents a systematic review of the literature of the impact of armed conflict on child marriage and adolescent fertility to better understand the mechanisms at play and how these affects human development.

2. Empirical Evidence

on Child Marriage and Fertility in Armed Conflict Settings





2. Empirical Evidence on Child Marriage and Fertility in Armed Conflict Settings

Violent conflict has the potential to affect child marriage and adolescent fertility via several mechanisms. The empirical literature suggests four causal pathways to explain the observed variations in child marriage and adolescent fertility in conflict settings.

Exposure to violence induces changes in the local economic and social conditions, as well as individual behaviour.²³ In response to exposure to conflict, families may change their preferences regarding the timing of marriage and childbearing.

The framework to understand the causal pathways in which conflict affects nuptiality and fertility decisions was initially developed by Staveteig (2011) and further analysed by Neal, Stone and Ingham (2016). They describe four causal pathways that can be grouped as: (a) material and economic factors; (b) involuntary factors; (c) sex and gender role factors; and (d) psychosocial factors.²⁴ Material and economic factors refer to the lack of basic resources and poverty constraints. Involuntary factors refer to the effects of displacement and mortality on local sex ratios. Sex and gender role factors refer to traditional practices and customs such as pro-natalist policies. Finally, psychological factors refer to attitudes towards sex and discrimination. In many conflict settings several causal pathways may be at play.

The mechanisms at play are likely conflictspecific, yet, the empirical evidence suggests that trends in fertility are predominantly driven by marriage patterns.²⁵

A. The divergent effects of conflict on child marriage

1. Mechanisms that may increase the likelihood of child marriage in conflict settings

Several mechanisms can play a role in an observed increase in child marriage in conflict settings:

(a) Material and economic factors:

- The loss of livelihoods increases the likelihood of transactional marriages:
- Limited access to education reduces the opportunity costs of marriage, mostly for girls;
- Schooling interruptions induce additional dropouts who ultimately marry at a younger age.²⁶

(b) Involuntary factors:

 Girls may enter marriages earlier due to sex ratio imbalances, as a disproportionate share of young males may be killed or conscripted during violent conflicts; Ethnic pronatalism encouraged within group family formation.²⁷

(c) Sex and gender role factors:

 Reversion to traditional gender roles during wartime, as parents resort to child marriage to protect girls against the threats of sexual violence, and institutional degradation that allows judicial or parental discretion regarding marital laws.

(d) Psychological factors:

 Parents play a big role in organizing and facilitating child marriage out of protection or honour concerns.

Several recent studies found that exposure to conflict increases the likelihood of child marriage. For example, Randall (2005), Clifford et al (2010), Shemyakina (2009) and Cetorelli (2014) suggest that the sex and gender role factors played the main part in the observed increase in nuptiality among adolescents, as parents fear that a young woman's honour could be tainted in times of conflict. Valente (2011a) suggests that material and economic factors were the determinant factors as child marriage is deemed as transactional by parents. Finally, Staveteig (2011) suggests involuntary factors were the main pathway leading young women to enter the marriage earlier than normal in response to the reduced availability of male partners.²⁸

2. Mechanisms that may reduce the likelihood of child marriage in conflict settings

There are also mechanisms that may reduce the likelihood of child marriage in conflict settings:

(a) Material and economic factors:

- Lack of income and unemployment induces couples to postpone marriage;
- High level of male unemployment reduces pool of viable male partners;
- Poverty reduces the ability to afford a dowry.

(b) Involuntary factors:

- Couples postpone marriage due to displacement or disruption;
- Demographic transition²⁹ that began before war restarts.

(c) Sex and gender role factors:

 Decreased male-female sex ratio reduces the number of potential husbands, as conflict implies separation of sexes because males are conscripted or have disproportionally larger mortality rates as they are involved in the active fighting.

(d) Psychological factors:

- Couples postpone marriage due to uncertainty about future;
- Weakening of social bonds makes it more difficult to meet prospective partners;
- Girls who have been sexually assaulted during the conflict face discrimination in their communities and are less likely to marry.

In other conflict contexts, several recent microlevel studies found that exposure to conflict reduces the likelihood of child marriage. For example, Saxena and other (2004) and Khawaja and others (2009) suggest that material and economic factors are likely to reduce nuptiality among adolescents. These authors cite unemployment and the high costs of marriage, respectively, as the factors behind the reduction in adolescent nuptiality. Blanc (2004) and Woldemicael (2008, 2010) and Kraehnert, Brück, Di Maio and Nisticò (2019) cite the reduced availability of men of marriage of age due to participation in conflict. De Walque (2006) and Heuveline and Poch (2007) suggest marriage declined from its pre-war level due to excess mortality among young men.

B. The divergent effects of conflict on adolescent fertility

The direction and magnitude of the effect of violence on fertility depends on both the intensity and the duration of a conflict.³⁰

Long-lasting conflicts have differential consequences compared with short ones. Shortterm conflicts are more likely to affect fertility through micro-level mechanisms, as they can cause momentary disruptions in individuals' lives. Micro-level mechanisms include the postponement of births and temporal reduction in fecundity due to deprivation. Conversely, long-lasting conflicts are more likely to affect both micro- and macro-level conditions such as overall economic productivity, employment opportunities, poverty levels and infrastructure. While short-term conflicts tend to be negatively associated with changes in fertility, protracted conflicts can lead to ambiguous effects as both micro-level as well as macro-level conditions are affected.

Most studies have found a decline in fertility during conflict, followed by an increase in the early post-war period, as well as a gradual decline in fertility in the longer term for most conflicts.³¹ Yet, the evidence is mixed.³² Fertility can increase, decrease or remain the same as a result of exposure to conflict. However, fertility trends are usually strongly correlated to the shifting trends in marriage observed among young women during time of conflict.³³

1. Mechanisms that may increase adolescent fertility in conflict settings

Several mechanisms may increase adolescent fertility in conflict settings:

(a) Material and economic factors:

- By reducing the supply and demand for education, conflict reduces a girl's lifetime earning potential, in turn reducing the opportunity cost of having children;³⁴
- Poverty conditions may revert the quantity-quality trade-off for the demand for children;
- Parents may want to have more children to replace those lost during conflict, also known as "old-age security theory of reproductive behaviour".³⁵

(b) Involuntary factors:

- Conflict and violence reduce the supply and demand for health services, decreasing the knowledge of and access to contraceptives;³⁶
- Curfews and closures lead to increased opportunity for sexual activity;
- Ethnic groups that feel threatened develop pronatalist norms and encourage fertility.³⁷

(c) Sex and gender role factors:

 Lower levels of education reduce a woman's relative bargaining position within the household,³⁸ and thus their agency over the decision to have children.

(d) Psychological factors:

 Young girls are at higher risk of sexual violence, increasing the likelihood of having children as a result of rape or early marriage.

Several studies report an increase in birth rates of adolescents during a period of conflict, including Clifford (2009) in Tajikistan, and Fargues (2000) as well as Khawaja (2000) and Khawaja and Randall (2006) for the West Bank and Gaza. These studies concluded that the observed increase in fertility resulted largely from a surge in marriage.

Staveteig (2011) in Bosnia and Rwanda, and Torres and Urdinola (2018) in Colombia reported that conflict exposure increased the likelihood of having a first birth before the age of 20. Staveteig (2011) concludes that the observed increase in fertility of young women appears to be consistent with the "Old Age Security Theory" in both countries, whereas Torres and Urdinola (2018) suggest that the increased fertility of young women in Colombia may be associated with the use of rape as a weapon of war.

2. Mechanisms that may decrease adolescent fertility in conflict settings

Several mechanisms may decrease adolescent fertility in conflict settings:

(a) Material and economic factors:

 Material and economic deprivation experienced during conflict reduces fertility such as famine, disease or ill-health.

(b) Involuntary factors:

- Separation during displacement or conscription;
- Excess mortality;
- Higher incidence of widowhood.

(c) Sex and gender role factors:

 Higher mortality rates of men of marriage age.

(d) Psychological factors:

- Economic uncertainty;
- Trauma after sexual violence, discrimination after sexual violence.

Several studies report a decline in birth rates of adolescents during a period of conflict. Curlin, Chen and Hussein (1976) observed a sharp decline in fertility in Bangladesh after the war for independence. Heuveline and Poch (2007) in Cambodia also observed a decline in marital fertility of adolescent girls during the Khmer Rouge regime, however, it was followed by a sharp increase in fertility for adolescent women in the post-conflict period. Woldemicael (2008, 2010) finds that adolescent fertility in Eritrea fell during the conflict period due to an increase in age at marriage but also due to conflict-related spousal separation.³⁹ Kraehnert, and others (2019) analysing data for Rwanda find that the genocide-induced reduction in the local sex ratio has a negative impact on the hazard

of having a child in the five years following the genocide, for all age cohorts of women, but in particular affecting older women.

Similarly, Khawaja and others (2009) observed a decline in adolescent fertility in Gaza and the

West Bank during the second Intifada. While the decline was observed for all cohorts of women, it was less pronounced for adolescents. When examining education levels, the results suggested an increase in fertility for adolescents with little education.

3. Cultural and Legal Framework

Understanding
Child Marriage and
Family Formation in
the Arab Region





3. Cultural and Legal Framework: Understanding Child Marriage and Family Formation in the Arab Region

Child marriage and family formation in the Arab region

In recent decades, the Arab region has experienced significant changes in marriage and family formation patterns. 40 Marriage remains almost universal in the Arab region and families serve as its main social security system; this is especially true for the elderly, sick or those with disabilities. Furthermore, families provide economic refuge for children and youth, the unemployed and other dependents.⁴¹ In the Arab region, parents are commonly responsible for children well into those children's adult lives, and children reciprocate by taking responsibility for the care of their aging parents. 42 Marriage and family are valued for maintaining connections - social, political and economic and are also a means for transmitting traditions. Furthermore, for many, marriage serves as a well-defined turning point into adulthood.

Early marriage (including child marriage) has been common practice in the Arab region, with few exceptions. However, the average age of marriage has been increasing steadily for both men and women over recent decades, like other parts of the world. While child marriage persists in the region, its prevalence varies. According to UNICEF, from 1985 to 2010, the prevalence of child marriage decreased in the Arab region from 34 per cent to 18 per cent.

Prior to 2010, the highest rates of child marriage were seen in the most impoverished Arab States (such as Mauritania, Somalia, the Sudan and Yemen), whereas other States had almost eliminated the practice (such as Algeria, Libya and Lebanon). While sociocultural practice and increasing poverty impact rates of child marriage in the region, the primary factors for child marriage and its disproportionately female face is the persistence of patriarchal attitudes that sustain and perpetuate gender inequality and discriminatory gender norms. This is not unique to the Arab region as it is cause and consequence globally.

The centrality of marriage to daily life and its near universality in the Arab region translates into public policies and legal structures that privilege the family, while tending to subordinate women as both wife and mother. 45 Regionally, this is most evident in the construction of personal status laws (regardless of religion) that focus on regulating marriage, divorce, the family, child custody and inheritance, often to the detriment of women's individual human rights. Many personal status laws in the region allow for the marriage of both males and females under the age of 18 years, though, more often than not, it is females whose age is lowest. Furthermore, such laws allow for judicial and/or parental exceptions to the minimum age of marriage.

Other important legal frameworks, such as constitutions, also perpetuate women's subordination and deny their individual rights when they designate marriage as the basis of family, and the family as the foundation of society (rather than the individual citizen). Several constitutions highlight the value of motherhood (and childhood) and women's maintenance of the family, explicitly ensuring care and protection for motherhood and childhood. Such articles highlight the value placed on women's identity within marriage and family and thus may implicitly and explicitly encourage women and girls to take on the roles of wife and/or mother to "legitimize" their citizenship.

Further compounding this issue is the bias in several nationality laws in the region that prevent women from passing their nationality on to their children if their spouse is foreign-born (or is missing or dead in conflict-affected areas) or if they are in displacement limbo. In States where this is the case, children may, at the very least, be unable to access appropriate services or education or, at worst, left stateless. In this situation, child marriage may seem like a helpful option for girls and young women who wish to avoid raising a generation of stateless persons unable to access services or realize their human rights. Likewise, the restricted position of women in the political, economic and religious spheres may impact the persistence and acceptance of child marriage due to an inability of women to influence policy and/or practice. Notably, activists and civil society are contesting many of these discriminatory frameworks and practices across the region.

In the Arab region, early childbearing is linked to early marriage as very few births occur outside of marriage (and if they do, they are most likely never reported). Childbearing is an expected outcome of early marriage due to the strong focus on family and kinship in the region, in addition to a female's presumed "natural role" as wife and mother, as evidenced in national legislation. Early childbearing has numerous health consequences for young women and girls, including miscarriage and complications associated with pregnancy and childbirth complications, including fistula and such as haemorrhaging. In the long term, early childbearing impacts a girl's educational opportunities, which in turn impact her employment opportunities and ability to carve out a sustainable and dignified life for herself and her children. This is of particular concern in impoverished or conflict-affected contexts, as can be seen in greater contrast in the Arab region since 2010-2011.

While gender-based discrimination and inequality persist during times of stability, they tend to increase or re-entrench during conflict or transition. The same is true for child marriage. Conflicts weaken institutions and accountability mechanisms, resulting in the degradation of rule of law. In this void, religious or tribal entities, or non-State actors, may have more discretion over the minimum age for marriage. Furthermore, institutional degradation triggered by conflict may lead to stricter or more traditional interpretations of law, including religious or customary law, that in turn may result in the greater likelihood of child marriage.

4. Legal Framework

on Child Marriage





4. Legal Framework on Child Marriage

A. International, regional and national legislation on child marriage and fertility in Iraq, Libya and Yemen

Child marriage is a human rights violation that includes any legal or customary union involving a boy or girl below the age of 18 years, though it disproportionately affects females. This definition is based on article 1 of the Convention on the Rights of the Child (CRC), which defines a child as, "every human being below the age of 18 years unless, under the law applicable to the child, majority is attained earlier". According to the World Bank, 7.5 million girls are married illegally each year. 46

Most Arab States have ratified human rights treaties obliging signatories to respect, protect, and fulfill the human rights of girls; this includes the prohibition of early marriage.47 However, many have also made some type of reservation to treaty provisions that they consider incompatible with religious law or State sovereignty; this is especially true of CEDAW. 48 The World Bank has noted that some of the weakest legal protections are in the Arab region, explaining that, "three in four girls (73.3 per cent) between 10 and 17 years of age [were] not protected against child marriage in 2017 when the possibility of parental or judicial consent is acknowledged". 49 Despite these State interventions and reservations, international law must always take precedence over national law as treaties are binding on States that accede to them. 50 Even when States have not formally acceded, customary international law dictates

that States must abide by global human rights norms and practice.

The following section provides an overview of international, regional and national legal frameworks affecting child marriage and fertility in Iraq, Libya and Yemen.

1. International frameworks

Several international human rights treaties condemn child marriage and call upon States (and international and local organizations) to take action to eliminate its practice. The Universal Declaration of Human Rights (1948) provides that men and women of "full age" have the right to marry (article 16(1)) and that marriage shall be entered into only with the, "...free and full consent of the intending spouses" (article 16(2)). The International Covenant on Economic, Social and Cultural Rights (ICESCR, 1966) echoes this stance under article 10,51 as does the International Covenant on Civil and Political Rights (ICCPR, 1966) under article 23.52 Specific to child marriage, the Convention on Consent to Marriage, Minimum Age for Marriage and Registration of Marriages (1962) reaffirms the same under article 1, and calls upon State Parties in article 2 to specify a minimum age for marriage.53 It is worth noting that while all Iraq, Libya and Yemen are parties to ICESCR and ICCPR, only Yemen is party to the latter convention.

Iraq, Libya and Yemen have all acceded to CEDAW. Still, they maintain several reservations

to articles concerning custom, religious practice and the applicability of the Convention. Under article 16(2), CEDAW provides that the marriage of a child will have no legal effect and that States shall set a minimum age of marriage. This is reinforced by several subsequent General Recommendations (GR) issued by the Committee on the Elimination of Discrimination Against Women (CEDAW Committee). Equality in marriage and family relations is addressed under GR no. 21.54 In addition to reaffirming article 16(2) and noting that the minimum age for marriage should be 18 years, GR no. 21 discusses fertility, clarifying that "women are entitled to decide on the number and spacing of their children" because of the impact that bearing and raising children have on women's access to "education, employment and other activities related to their personal development". Lastly, GR no. 21 calls for States to require the registration of all marriages to ensure compliance with the minimum age for marriage. General Recommendation No. 24: on women and health calls for the prohibition of child marriage, among other harmful

practices. 55 General Recommendation no. 30 on women in conflict prevention, conflict and postconflict situations calls upon States to safeguard against forced and child marriage, as well as forced pregnancies, abortions or sterilization of women and notes that women have the right to "decide freely and responsibly on the number and spacing of their children".56 The CEDAW Committee, in conjunction with the Committee on the Rights of the Child, jointly issued GR no. 31 (also known as General Comment no. 18 of the Committee on the Rights of the Child) on harmful practices, detailing the need to abolish child and/or forced marriage.⁵⁷ Lastly, GR no. 35 on gender-based violence against women, updating GR no. 19 calls for the repeal of all "provisions that allow, tolerate or condone forms of gender-based violence against women, including child or forced marriage and other harmful practices".58

All three countries are signatories to the CRC, which clarifies that a child is under the age of 18. Additionally, all have acceded to two of the CRC's Optional Protocols.

Table 1. International and regional human rights instruments concerning early marriage

International instruments	Obligations			
Universal Declaration of Human Rights	 Article 16 Men and women of full age, without any limitation due to race, nationality or religion, have the right to marry and to found a family. They are entitled to equal rights as to marriage, during marriage and at its dissolution. Marriage shall be entered into only with the free and full consent of the intending spouses. 			
International Covenant on Civil and Political Rights	 Article 23 The right of men and women of marriageable age to marry and to found a family shall be recognized. No marriage shall be entered into without the free and full consent of the intending spouses. 			

International instruments	Obligations			
International Covenant on Economic, Social and Cultural Rights	Article 10 1marriage must be entered into with the free consent of the intending spouses.			
Convention on Consent to Marriage, Minimum Age for Marriage and Registration of Marriages	 Article 1 No marriage shall be legally entered into without the full and free consent of both parties, such consent to be expressed by them in person after due publicity and in the presence of the authority competent to solemnize the marriage and of witnesses, as prescribed by law. Notwithstanding anything in paragraph 1 above, it shall not be necessary for one of the parties to be present when the competent authority is satisfied that the circumstances are exceptional and that the party has, before a competent authority and in such manner as may be prescribed by law, expressed and not withdrawn consent. 			
	Article 2: States Parties to the present Convention shall take legislative action to specify a minimum age for marriage. No marriage shall be legally entered into by any person under this age, except where a competent authority has granted a dispensation as to age, for serious reasons, in the interest of the intending spouses.			
Convention on the Elimination of All Forms of Discrimination against Women (CEDAW)	 Article 16 States Parties shall take all appropriate measures to eliminate discrimination against women in all matters relating to marriage and family relations and in particular shall ensure, on a basis of equality of men and women: (a) The same right to enter into marriage; (b) The same right freely to choose a spouse and to enter into marriage only with their free and full consent. The betrothal and the marriage of a child shall have no legal effect, and all necessary action, including legislation, shall be taken to specify a minimum age for marriage and to make the registration of marriages in an official registry compulsory. 			
General Recommendations to CEDAW	General Recommendation no. 21 on equality in marriage and family relations: Reaffirms Article 16 of CEDAW General Recommendation no. 24 on women and health: Reaffirms Articles 12 and 16 of CEDAW General Recommendation no. 30 on women in conflict prevention, conflict and post-conflict situations: Reaffirms Articles 1-3, 5(a), 15, and 16 of CEDAW			

International instruments	Obligations				
	General Recommendation no. 31 of the Committee on the Elimination of Discrimination against Women and No. 18 of the Committee on the Rights of the Child on harmful practices: Reaffirms child and/or forced marriage as a harmful practice; Reaffirms Article 16 of CEDAW; Calls for a minimum legal age of marriage for girls and boys, with or without parental consent, is established at 18 years; Calls for the legal requirement of marriage registration; Calls for the empowerment of women and girls				
	General Recommendation no. 35 on gender-based violence against women, updating general recommendation No. 19: Calls for the repeal, including in customary, religious and indigenous laws, of all legal provisions that are discriminatory against women, including child marriage				
International Convention on the Rights of the Child	Article 1: For the purposes of the present Convention, a child means every human being below the age of eighteen years unless under the law applicable to the child, majority is attained earlier. Article 24				
	3. States Parties shall take all effective and appropriate measures with a view to abolishing traditional practices prejudicial to the health of children.				
	Article 28: States Parties recognize the right of the child to education, and with a view to achieving this right progressively and on the basis of equal opportunity. Article 34: States Parties undertake to protect the child from all forms of sexual exploitation and sexual abuse.				
Beijing Declaration and Platform for Action	Platform L. The girl child				
Transfill for Action	 Considers child marriage as a harmful practice; Acknowledges that early marriage and early motherhood can severely curtail educational and employment opportunities and are likely to have a long-term adverse impact on their and their children's quality of life; Calls upon governments to: Enact and strictly enforce laws to ensure that marriage is only entered into with the free and full consent of the intending spouses; in addition, enact and strictly enforce laws concerning the minimum legal age of consent and the minimum age for marriage and raise the minimum age for marriage where necessary (Article 274(e)); Calls upon governments and international and national organizations to: Generate social support for the enforcement of laws on the minimum legal age for marriage, in particular by providing educational opportunities for girls (Article 275 (b)); Calls upon governments and international and national organizations to: place special focus on programmes to educate women and men, especially parents, on the importance of child marriage (Article 277(d)). 				

International instruments	Obligations			
Sustainable Development Goals	SDG 5.3: Eliminate all harmful practices, such as child, early and forced marriage and female genital mutilation			
Maputo Protocol	Article 6: (a) No marriage shall take place without the free and full consent of both parties; (b) The minimum age of marriage for women shall be 18 years.			
African Charter on the Rights and the Welfare of the Child (ACRWC)	Article 2: A child means every human being below the age of 18 years. Article 21: Governments should do what they can to stop harmful social and cultural practices, such as child marriage, that affect the welfare and dignity of children.			
Arab Charter on Human Rights	Article 33 1 no marriage shall be entered without the full consent of the intending spouses. The law in force shall regulate the rights and responsibilities of spouses as to marriage, during marriage and at its dissolution.			

In the Beijing Declaration and Platform for Action (1995), child marriage is condemned in the Platform's General Framework and is addressed repeatedly throughout the document, explicitly under Platform B on "Education and training of women", Platform C on "Women and health", and Platform D on "Violence against women". Platform L specifically addresses the situation of "The girl child", and elaborates that, "Overall, early marriage and early motherhood can severely curtail educational and employment opportunities and are likely to have a long-term adverse impact on their and their children's quality of life".

More recently, Agenda 2030 and the Sustainable Development Goals (SDGs) have sought to address gender concerns in a cross-cutting manner while still acknowledging the need for a stand-alone goal. Under SDG 5, which focuses on achieving gender equality and the empowerment of all women and girls, target 5.3

aims to "Eliminate all harmful practices, such as child, early and forced marriage and female genital mutilation".

Regarding reporting processes on gender equality and women's empowerment, all three States are engaged in the quinquennial reporting process for the Platform for Action, however, only Iraq and Libya are participating in the Voluntary National Review process to report on the progress of the SDGs, including SDG 5 on gender equality.⁵⁹

In 2013, Yemen co-sponsored a Human Rights Council resolution on strengthening efforts to prevent and eliminate child, early and forced marriage: challenges, achievements, best practices and implementation gaps.⁶⁰ Two years later, the Human Rights Council adopted a resolution to end child, early and forced marriage that was co-signed by Libya.⁶¹ In subsequent years, the United Nations

High Commissioner for Human Rights, the Human Rights Council and the Secretary-General have all condemned child marriage, warning of its increase and persistence particularly in conflict-affected and humanitarian settings.⁶²

Table 2. Iraq, Libya and Yemen: ratification status of selected international and regional human rights instruments

	Convention on the Elimination of All Forms of Discrimination Against Women (CEDAW)		
Iraq	Ratified: 1986		
	Reservations: Articles 2(f), 2(g), 9(1), 9(2), 16 and 29(1)		
Libya	Ratified: 1989		
	Reservations: Articles 2, 16(c) and 16(d)		
	Upon accession, Libya also made a general reservation that accession to the CEDAW "cannot conflict with the laws on personal status derived from the Islamic sharia".		
	Libya has also acceded to the Optional Protocol of CEDAW.		
Yemen	Ratified: 1984		
	Reservation: Article 29(1)		
International Convention on the Rights of the Child			
Iraq	Ratified: 1994		
	Reservations: Article 14(1), which relates to the freedom of religion of the child, since according to Islamic law a child is not allowed to change his or her religion		
	Ratified: Optional Protocol on the Involvement of Children in Armed Conflict (2008);		
	Optional Protocol on the Sale of Children, Child Prostitution and Child Pornography (2008).		
International Convention on the Rights of the Child (continued)			
Libya	Ratified: 1993 without reservations		
	Ratified: Optional Protocol on the Involvement of Children in Armed Conflict (2004);		
	Optional Protocol on the Sale of Children, Child Prostitution and Child Pornography (2004).		
Yemen	Ratified: 1991 with no reservations		
	Ratified: Optional Protocol on the Involvement of Children in Armed Conflict (2007);		
	Optional Protocol on the Sale of Children, Child Prostitution and Child Pornography (2004).		
	Maputo Protocol		
Libya	Ratified: 2004		
	Subject to a reservation about "judicial separation, divorce and annulment of marriage".		
	African Charter on the Rights and the Welfare of the Child (ACRWC)		
Libya	Ratified: 2000		

2. Regional frameworks

Only a handful of regional binding frameworks discusses child marriage, and these are primarily African treaties: The Protocol to the African Charter on Human and Peoples' Rights on the Rights of Women in Africa (Maputo Protocol) and the African Charter on the Rights and the Welfare of the Child (ACRWC). The Maputo Protocol sets the minimum age of marriage for women at 18 years and notes that "no marriage shall take place without the free and full consent of both parties" (article 6), whereas the ACRWC declares that "Governments should do what they can to stop harmful social and cultural practices, such as child marriage, that affect the welfare and dignity of children" (article 21). As the only African State under review, only Libya is party to the Maputo Protocol and the ACRWC.

The Arab region does not have any binding human rights legislation. However, the Arab Charter for Human Rights (2004) aspires to serve as a regional treaty despite its lack of accountability mechanisms. Within the Charter, article 33 notes that "Men and women of marrying age have the right to marry and to found a family according to the rules and conditions of marriage. No marriage can take place without the full and free consent of both parties".

3. National legislation in Iraq, Libya and Yemen

Accession to international and regional treaties show only a partial picture of State efforts to address child marriage, as national laws continue to be systematically ignored even if constitutions and other legal frameworks guarantee the rights of the child and the rights of women. This is especially the case in contexts

with plural legal systems where customary practice and/or religious law have the potential to undermine international, regional and codified national law. This is further enhanced by exceptions to the minimum age of marriage that may be granted through parental or judicial consent by officials who are either not aware of the legal age of marriage, or trust they have discretion over these rulings. Similarly, the absence of proper birth and marriage registration systems deepens the vulnerabilities faced by young women across the region.

In line with international and certain regional standards, the national legal systems of Iraq and Libya have a legal minimum age of marriage for both males and females of 18 and 20 years, respectively. However, both States prescribe a minimum age of marriage without explicitly criminalizing or banning the practice outright. For example, both States allow certain exceptions to this rule if there are circumstances that are in the interest of the minor, and provided it is approved by a judge and the legal guardian. In Iraq, this means that individuals can marry at 15 years with judicial consent according to Law No. (188) of the year 1959 Personal Status Law and amendments (unified). This is further complicated by article 41 of Irag's Constitution (2005), which enables every sect and religious community to follow its own religious teachings and laws regarding marriage. Some communities have come to interpret this article as allowing for particular practices that can be justified by certain religious interpretations, even those contravening Iraqi national law and its international commitments. The best example is the draft Ja'afari Personal Status Law of 2014, which was approved by Irag's Council of Ministers. The draft would have enabled girls as young as 9 years to legally marry. The law was rejected by parliament in November 2017.63

In Libya, the divisions within the Government due to internal conflict have also resulted in multiple personal status laws. Thus, in the eastern part of the State, Law no. 10 of Personal Status (1984) remains in effect stating that a girl or boy under the age of 20 may get married with judicial approval if their guardian has given consent. Since 2015, the western part of the State has adopted Law no. 14, 2015, which sets the minimum age of marriage at 18 years. While in both cases, the age of marriage is at least de jure in line with international norms, anecdotal evidence highlights that the internal conflict is taking a toll on Libya sustaining a uniquely low child marriage rate in the Arab region. 64

Alarmingly, Yemen has yet to set a minimum age for marriage though it has acknowledged the problem of child marriage in its yet to be passed Draft Child Rights Law of 2014.

The international community has taken note of the legal situation in the respective States with regards to child marriage. In 2014, Iraq engaged the CEDAW Committee. The Committee recommended that Iraq, "Adopt a comprehensive strategy to eliminate all harmful practices and stereotypes, in particular child marriage, temporary marriage [...] that includes awareness-raising efforts targeting the general public, the media and religious and community leaders, in collaboration with civil society and women's organizations". 65 Additionally, the Committee called for the repeal of legal exceptions to Law No. (188) and the registration of all marriages. 66 Additionally, in 2015, the Committee on the Rights of the Child, called upon Iraq to "Ensure that the minimum age of marriage set at 18 years for both girls and boys is enforced, that in no circumstance can a child below 16 years of age be married..." 67 Furthermore, the State was called upon to,

"Establish protection schemes for victims of forced marriage who file a complaint". 68

In 2008, the CEDAW Committee urged Yemen, "to take urgent legislative measures to raise the minimum age of marriage for girls", as well as "to enforce the requirement to register all marriages in order to monitor their legality and the strict prohibition of early marriages as well as to prosecute the perpetrators violating such provisions".69 Six year later, in 2014, the Committee on the Rights of the Child called upon Yemen to "take the necessary measures to ensure the adoption of the legislative amendment setting the minimum age of marriage at 18 years for girls and boys and raise the minimum age of criminal responsibility to bring it in to line with international standards".70

With regards to Libya, prior to 2010-2011, both the CEDAW Committee and the Committee on the Rights of the Child had very little to say on the situation of child marriage. This may be because the last submission to the CEDAW Committee was in 2009 and to the Committee on the Rights of the Child was in 2003, before the regional uprisings of 2010-2011 and the subsequent uprisings in Libya. However, it appears that the current conflict in Libya may have impacted the State's ability to curb child marriage – this will only be confirmed with future constructive dialogues with the CEDAW Committee and the Committee on the Rights of the Child.

As can be seen, laws can be effective only if enforcement measures are in place. However, enactment and enforcement must be carefully designed to avoid a backlash. Legal reform in this area will only be effective if combined with other tools to raise awareness among the local

communities, and comprehensive strategies to address the main drivers of early marriage, such as poverty, gender inequality and insecurity. Furthermore, conflict has imposed enormous challenges on the institutional capacities of the

State in these three contexts, and the increasing erosion of rule of law may also be contributing to the recession of human development and the human rights of women and girls across the Arab region.

Table 3. Legal minimum age of marriage outlined in national legislation

Iraq: Legal minimum age of marriage is 18 years

Exceptions: Under exceptional circumstances and with the authorization of a judge and legal guardian, marriage may be allowed below the age of 18.

Key provisions

Constitution of 2005

Article 29 guarantees the protection of motherhood, childhood and old age and also prohibits of all forms of violence and abuse in the family, school and society.

Article 41 guarantees that Iraqis are free in their commitment to their personal status according to their religions, sects, beliefs, or choices, and this shall be regulated by law.

Law No. (188) of the year 1959 Personal Status Law and amendments (unified)

Article 7.1 establishes that for a marriage to be valid, the two parties to the contract should have reached 18 years of age. However, article 8 allows, on an exceptional basis, the marriage of 15-year-old persons, under judicial authorization and after obtaining the approval of the legal guardian.

Article 9 indicates that no relative or non-relative has the right to force marriage on any person without their consent. Sentences might reach up to 10 years depending on the degree of relative.

Amended Personal Status Law in the Kurdistan Region-Iraq no. 15 of 2008

Article 5 states that, "if a 16-year-old person asks to be married, the judge can authorize the marriage if the eligibility and physical ability of the person in question was established and approval received from the guardian. If the guardian abstains from responding, the judge calls upon them to state their agreement during a determined period. If the guardian does not object or if s/he submits an objection that is unworthy of consideration, the judge shall allow the marriage".

Act No. 8 from 2011, Act of Combating Domestic Violence in the Kurdistan Region-Iraq

Article 2 defines forced marriage and marriage of minors as a form of domestic violence.

Libya: Legal minimum age of marriage is **20 years** [eastern part of the State]; **18 years** [in the western part of the State]

Exceptions: Under exceptional circumstances and with the authorization of a judge and legal guardian, marriage may be allowed below the age of 20.

The law allows a perpetrator of rape, including statutory rape of a minor, to be excused of his crime if he marries his victim; a judge simply legitimizes the union.^a

Key provisions

Law no. 10 of Personal Status, 1984 (eastern part of the State)

Article 6: Establishes that a person becomes eligible for marriage at 18 years. Marriage before that age can happen with the consent of a guardian if it is believed to be advantageous or beneficial to both parties involved. Article 8 prohibits forced marriage.

The original law passed in 1984 set the minimum age at 20, however since the 2015 modification by the General National Congress the minimum age has been set to 18 years under **Law no. 14, 2015**, which is effective in the western part of the State.

It is unclear what law is in place in the southern part of the State.

Draft Constitution

Article 49: The State shall be committed to supporting and caring for women, enacting laws that ensure their protection, promoting their status in society, eliminating discrimination against women and eliminating the negative culture and social customs that detract from their dignity.

Yemen: Currently there is no legal minimum age of marriage

Key provisions

Personal Status Act No. 20 of 1992

Article 15 prohibits sexual intercourse with a girl until she reaches puberty, even if she is older than 15 years.

Draft Child Rights Law of 2014

Establishes 18 years as Yemen's minimum marriage age and officially safeguards to verify the age of both the man and the woman. It also establishes criminal penalties for those involved in early marriage.

Note: a UNICEF, 2001, p. 8.

Box 1. Conflict, nationality laws and child statelessness

Many nationality laws within the Arab region continue to discriminate based on gender; nine States in the region hold specific reservations to article 9 of CEDAW, which demands equality in nationality. Except for Algeria and Djibouti, all States in the Arab region have national legislation that limits women's ability to confer their nationality to their children and/or foreign-born spouses. While some States in the region allow women to pass their citizenship on to their children only in cases where the father is unknown or stateless, the remainder deny women the right to confer their nationality to both their children and their foreign-born spouses under any circumstances, potentially resulting in stateless children.

The rise of the Islamic State and ensuing conflicts in Syria and Iraq have been characterized by an influx of foreign fighters who have, through choice or force, married female nationals. This has had a severe impact on children born of such unions.

Women in Iraq can confer their nationality to their children if they are able to provide official papers to verify the identity of the father; this becomes difficult when the children are born outside of Iraq (such as in other areas that were previously held by the Islamic State). In Syria, women can only confer nationality if their child is born in Syria and if the father is unknown. Because of these restrictions, children born of female nationals and foreign fighters are more than likely to become stateless as they are not officially registered. As a result, stateless children are not only denied their right to a nationality, but also their right to access education and health care, among other important services.

Grassroots campaigns, such as "Who Is Your Husband?" in Idlib, aimed to discourage Syrian women from having relationships with foreign fighters, outlining the problems women and their children would face if their husband is relocated, killed or returns to his home country. While important in the short term, these campaigns address the legal gaps superficially, instead of challenging discriminatory nationality laws that result in the vulnerability of women and their families.

In other instances, documentation under the Islamic State was intentionally destroyed or is not recognized, despite both parents having citizenship. This has been particularly true in the case of Iraq, leaving little recourse for families whose children were born during this period and are currently undocumented and suffer the same fate as stateless children.^c

Furthermore, women and children who are refugees in neighboring States encounter similar problems, particularly in the case of child marriage, when the host State does not acknowledge such unions. To avoid penalization, these marriages may never be officially registered, which means that children born of these unions will not be officially registered.

Note: a Saieh, 2019.

- Akoush and Ioanes (2018); and see the "Meen Zawjik?" campaign Facebook page at https://www.facebook.com/meen.zawjk/photos/a.1563161317138885.1073741828.1555162854605398/1563686677 086349/?type=3&theater.
- ^c Trew, 2019; Saieh, 2019.

5. Exposure to Violent Conflict

in Iraq, Libya and Yemen





Exposure to Violent Conflict in Iraq, Libya and Yemen

A. Geographical differences in conflict intensities

Geographic information is critical to understanding the advancement of any violent conflict. During the conflicts in Iraq, Libya and Yemen, the number of casualties and the intensity of violence have significantly shifted over time from certain regions to others.

This report focuses on the intensity of conflict and geographical variation rather than on the nature of the violence, as the main objective is understanding the role of conflict exposure on the civilian population and how this exposure affects human development. This section briefly describes the phases of each of the conflicts considered for the analysis, as well as its intensity.

The number of battle related deaths is used as a proxy for a conflict's intensity, as these account for the most visible and reliable measure of exposure to violence.

To measure exposure to conflict, the report uses data from the Uppsala Conflict Data Program (UCDP) Georeferenced Event Dataset (GED) and the Peace Research Institute Oslo (PRIO). The GED data records an incident where armed force was used by an organized actor against another organized actor, or against civilians, resulting in

at least one direct death at a specific location and on a specific date.

UCDP and PRIO define armed conflict as "a contested incompatibility that concerns government and/or territory where the use of armed force between two parties, of which at least one is the government of a State, results in at least 25 battle-related deaths in a calendar year". 71 Additionally, armed conflicts are subdivided by intensity: those that result in at least 25 but less than 1000 battle-related deaths per calendar year are considered as minor conflicts, while those conflicts with 1000 or more battle-related deaths per year are catalogued as major conflicts. The unit of observation, according to this definition, is the actual armed confrontation between two parties (plus other secondary actors, if relevant) at a given location and during a certain period.

The basic unit of analysis for the UCDP GED dataset is the "event", meaning an individual incident (phenomenon) of lethal violence occurring at a given time and place. More specifically, an event is defined as: "An incident where armed force was by an organized actor against another organized actor, or against civilians, resulting in at least one direct death at a specific location and a specific date". 72 The maximum (best) spatial resolution of the dataset is the individual village or town. The dataset is fully geocoded. The maximum (best) temporal

resolution of the dataset is the day. Only events linkable to a UCDP/PRIO Armed Conflict, a UCDP Non-State Conflict or a UCDP One-Sided Violence instance are included.⁷³ Events are

included for the entire period, meaning both for the years when such conflicts were active and for the years when such conflicts where not active.⁷⁴

Box 2. Conflict and the rule of fear - sexual violence as a weapon of war

In many conflict settings, parties to the conflict may not try to hide or deny their crimes. On the contrary, they may go to great efforts to publicize gruesome details of atrocities perpetrated against the civilian population. This tactic of instilling communal fear has proven an effective subordination strategy, as populations flee in response to the violence. Moreover, these tactics also affect behaviour as they heighten the perception of imminent danger. For example, in 2014, after ISIS captured the entire Sinjar area and abducted thousands of Yezidi women who were subsequently sexually enslaved, raped, forced into marriage and/or trafficked. The group rapidly publicized the harms perpetrated against these women which, they argued, were part of the group's core tenets.^a Similar justifications have been employed by groups such as Boko Haram, which, in 2014, kidnapped 276 schoolgirls in the town of Chibok in Borno State, Nigeria.

In such settings, women and girls may be direct targets or collateral victims. Specifically, the parties to armed conflict may tactically abuse and dehumanize the female body. Sexual violence has been extensively used as weapon of war in all recent conflicts, including Iraq, Colombia, Sierra Leone, India (Kashmir), Rwanda, Sri Lanka, the Democratic Republic of Congo, Angola, the Sudan, Côte d'Ivoire, East Timor, Liberia, Algeria, the Russian Federation (Chechnya) and northern Uganda. The motivations behind sexual violence against women and girls in conflict-affected settings is multipronged. First, it is part of a continuum of violence that women experience throughout their lives, which means that many assume it is "natural" or "normal". It serves as a means to control women and girls in times of stability as well as conflict, and stems from pre-existing gender-based inequality and discrimination. Second, sexual violence against women and girls in conflict may enable males on one side to "communicate" dominance to males on the other side, with female bodies assuming the role of territory. Third, embedded in this larger framework of gender-based inequality and discrimination is the assumption that women must be protected from sexual violence not because they are human but in order to maintain the honor of a family or community. Thus, the mere threat of sexual violence serves to instill fear in a population, prompting families and communities to further control the movements of women and girls.

This culture of fear deeply affects behaviour for populations exposed to violence resulting in choices that may initially seem protective in the short term but are actually quite harmful. In these settings, preferences towards marriage may shift, as some families may see it as a protective mechanism against rape for women and girls. Through this logic, sexual violence in conflict-affected settings may exacerbate vulnerability to child or forced marriage.

Note: a Callamachi, 2015. b Jefferson, n.d.

B. The conflicts of Iraq, Libya, and Yemen

1. Iraq: 2003-2018

The Iraqi conflict is one of the most violent conflicts on record, yet the intensity of the conflict has changed substantially during the period 2003-2018. The conflict was marked by three different phases. The first phase was the initial transition between 2003 and 2007, initiated by the United States-led Coalition Provisional Authority. The second phase, from 2007 to 2011, was marked by subsiding violence. The third phase played out between 2012 and 2017, where

increased tensions led to the rise of the Islamic State, and again increased the intensity of the fighting to levels like those observed in the first phase of the conflict. The bloodiest year on record was 2015. Figure 2 shows the subnational shifts in violence over time.

The bloodshed in Iraq has been so intense, that almost all years since 2003 classify the country as having a major conflict. The level of intensity, as well as the protracted nature of the conflict, has affected the population in a multiplicity of ways. Figure 3 shows conflict intensity in Iraq as measured by conflict-related deaths.

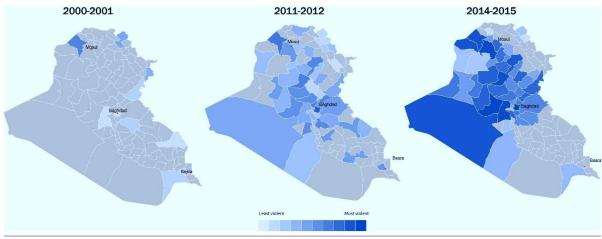


Figure 2. Violence shift in Iraq 2003-2018 by district

Source: ESCWA calculations based on data from UCDP Georeferenced Event Dataset.

Note: The heatmap shows the conflict events in Iraq (2003-2018), weighted by conflict intensity as measured by the combination of the number of events and battle-related deaths. It is calculated through a two-dimensional Gaussian kernel smoothing of the event location pattern with sigma equal to 0.5. The source defines a conflict event as "an incident where armed force is used by an organized actor against another organized actor, or against civilians, resulting in at least one direct death at a specific location and a specific date". The boundaries and names shown, and the designations used on this map do not imply official endorsement or acceptance by the United Nations.

Box 3. Formerly enslaved Yezidi women and children born of rape

On 3 August 2014, the Islamic State invaded Sinjar in Iraq's Ninewa Governorate, killing men and abducting women, girls and boys from the Yezidi community. Subsequently, women and girls were enslaved and "sold" to Islamic State fighters.^a Rape and sexual violence became part and parcel of the enslavement; however, several doctors treating Yezidi women and girls who escaped enslavement noted that rates of pregnancy were relatively low given the numbers of women abducted and the frequency of rapes endured.^b

To possibly explain this deviance, there is documentation that Yezidi women and girls who were sexually enslaved by the Islamic State were forcibly given birth control. This may be due to the Islamic State's prohibition on abusing a woman while she is pregnant. Thus, some Yezidi women reported that they regularly received oral and injectable contraception, and that the birth control followed them, as they were passed among fighters, to ensure the viability of the sex trade. Also of note is that enslaved Yezidi women and girls showed signs of severe malnourishment, with some appearing emaciated, which also may have also impacted fertility rates. For women who did become pregnant, forcible abortions were reported.

For Yezidi women who did bear children of Islamic State fighters, reintegration into their communities has proven difficult. While the spiritual leader, Baba Sheikh, called upon the Yezidi community to accept returning women, there has been no such call for the children. In some instances, children have been left behind, given away or turned over to an orphanage.⁹

Complicating matters is that Yezidi identity is passed solely through the father's side, leaving many to view the children as inherent outsiders. Another complication is article 26 of Iraq's National Identity Card Law no. 3 (2016), which says that a child shall automatically be registered as Muslim if one of the parents is Muslim; there are no exceptions for children born of rape. For the Yezidi population, this serves as yet another reminder that their identity is on the verge of erasure. The sectarian and gendered nature of these frameworks creates further vulnerabilities for women and girls, while also reifying their subordinate status.

Note: a Moussa, 2018.

- ^b Callamachi, 2016.
- ^c Ibid.; A/HRC/32/CRP.2, p. 15.
- d Callamachi, 2016.
- ^e PA/HRC/32/CRP.2, p. 15.
- ^f Yazda and The Free Yezidi Foundation, 2015.
- ^g HRW, 2019
- العراق (2016). قانون البطاقة الوطنية رقم (3) لسنة 2016. الوقائع العراقية، العدد 4396.

2. Libya: 2011-2018

In Libya, the crisis began with the Arab uprisings in February of 2011. The uprisings led to a civil war, foreign military intervention, and the ousting and death of the former leader Muammar Gaddafi in October 2011.

In the aftermath of the conflict there has been a proliferation of armed groups that have increased the use of violence and have generated

pervasive instability across all regions of the country. In September 2012, armed factions allied with Al-Qaida attacked the United States consulate in Benghazi. This prompted an intensification of the violence, which escalated in 2014. This has now evolved into an ongoing conflict among rival groups seeking control of different territories. Figure 4 shows the geographical variation in conflict intensity over the years, and figure 5 shows conflict intensity in Libya as measured by conflict related deaths.

4000 2000 2005 2010 2015

Figure 3. Violence intensity in Iraq 2003-2018

Source: ESCWA calculations based on data from UCDP Georeferenced Event Dataset.



Figure 4. Violence shift in Libya 2011-2018 by governorate

Source: ESCWA calculations based on data from UCDP Georeferenced Event Dataset.

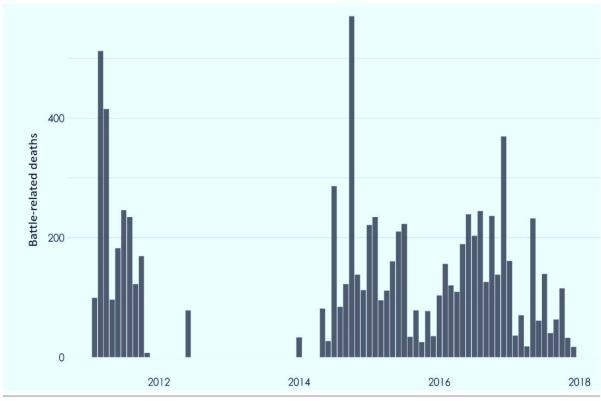


Figure 5. Violence intensity in Libya 2011-2018

Source: ESCWA calculations based on data from UCDP Georeferenced Event Dataset.

3. Yemen: 2011-2018

In Yemen, the current conflict has roots in the failure of a formal political transition following popular uprisings. The country headed on a downward spiral of instability that culminated in a full-fledged civil war in 2015. Fighting continued through 2016 until the United Nations brokered a months-long cessation of hostilities to initiate peace talks. However, the talks ended without an agreement. Since then, further attempts for peace have failed and neither side has made decisive battlefield gains, perpetuating the conflict and causing a massive humanitarian crisis.

The presence of several insurgent and terrorist groups has also caused the situation to deteriorate, as the conflict now includes many different factions and fronts, making negotiation efforts difficult as agreements are not necessarily binding for all parties involved. Currently, the conflict comprises a variety of interconnected local conflicts involving regional and international powers competing for influence.

Figure 6 shows the geographical variation in conflict intensity over the years, and figure 7 shows conflict intensity in Yemen as measured by conflict-related deaths.

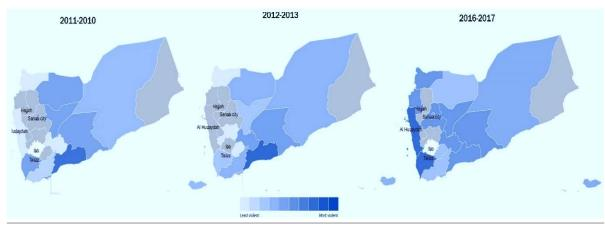


Figure 6. Violence shift in Yemen 2011-2014 by governorate

Source: ESCWA calculations based on data from UCDP Georeferenced Event Dataset.

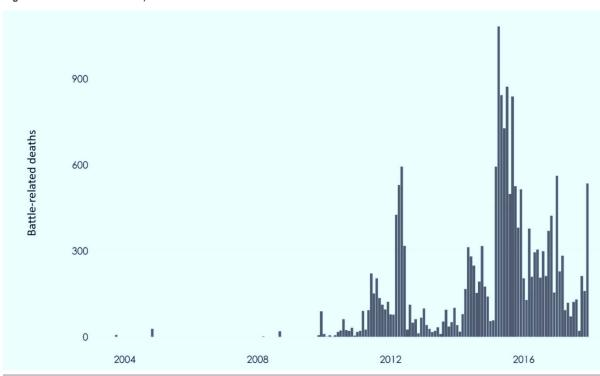


Figure 7. Violence intensity in Yemen 2011-2018

Source: ESCWA calculations based on data from UCDP Georeferenced Event Dataset.

6. Measuring the Effects of Exposure to Violence

on Child Marriage and Adolescent Fertility





6. Measuring the Effects of Exposure to Violence on Child Marriage and Adolescent Fertility

A. Rates of child marriage and fertility rates

This report uses retrospective nuptiality and birth history data from the household surveys in Iraq, Libya and Yemen collected between 2003 and 2018 to calculate rates of child marriage and fertility rates.

The report draws from:

- (a) the Iraq Multiple Indicator Cluster Surveys (MICS) implemented by the Central and Kurdistan statistical offices with support from UNICEF in 2006, 2011 and 2018;
- (b) The Libyan Pan Arab Project for Family Health Survey (PAPFAM) collected in 2007 and 2014;
- (c) The Yemeni Multiple Indicator Cluster Surveys (MICS) implemented by Yemeni statistical offices with support from UNICEF in 2006, and the National Health and Demographic Survey collected in 2013 by the Ministry of Public Health and Population, and the Central Statistical Organization.

Further information on the individual surveys are presented in the Appendix.

These surveys collect data on the date and age at first marriage. These data allow for estimating two useful trends:

- (a) The proportion of marriages before the age of 18 by year of marriage;
- (b) The average age at first marriage by year of marriage.

Population fertility refers to the number of live births of any population group. Demographic and health surveys usually collect retrospective marital birth history data.

A birth history collects the dates of birth of all the children a woman has had in her life, starting from her first child until the time of the survey. Both the year and month of birth are recorded in these surveys, and information on child survival is also collected. Birth histories are usually collected from a sample of women aged 15-49 at the time of the survey.

Three types of information are necessary to compute fertility rates from birth histories:⁷⁵

- (a) the dates of births of the children;
- (b) the date of birth of each woman (whether she has ever given birth);
- (c) the date of the survey.

These dates allow for locating events and computing exposure by age, period and cohort. Two other variables are, in some cases, also necessary:

- (a) A sampling weight variable to correct for the over- or under-sampling of some women because of sample design or differential response rate;⁷⁶
- (b) An all-women factor, which is used to compute age-specific fertility rates for all women when the sample is limited to women who have ever been married.⁷⁷

The Total Fertility Rate (TFR) is a common measure of current fertility and is defined as the number of children a woman would have by the end of her childbearing years if she were to pass through those years bearing children at the current age-specific fertility rates.

Additionally, these surveys collect retrospective birth histories for all interviewed women who were ever married at the date of the interview. Complete and accurate information regarding the birth date of women and the date of each live birth they had are crucial for a correct estimation of fertility trends. For the analyses, women ages 15 to 39 years are considered and associated with a corresponding violence category given their current governorate where they reside. Further information on the individual surveys is presented in the Appendix.

Descriptive analyses on these four measures of demography are considered, and further desegregated by conflict exposure category:

- (a) Child marriage trends;
- (b) Age at first marriage trends;
- (c) Total fertility rates;
- (d) Age-specific fertility rates.

B. Child marriage in Iraq

Prior to 2003, the regime in Iraq actively supported family planning services. After 2003 a general deterioration of the status of women took place due to an exacerbation of sectarian-religious conservatism and an increase in both the real and perceived level of danger outside the home. With the onset of violence in 2003, physical insecurity and movement restrictions, combined with wide-scale poverty and unemployment, led to higher instances of child marriage among women and girls in the name of security. Likewise, this led to higher instances of early childbearing than would have been the case in the absence of war. Box 2003.

Using data from UCDP GED, the data is clustered into four violence-level categories. 81 Using all three waves of Iraq MICS (2006, 2011 and 2018) the proportion of women who married before the age of 18 by year of marriage was calculated. Figure 8 depicts the national child marriage trend in Iraq since 1990 and figure 9 depicts the child marriage trend in Iraq since 1990 by violence cluster. The figures show the percentage of married women who wed before the age of 18 in each year.

Figure 9 describes the trends in child marriage by year since 1990. From 1990, there was a secular decline in child marriage, falling from about 40 per cent in 1990 to about 25 per cent in 2003 at the national level. Figure 9A presents estimate clusters of violence in two separate periods. The first uses data from 2003 until 2006 and the second uses data from 2014 to 2018. The reason to disaggregate these separate clusters is to capture the shift in violence that took place after 2014. The shift in violence changed governorates from low to high intensity violence. With these clusters we estimate the trends of the percentage of women

marrying by age 18 by year of marriage. The graphs show that governorates experiencing no violence continued to experience a declining percentage of women marrying by age 18, while governorates experiencing violence experienced an increase in the percentage of women marrying before the age of 18. To further confirm these results and carried out tests for structural change as shown in the Appendix.

Figure 10 further disaggregates child marriage trends by conflict intensity. Additional examination of the data reveals that, after 2003, child marriage rates jumped in governorates afflicted by conflict but remained low in governorates not experiencing violence.⁸² Governorates not afflicted by conflict continued a declining secular trend in the years following the United States-led invasion of Iraq.

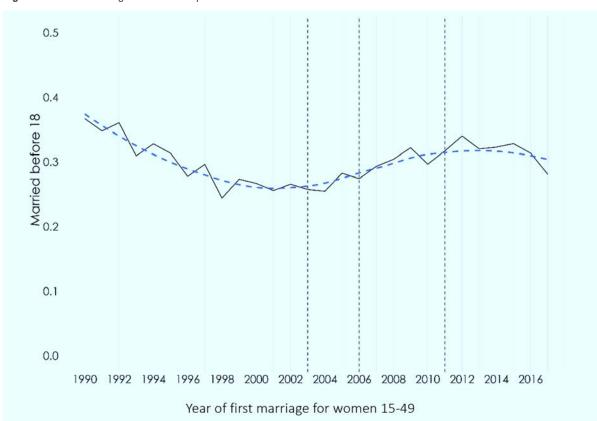


Figure 8. Child marriage trend in Iraq 1990-2018

Source: Authors' calculations based on MICS 2006, 2011 and 2018. Note: No violence region = Dohuk, Sulaymaniyah, and Missan; Low violence = Erbil, Karbala, Wasit, Najaf, Al-Qadisiya, Thi-Qar and Basra; Medium violence = Kirkuk, Diyala, Al-Anbar, Babil, and Salahaddin; and High violence = Ninewa and Baghdad.

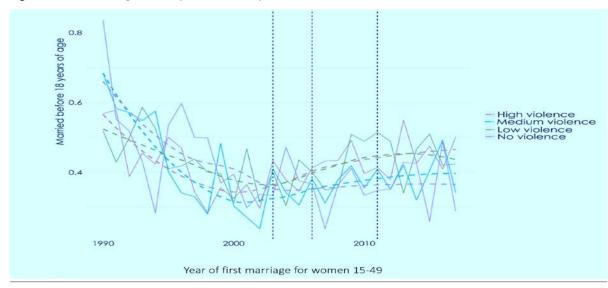


Figure 9. Child marriage trend by cluster in Iraq 1990-2018

Source: Authors' calculations based on MICs 2006, 2011 and 2018.

Cluster 1: 2003-2005

0%

Note: No violence region = Dohuk, Sulaymaniyah, and Missan; Low violence = Erbil, Karbala, Wasit, Najaf, Al-Qadisiya, Thi-Qar and Basra; Medium violence = Kirkuk, Diyala, Al-Anbar, Babil and Salahaddin; High violence = Ninewa and Baghdad.

Cluster 2: 2015

Clusters based on violence from 2003-2005

Clusters based on violence from 2015-2016

60%

High violence

Medium violence

No violence

No violence

No violence

Figure 9A. Child marriage trend by cluster in Iraq 1990-2006 and 2007-2018

Source: Authors' calculations based on MICs 2006, 2011 and 2018.

2000 Year of union 2005

Note: CLUSTER 1 (violence 2003-2006): No violence region = Dohuk, Sulaymaniyah and Missan; Low violence = Erbil, Karbala, Wasit, Najaf, Al-Qadisiya, Thi-Qar and Basra; Medium violence = Kirkuk, Diyala, Al-Anbar, Babil and Salahaddin; High violence = Ninewa and Baghdad. CLUSTER 2 (violence in 2014-2018): No violence region= Wasit, Qadisyah, Missan, Erbil, Najaf, Sulaymaniyah; Low violence region = Diala, Duhok, Muthana, Thiqar, Babi and Karbalah; Medium violence region: Baghdad, Kirkuk and Salahaddin; High violence region=Ninewa and Anbar.

0%

2007

2010

Year of union

2015

2017

In figure 9A we reproduce figure 9, but now using two different clusters of violence.
Following the surge in violence in 2003-2005, violence drastically shifted geographically in Iraq in 2015. Figure 9A shows the trends in child marriage in two separate clusters of violence so we can better understand the trends in child marriage over time, as there was a marked geographical shift in violence since 2014. Reclustering the violence according to the latest incidences, is shown in figure 9A. Again, the data suggests that child marriage continued to decline in governorates not exposed to violence.

The average age of marriage over time by level of violence is estimated from the data. Figure 10

depicts the trends in age at first marriage by year since 1990 at the national level and figure 11 depicts the trend in age of first marriage by violence cluster. The average age of marriage is increased in non-violent governorates but declined in regions more exposed to conflict. Figure 11A reproduces figure 11, using again the two different clusters of violence. Figure 11A shows the trends in age at first marriage in two separate clusters of violence so we can better understand the trends over time, as there was a marked geographical shift in violence since 2014. Reclustering the violence according to the latest incidences is shown in figure 11A. Again, the data suggests that the average age at first marriage continued to increase in governorates not exposed to violence.

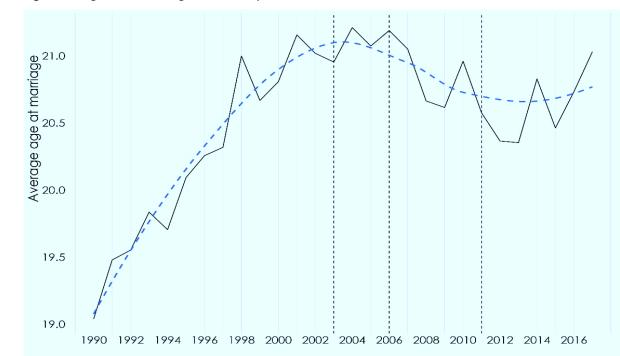


Figure 10. Age at first marriage trend in Iraq 1990-2018

Source: Authors' calculations based on MICS 2006, 2011 and 2018. Note: No violence region = Dohuk, Sulaymaniyah, Missan, Low violence = Erbil, Karbala, Wasit, Najaf, Al-Qadisiya, Thi-Qar, Basra; Medium violence = Kirkuk, Diyala, Al-Anbar, Babil, Salahaddin; and High violence = Ninewa and Baghdad.

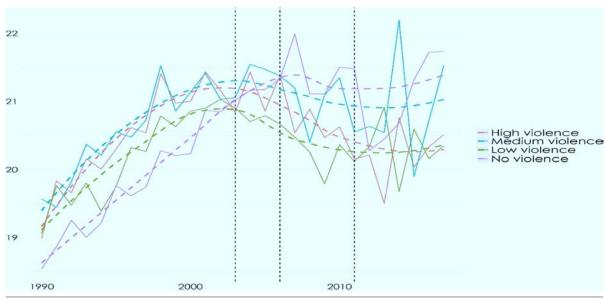


Figure 11. Average age of marriage by violence cluster in Iraq 1990-2018

Source: Authors' calculations based on MICs 2006, 2011 and 2018. Note: No violence region = Dohuk, Sulaymaniyah, and Missan; Low violence = Erbil, Karbala, Wasit, Najaf, Al-Qadisiya, Thi-Qar, Basra; Medium violence = Kirkuk, Diyala, Al-Anbar, Babil, Salahaddin; High violence = Ninewa and Baghdad.

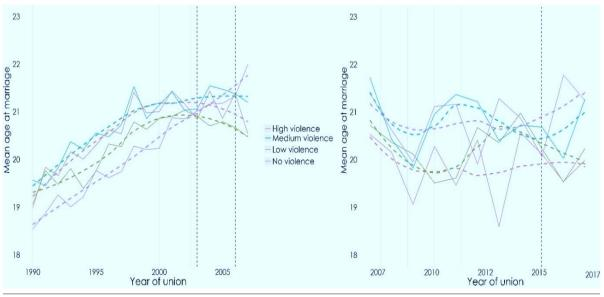


Figure 11A. Average age of marriage by violence cluster in Iraq 1990-2006 and 2017-2018

Source: Authors' calculations based on MICS 2006, 2011 and 2018.

Note: CLUSTER 1: No violence region = Dohuk, Sulaymaniyah and Missan; Low violence = Erbil, Karbala, Wasit, Najaf, Al-Qadisiya, Thi-Qar and Basra; Medium violence = Kirkuk, Diyala, Al-Anbar, Babil and Salahaddin; High violence = Ninewa and Baghdad. CLUSTER 2: No violence region = Wasit, Qadisyah, Misan, Erbil, Najaf, Sulaymaniyah; Low violence region = Diala, Duhok, Muthana, Thiqar, Babi and Karbalah; Medium violence region = Baghdad, Kirkuk and Salahaddin; High violence region = Ninewa and Anbar.

C. Child marriage in Libya

Data from the PAPFAM surveys (2007 and 2014) allows for calculating the proportion of women who married before the age of 18 by year of marriage. Using the data from UCDP GED, the data is clustered into four violence level categories. ⁸³ This indictor is calculated by aggregating the percentage of marriages occurring before the age of 18, by year of marriage. These estimates indicate that child marriage declined from about 20 per cent in 1990 to less than 5 per cent.

However, there is an observed small increase in child marriage after 2011, as depicted in figure 12. This percentage places Libya as the state with one of the lowest percentages of child marriage in the Arab region. Libya changed its marriage law to raise the minimum age to 20 in 1984; the minimum marriage age is the same

for both men and women. In the aftermath of the enactment of the law it appears that enforcement may have played a role in reducing rates of underage marriage, even in the aftermath of violent conflict. The decline in early marriage cannot be solely attributed to the change in the law, as this change was accompanied by a large increase in access to education for Libyan women, in particular a large increase in access to tertiary education.

Similarly, there are no statistically significant differences by violence cluster in the prevalence of child marriage, as depicted in figure 13. Moreover, the introduction of Law no. 10 in 1984 appears to have also increased the average age of first marriage in Libya, from 21 years of age in 1990 to 26.5 in 2013. This is depicted in figure 14. Figure 15 depicts the age at first marriage by cluster with no observed statistically significant difference between these trends.

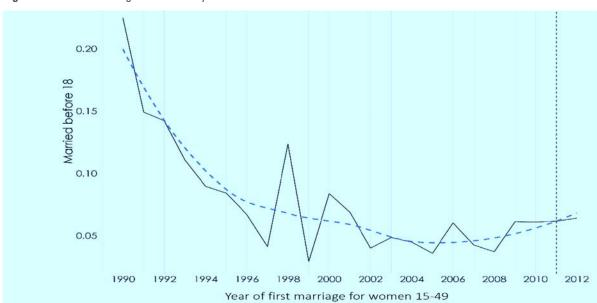


Figure 12. Child marriage trend in Libya 1990-2013

Source: Authors' calculations based on PAPFAM 2007 and 2014. Note: No violence region = Tubruk, Derna El-Jabal, El-Akhdar, Ajdabya, Sert/Jafra, Sebha/El-Shate, Tarhuna, Tripoli and El-Jabal El-Gharbi; Low violence = Zwara, Murzuk, Wadi El-Hayat, Musrata and Qasr Ben-Ghesheer; Medium violence = Ben-Ghazi and El-Wahat/El-Kufra; High violence = El-Merqab, Jfara and Zwara.

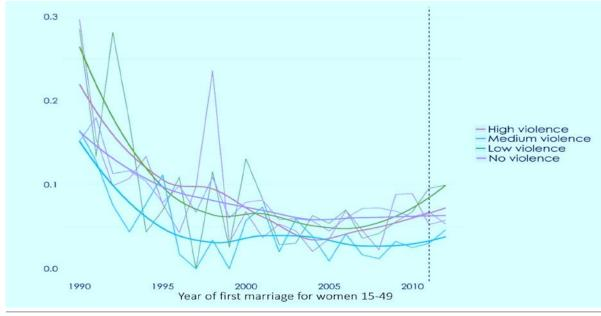


Figure 13. Child marriage trend by cluster in Libya 1990-2013

Source: Authors' calculations based on PAPFAM 2007 and 2014. Note: No violence region = Tubruk, Derna El-Jabal, El-Akhdar, Ajdabya, Sert/Jafra, Sebha/El-Shate, Tarhuna, Tripoli and El-Jabal El-Gharbi; Low violence = Zwara, Murzuk, Wadi El-Hayat, Musrata and Qasr Ben-Ghesheer; Medium violence = Ben-Ghazi and El-Wahat/El-Kufra; High violence = El-Merqab, Jfara and Zwara.

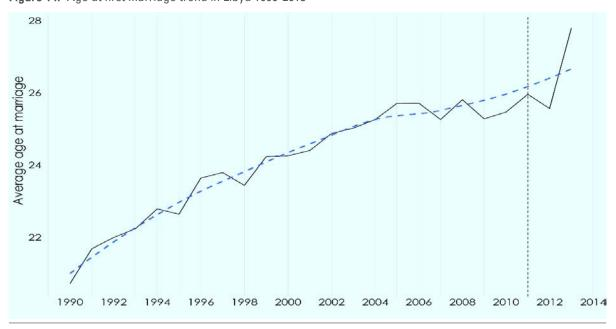


Figure 14. Age at first marriage trend in Libya 1990-2013

Source: Authors' calculations based on PAPFAM 2007 and 2014. Note: No violence region = Tubruk, Derna El-Jabal, El-Akhdar, Ajdabya, Sert/Jafra, Sebha/El-Shate, Tarhuna, Tripoli and El-Jabal El-Gharbi; Low violence = Zwara, Murzuk, Wadi El-Hayat, Musrata and Qasr Ben-Ghesheer; Medium violence = Ben-Ghazi and El-Wahat/El-Kufra; High violence = El-Merqab, Jfara and Zwara.

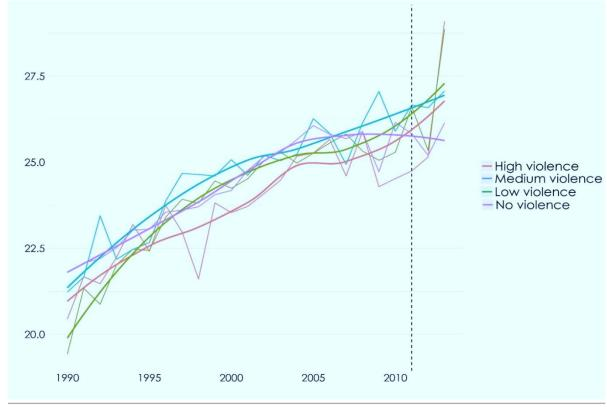


Figure 15. Age at first marriage trend by cluster in Libya 1990-2013

Source: Authors' calculations based on PAPFAM 2007 and 2014. Note: No violence region = Tubruk, Derna El-Jabal, El-Akhdar, Ajdabya, Sert/Jafra, Sebha/El-Shate, Tarhuna, Tripoli and El-Jabal El-Gharbi; Low violence = Zwara, Murzuk, Wadi El-Hayat, Musrata and Qasr Ben-Ghesheer; Medium violence = Ben-Ghazi and El-Wahat/El-Kufra; High violence = El-Mergab, Jfara and Zwara.

However, it is promising that the institutionalization and enforcement of the law radically changed the culture and practice of child marriage over the past 30 years. While the conflict has severely intensified since 2014, no additional survey data has been collected to assess if exposure to conflict has had impacted the rate of child marriage in Libya, though anecdotal evidence claims so.

D. Child marriage in Yemen

Even before the conflict, Yemen faced widespread poverty, food insecurity and

environmental degradation. Conflict has compounded the existing predicament of poverty and generated a dramatic humanitarian crisis.

Moreover, Yemen has one of the highest prevalence of child marriage in the Arab region, only surpassed by Mauritania, Somalia and the Sudan. 84 The practice of child marriage in Yemen is viewed as a sociocultural norm; however, it is driven by gender inequality and systematic discrimination against girls. The practice is widespread across all regions, as the country does not recognize a minimum age of marriage.

The trend in child marriage is calculated using data from the MICS 2006 and DHS 2013. Additionally, using the data from UCDP GED, the data is clustered into four violence level categories.⁸⁵ Figure 16 shows that the trend in child marriage has been declining since 1990, when about 74 per cent of marriages occurred before the age of 18, to about 60 per cent in 2012.

Exposure to violence and the degradation of the state have severely increased the risk of child

marriage for girls in Yemen. The violence has dramatically surged since 2015 followed by a state of institutional chaos. Figure 17 depicts child marriage by violence cluster. While the trend has been steadily declining since 1990, it appears to be changing in more violent governorates.

Similarly, figure 18 shows the trends in age at first marriage. This figure also suggests a worrying pattern, showing a deceleration of an upward trend in age at first marriage after 2011.

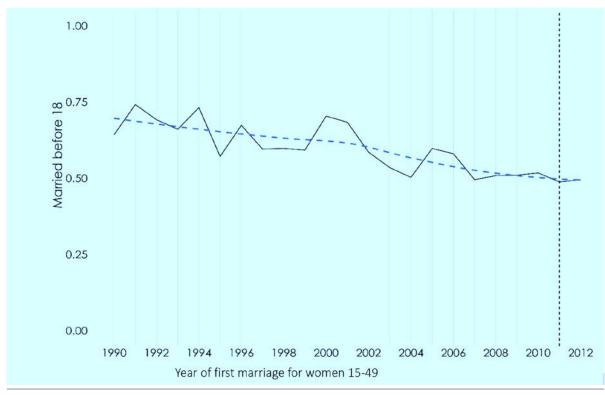


Figure 16. Child marriage trend in Yemen 1990-2012

Source: Authors' calculations based on MICS 2006 and DHS 2013. Note: Low violence = lbb, Taiz, Al-Jawf, Hajjah, Al-Hodiehah, Dhamar, Sadah, Sanaa, Aden, Lahj, Al-Mhweit, Al-Mhrah, Amran, Aldhalae and Reimah; Medium violence = Sanaa City, Al-Baidha, Hadramout, Shabwah and Mareb; High violence = Abyan.

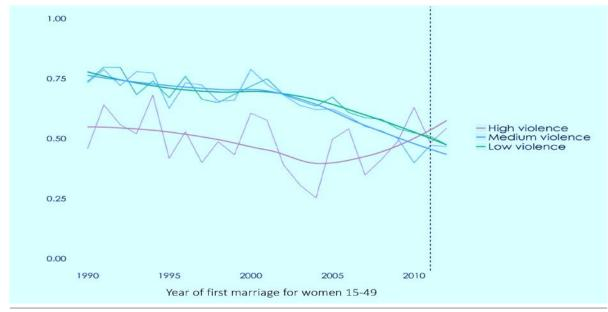


Figure 17. Child marriage trend by cluster in Yemen 1990-2012

Source: Authors' calculations based on MICS 2006 and DHS 2013. Note: Low violence = lbb, Taiz, Al-Jawf, Hajjah, Al-Hodiehah, Dhamar, Sadah, Sanaa, Aden, Lahj, Al-Mhweit, Al-Mhrah, Amran, Aldhalae and Reimah; Medium violence = Sanaa City, Al-Baidha, Hadramout, Shabwah and Mareb; High violence = Abyan.

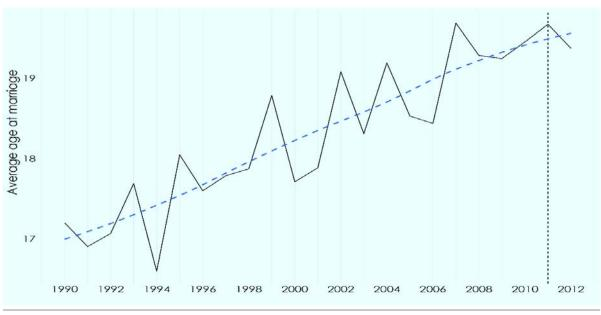


Figure 18. Age at first marriage trend in Yemen 1990-2012

Source: Authors' calculations based on MICS 2006 and DHS 2013. Note: Low violence = Ibb, Taiz, Al-Jawf, Hajjah, Al-Hodiehah, Dhamar, Sadah, Sanaa, Aden, Lahj, Al-Mhweit, Al-Mhrah, Amran, Aldhalae and Reimah; Medium violence = Sanaa City, Al-Baidha, Hadramout, Shabwah and Mareb; High violence = Abyan.

Figure 19 further confirms the assumption that violence is the driving force behind these changing patterns, as the national trends are driving the trends in the highest violent governorates, where the age at first marriage has been declining since 2006.

To date, no additional survey data has been collected in Yemen to assess if the surge in violence is changing the trends of child marriage and age at first marriage, but the suggestive evidence presented here is extremely worrisome for a country with already alarming levels of child marriage.

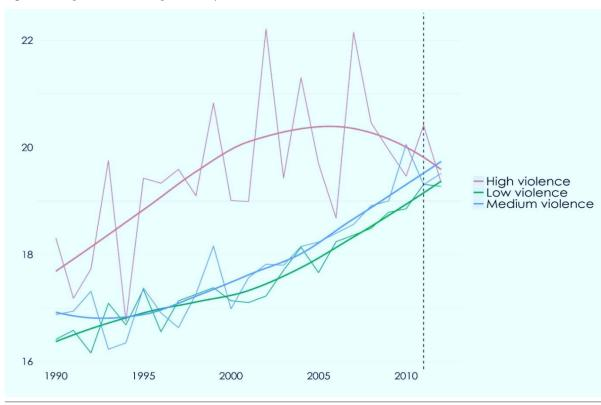


Figure 19. Age at first marriage trend by cluster in Yemen 1990-2012

Source: Authors' calculations based on MICS 2006 and DHS 2013. Note: Low violence = lbb, Taiz, Al-Jawf, Hajjah, Al-Hodiehah, Dhamar, Sadah, Sanaa, Aden, Lahj, Al-Mhweit, Al-Mhrah, Amran, Aldhalae and Reimah; Medium violence = Sanaa City, Al-Baidha, Hadramout, Shabwah and Mareb; High violence = Abyan.

7. Total Fertility Trends and Age-specific Fertility Trends





7. Total Fertility Trends and Age-specific Fertility Trends

This report calculates the TFR for women aged 15-39 for all available surveys in Iraq, Libya and Yemen. Estimates from the analyses cover the period 1996-2017. The reason for this time period is that the oldest women whose birth histories were collected in these surveys were aged 49 at the date of the interview and were therefore aged 39 ten years earlier.⁸⁶

The computation of period age-specific fertility rates requires counting events and measuring exposure in age groups for a defined period. These rates are usually computed by five-year age groups (between exact ages) for the three years preceding the survey.⁸⁷

2
2
2
1996 1998 2000 2002 2004 2006 2008 2010 2012 2014 2016
Year
— MICS 2006 — MICS 2011 — MICS 2018

Figure 20. Total fertility rate

Source: ESCWA calculations based on data from Iraq MICS 2006, MICS 2011 and MICS 2018 household surveys.

A. Total fertility trends and age-specific fertility trends in Iraq, 1996-2017

Figure 20 shows the trend in TFR for women aged 15-39 in Iraq from 1996-2017. These rates were computed using three different waves of the Iraq MICS conducted in 2006, 2011 and 2018.88 Following the United States-led invasion in March 2003, there was a moderate increase in the total fertility rate up until 2006; it then plateaus from 2007-2010 and declines after 2010. To understand the increase in fertility, we proceed by decomposing the rates into age-specific fertility rates shown on figure 21. The decomposition allows identifying which age cohort experienced the largest change in fertility over the 1996-2017 period. Figure 21 displays the trends in agespecific fertility rates (ASFR) for the women aged 15-19, 20-24, 25-29, 30-34 and 35-39 years. The data reveals a large increase in age specific fertility rates after 2003 for the cohorts 15-19 and 20-24 years, while the age specific fertility rate

declined or flattened for the other older cohorts of women. Data from the 2018 MICS survey reveals a declining trend in fertility for women of all age cohorts after 2011. While the confidence intervals of the 2011 and 2018 survey overlap for older cohorts, the ASFR appears to be much higher for the 15-19 and 20-24 age cohorts in the 2018 survey for the years of overlap.⁸⁹

Figure 22 shows the change in the agespecific fertility rates relative to the year 1997. By comparing the different trends indexed changes, it becomes clearer that the younger women are the ones who experienced the largest percentage increase in fertility between the years of 2003 and 2010. This large increase is confirmed by Cetorelli (2014) who further asserts that the increase in fertility for women 15-19 in this period in Iraq was unprecedented, and mostly driven by an increase in child marriage observed after 2003. The age specific fertility rate for the cohorts 15-19 and 20-24 increased by 26 per cent and 33 per cent, respectively.

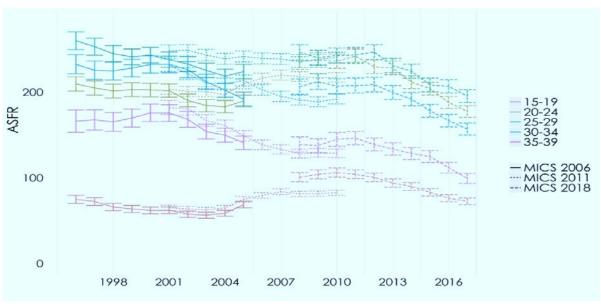


Figure 21. Age-specific fertility rate 1997-2017

Source: ESCWA calculations based on data from Iraq MICS 2006, MICS 2011 and MICS 2018 household surveys.

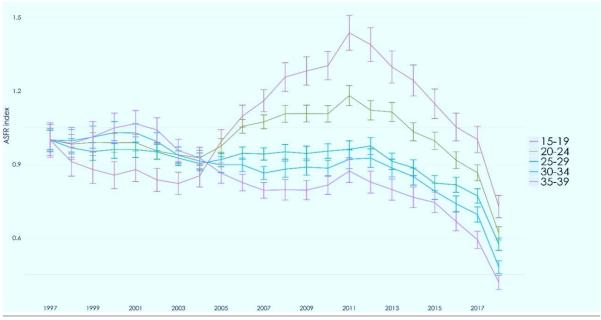


Figure 22. Age-specific fertility rate, indexed 1997-2017

Source: ESCWA calculations based on data from Iraq MICS 2006, MICS 2011 and MICS 2018 household surveys.

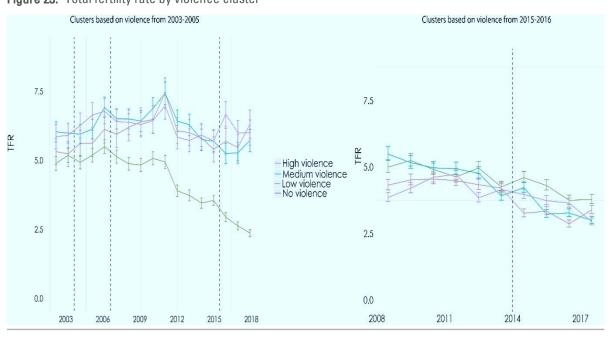


Figure 23. Total fertility rate by violence cluster

Notably, after 2010 there is a marked decline in fertility trends for all age cohorts. Yet, while cohorts 20-39 observed a significantly lower fertility level in 2017 compared to 1997, the youngest aged cohort only returned to the 1997 levels of fertility.

When we divide the data by violence clusters, we observe that fertility declines after 2010 for all regions.

Figure 23A shows the age-specific fertility rates from 2008-2018 for no violence governorates. The figure suggests that after 2015, the ASFR continued to decline for the older age cohorts

while remaining constant for the youngest cohort 15-19.

Figure 23B shows the age specific fertility rates from 2008-2018 for low violence governorates. The figure suggests that after 2015, all ASFR followed a declining trend.

Figure 23C shows the age-specific fertility rates from 2008-2018 for medium violence governorates. The figure suggests that after 2015, all ASFR followed a declining trend, but more marked for cohorts 20-24, 25-29 and 30-34. The trend for the 15-19 as well as the 35-39 cohort fell less markedly.

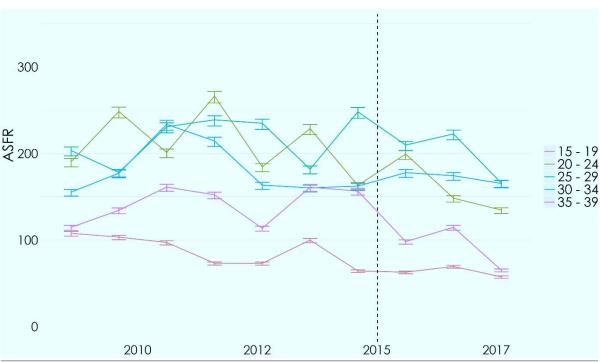


Figure 23.A Age-specific fertility in no violence governorates

Source: Authors' calculations based on MICS 2006, 2011 and 2018. Note: No violence region = Dohuk, Sulaymaniyah, and Missan; Low violence = Erbil, Karbala, Wasit, Najaf, Al-Qadisiya, Thi-Qar, Basr; Medium violence = Kirkuk, Diyala, Al-Anbar, Babil, Salahaddin; High violence = Ninewa and Baghdad.

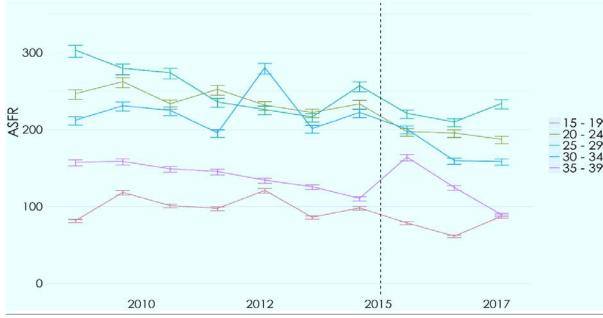


Figure 23.B Age-specific fertility in low violence governorates

Source: Authors' calculations based on MICS 2006, 2011 and 2018. Note: No violence region = Dohuk, Sulaymaniyah, and Missan; Low violence = Erbil, Karbala, Wasit, Najaf, Al-Qadisiya, Thi-Qar, Basra; Medium violence = Kirkuk, Diyala, Al-Anbar, Babil, Salahaddin; High violence = Ninewa and Baghdad.

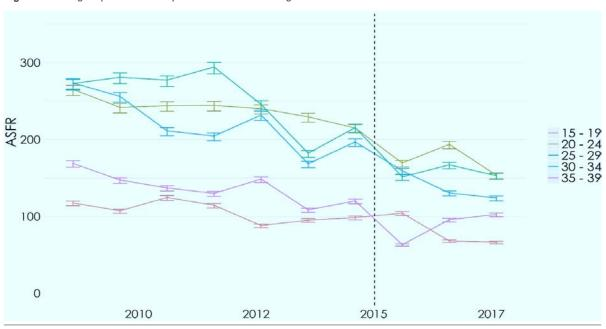


Figure 23.C Age-specific fertility in medium violence governorates

Source: Authors' calculations based on MICS 2006, 2011 and 2018. Note: No violence region = Dohuk, Sulaymaniyah, and Missan; Low violence = Erbil, Karbala, Wasit, Najaf, Al-Qadisiya, Thi-Qar, Basra; Medium violence = Kirkuk, Diyala, Al-Anbar, Babil, Salahaddin; High violence = Ninewa and Baghdad.

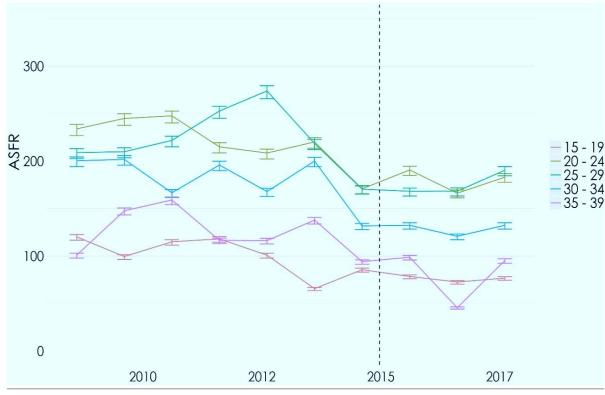


Figure 23.D Age-specific fertility in high violence governorates

Source: Authors' calculations based on MICS 2006, 2011 and 2018. Note: No violence region = Dohuk, Sulaymaniyah, and Missan; Low violence = Erbil, Karbala, Wasit, Najaf, Al-Qadisiya, Thi-Qar, Basra; Medium violence = Kirkuk, Diyala, Al-Anbar, Babil, Salahaddin; High violence = Ninewa and Baghdad.

Figure 23D shows the age-specific fertility rates from 2008-2018 for medium violence governorates. The figure suggests that after 2015, all ASFR remained fairly constant for all age cohorts, after experiencing a declining trend from 2008-2015.

Interestingly, following the increase in violence experienced in 2015, fertility does not appear to be on the rise, even if we observe an increase in child marriage in this same period. In this period, it appears simultaneously that child marriage was on the rise while fertility was on the decline.

B. Total fertility trends and age specific fertility trends in Libya, 1996-2013

Figure 24 shows the trend in TFR for Libyan women between 15-39, computed using the PAPFAM 2007 and 2014 household surveys. The figure shows a marked increase in total fertility rate going from 2.8 in 2007 to 3.2 in 2014. Further inspection of the data suggested by looking at the ASFR demonstrates that higher fertility rates of women aged between 20-24, 25-29, 30-34 are driving this trend, as illustrated in figure 25.

The data confirms that fertility was increasing for all cohorts of women; however, the highest absolute increase was observed in the women age 20-24 and 25-29. Indeed, the fertility rate of the women aged between 20-24 increased from 73.7 births per 1,000 women in 2007 to 80 births per 1,000 women in 2014, a non-negligible 10 per cent increase. The cohort of women between 25-29 showed an increase from 157.1 births per 1,000 women to 182.9 births per 1,000 in 2014, an increase of 16 per cent.

Figure 26 shows the relative change in the age-specific fertility rate of Libyan women indexed at 1997. From this figure it is indeed clear that the largest increase in fertility rates happened to women aged 20-24 and 30-34. It is worth mentioning that in relative terms, the youngest cohort of women aged 15-19 also experienced a very large increase in their fertility; however, the absolute value of the change is small as it changes from seven births per 1,000 to 10 births per 1,000 women.

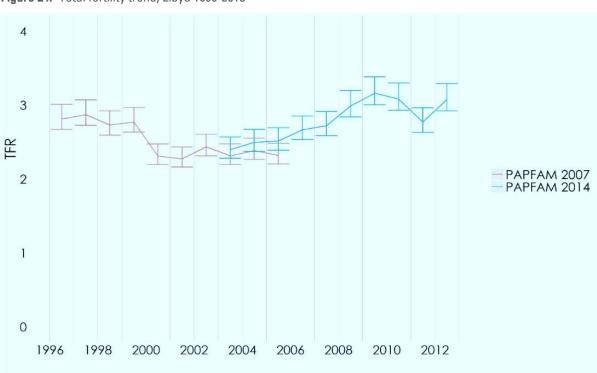


Figure 24. Total fertility trend, Libya 1996-2013

Source: ESCWA calculations based on data from Libya PAPFAM 2007 and PAPFAM 2014 household surveys.

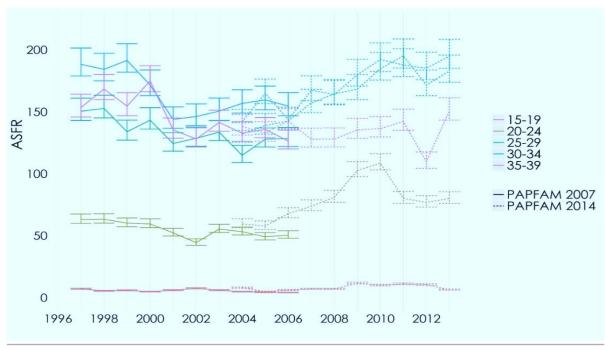


Figure 25. Age-specific fertility rate, Libya 1996-2013

Source: ESCWA calculations based on data from Libya PAPFAM 2007 and PAPFAM 2014 household surveys.

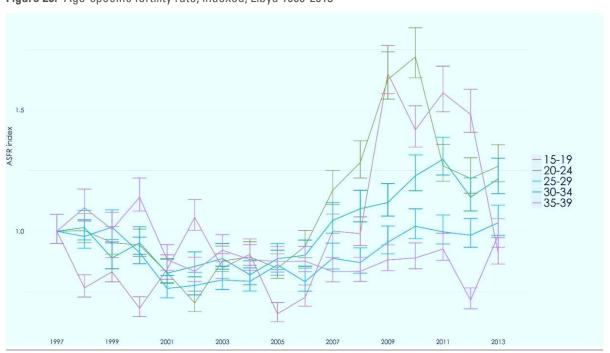


Figure 26. Age-specific fertility rate, indexed, Libya 1996-2013

Source: ESCWA calculations based on data from Libya PAPFAM 2007and PAPFAM 2014 household surveys.

C. Total fertility trends and age specific fertility trends in Yemen, 2004-2013

The 2013 Yemen DHS was used to compute the trend in TFR for women aged between 15 and 39, as shown above in figure 27. The total fertility rate for Yemen is 4.4 children per woman, a large decrease since 1997, when the rate was 6.5 children per woman. Fertility has fallen steadily among women in all age groups over the past two decades. Substantial declines in age-specific fertility rates were observed from the period 10 years before the survey. 90 Figure 27 shows that a steady decline in total fertility rates appears to have flattened after 2008.

Figure 28 shows the ASFR for Yemeni women aged between 15 and 39 years. The trends

are stable with little fluctuation, similar to the one observed in the total fertility trend. However, further inspection of the data reveals that the youngest age cohort 15-19 experienced the largest decline in fertility in the period 2006-2008, as shown in figure 29.

Additionally, it is worth noting that fertility trends of the three youngest cohorts aged 15-19, 20-24 and 25-29 appear to have increased in 2009, and then flattened. Age specific fertility trends of older cohorts 30-34 and 35-39 level after 2008. Figure 29 shows the relative change in the ASFR of Yemeni women indexed at 1997. The figure confirms that the largest relative decline in fertility rates happened to the youngest cohort of women aged 15-19.

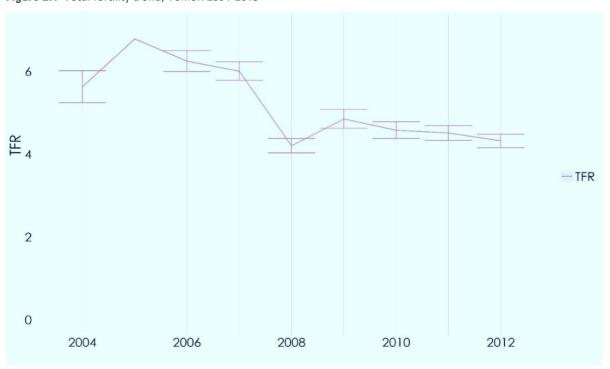


Figure 27. Total fertility trend, Yemen 2004-2013

Source: ESCWA calculations based on data from Yemen DHS 2013.

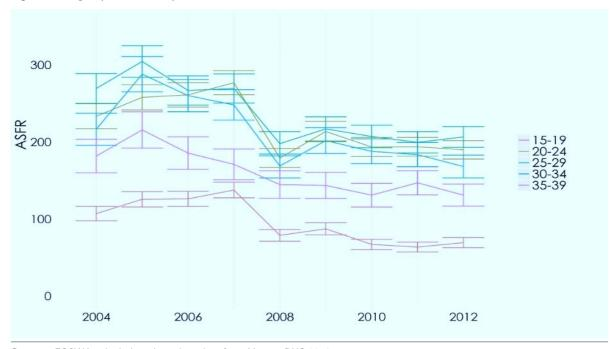


Figure 28. Age-specific fertility rate, Yemen 2004-2013

Source: ESCWA calculations based on data from Yemen DHS 2013.

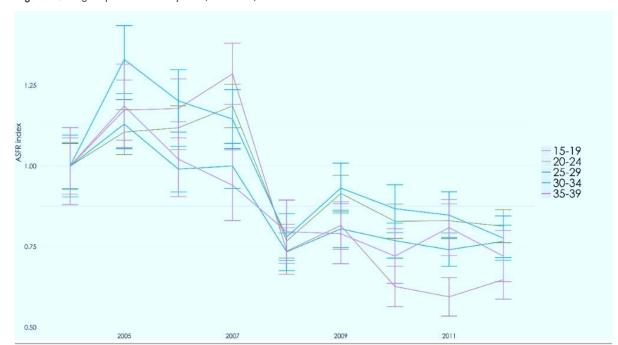


Figure 29. Age-specific fertility rate, indexed, Yemen 2004-2013

Source: ESCWA calculations based on data from Yemen DHS 2013.

8. Concluding Remarks and Discussion





8. Concluding Remarks and Discussion

This report develops a framework to understand how exposure to conflict may be detrimental to human development. Conflict erodes human capital, health and lifelong economic productivity for numerous individuals. This study focuses on child marriage and adolescent fertility, which have a disproportionate impact on women and girls, and lead to intergenerational poverty.

Child marriage is linked to life cycle deprivation; positively associated with poverty; high birth and death rates; lower overall levels of education, lower health-care access and lower employment rates for women. Moreover, pregnancy-related deaths are known to be a leading cause of mortality for both married and unmarried girls between the ages of 15 and 19.91

This report considers the growing adversities faced by young women in conflict-afflicted countries across the Arab region because younger girls are increasingly exposed to disadvantage caused by exposure to violence in their communities, and the heightened perceptions of insecurity.

In these settings public policies play a key role in mitigating adversities. The conflicts in Iraq, Libya and Yemen have put countless girls and young women at the risk of poverty and disadvantage by eroding human development, in turn making the transmission of poverty from one generation to the next more probable.

There are several policy recommendations that follow from our theoretical and analytical

findings. Mitigating the marginalization of girls living in conflict settings across the region requires strong policy actions by national governments and the international community. Even in conflict-affected settings, strong institutional practices can lessen adversities. Such is the case of Libya, where the personal status law set the minimum age of marriage at age 20 for women and men alike. Not only the stipulation of the law but its enforcement broke with centuries of this traditional practice and effectively almost eliminated child marriage in a matter of decades. Moreover, fertility trends also corroborate these positive trends as adolescent pregnancy is negligible in Libya. However, there are some worrying signs that the local state of internal conflict and rampant violence, may be empowering extremist factions to embrace detrimental practices.

Iraq and Yemen could follow suit by adopting similar legislation and enforcement to protect girls against child marriage and adolescent pregnancy. The evidence suggests some worrying trends for both Irag and Yemen, where the intensification of violence has led to a higher likelihood of child marriage and adolescent pregnancy. These countries could start by establishing a minimum age of 18 for marriage for boys and girls, as outlined by the United Nations. Moreover, these countries should undertake legislative reforms that allow ratifying and implementing international human rights treaties that advance the rights of women and children, including CEDAW and the CRC, as well as the removal of reservations to CEDAW to

ensure its effectiveness in protecting and promoting the rights of women and girls.

Furthermore, these countries should amend discriminatory provisions in personal status codes by:⁹²

- (a) Setting a minimum age for marriage at 18
 for males and females alike and eliminating
 or limiting legal parameters for exceptions
 that allow girls and boys under the legal age
 to marry;
- (b) Establishing penalties, such as jail terms or fines, for any person who facilitates the marriage of children;
- (c) Adopting and enforcing laws to combat sexual and gender-based violence;
- (d) Providing capacity-building trainings targeted at judges to clarify the interpretation of the law, as well establishing penalties for judges that act with discretionary power;
- (e) Simplifying legal procedures to file for divorce and ensuring that minors who are married have the right to divorce;
- (f) Strictly enforcing birth and marriage registration through an official registry;
- (g) Advocating for norms change to go hand-inhand with legal reform, etc. – this would entail working with leaders/influencers,

religious leaders, families, youth, girls and others on cultivating more gender equal norms, investing in young girls, and developing positive coping mechanisms.

Furthermore, Iraq, Libya and Yemen as well as other countries directly or indirectly touched by conflict across the region, ought to start recognizing that the largest costs of violence are the costs on human development. To adequately prevent and alleviate the marginalization of young women:

- (a) Efforts must be taken to increase girls' access to education must be strengthened, by setting policies in place to encourage enrolment, and permanence through secondary, as well as policies deterring school dropouts;
- (b) Efforts must be taken to increase access to physical and psychological health services for school aged girls and boys;
- (c) Efforts must be taken to increase awareness of, and access to reproductive health services, for school-aged girls and boys.

Investing in the health and education of girls is indisputably the best way of ending the intergeneration transmission of disadvantage in conflict settings a beyond.

Appendix

Data and Methodology

The present report measures the correlation between armed conflict and child marriage and adolescent fertility in Iraq, Libya and Yemen. This report provides a descriptive analysis on the effects of exposure to conflict on child marriage and adolescent fertility. For such purpose we use two sources of data. First, the report draws from a series of a representative household surveys of the periods before and after the onset of conflict. Secondly, it relies on georeferenced data on conflict incidences. We then cluster the data by violence level and draw trends in child marriage and fertility over time. We also preform test for structural breaks, to understand when exposure to conflict has changed a demographic pattern.

Data Numerous studies have examined the relationship between armed conflict and development outcomes through aggregate, national-level data. 93 While that body of research provided valuable insights into the linkages between variables, it faced several limitations. Conflicts are frequently contained to limited geographical areas, or their intensity varies considerably from one territory to another within the same country, so the use of country-level data could mask and underestimate the effect on the population that is directly hit by the violence. Armed conflict and sustainable development have a complex association in which the cause-effect link flows in both directions, in addition to numerous factors that affect both variables and make it difficult to differentiate the separate effects. The statistical methodologies applied in such cross-country, nation-level studies can identify only the degree of correlation between conflict and development outcomes, without necessarily establishing causality. Finally, a close inspection of the data available shows that some of the macrolevel variables frequently considered (for example, child mortality or labour market outcomes) are not always observed but, rather, interpolated through estimates obtained from econometric models. While that can be effective in certain circumstances, a conflict could be disruptive enough to make the actual outcomes very different from the values forecasted by those models. The study of the causal effect on development outcomes requires richer, more detailed data.

One way to overcome some of the problems mentioned above is to rely on micro-level socioeconomic data, a type of data where the unit of observation is the individual or the household. It is typically collected through surveys applied to a representative sample of the population. The surveys typically cover several topics related to livelihoods and human development (including household composition, housing conditions, education levels, health status, nutrition and food

security indicators, and sources of income). The present section describes the type and sources of the data that inform the analysis.

A. Household surveys

The estimation methodology described below has important data requirements. It needs household surveys representative of the population at the subnational level before and after the armed conflict being studied. It also relies on different degrees of violence intensity per region, to compare those households that were directly impacted by conflict with those that were not. If different degrees of individual exposure to violence could be determined from the surveys, that information also would be used. The approach calls for surveys that measure the development outcomes of interest following established and comparable definitions. That type of information unfortunately is not available for all the countries in conflict within the Arab region. In most cases, only surveys prior to the armed conflict are available. Only Iraq and Yemen have enough household surveys required for the identification strategy. The analysis presented in the present report will be extended to other countries in future, when additional surveys become available.

Table A.1 presents the household surveys covered in the analysis. A total of five surveys were considered for Iraq. The three MICS for the years 2000, 2006 and 2011 (Waves 2, 3 and 4, respectively) are co-implemented by the United Nations Children's Fund (UNICEF) and conform to that institution's long-standing experience in developing statistical monitoring tools of the well-being of children and women. The two Iraq Household Socioeconomic Surveys (IHSES) for the years 2007 and 2012 belong to the World Bank's Living Standards Measurement Survey (LSMS) program. For Yemen, three surveys were used: MICS 2006 (Wave 3), the Household Budget Survey carried out in 2006, and the Demographic and Health Survey (DHS) of 2013, part of the DHS program implemented by the United States Agency for International Development (USAID). The most recent surveys for Libya and the Syrian Arab Republic are also included in the table, but they cover only the time prior to the start of the recent armed conflicts. They were included in the present study to describe the pre-conflict development situation in those countries.94 Those surveys were the main source of microlevel data about development outcomes over the different stages of the life cycle: infant mortality, child nutrition, educational indicators and labour-market outcomes. The surveys generally allowed the estimation of data disaggregated up to the governorate level. Further geographical precision was not allowed by the sampling methods employed.

The availability of survey data constrained the time coverage of the analysis. For Iraq, the MICS 2000 served as the main source of information for the pre-conflict period. The MICS 2006 and IHSES 2007 were carried out after the invasion and the first period of high conflict intensity, and as one of the deadliest phases of the conflict was starting. The MICS 2011 and IHSES 2012 were implemented after that phase had ended and during the least violent period of the conflict. The most recent wave of the conflict is covered by the MICS 2018.

For Libya, the National Survey on Family Health 2007 preceded the start of the conflict. The data collection for National Survey on Family Health 2014 took place after the 2010-2011 uprisings.

For Yemen, the Household Budget Survey (HBS) 2006 and MICS 2006 preceded the start of the conflict. The data collection for DHS 2013 took place after the first wave of the conflict and could be used as a source of information on the impact of the violence on the population, but only for this first wave.

Table A.1 Household surveys used in the analysis

Country	Survey name	Start of data collection	End of data collection	Number of households in sample	Number of individuals in sample	Agencies involved
	Multiple Indicator Cluster Survey (MICS)	Oct-00	Dec-00	13 211	99 478	UNICEF, Central Organization for Statistics and Information Technology, Council of Ministers, Planning Commission
Iraq	Multiple Indicator Cluster Survey (MICS)	Feb-06	Jun-06	18 136	116 106	UNICEF, Central Organization for Statistics and Information Technology, Kurdistan Regional Statistics Office, Ministry of Health
	Household Socioeconomic Survey	Feb-06	Dec-07	17 822	127 189	World Bank, Central Organization for Statistics and Information Technology, Kurdistan Regional Statistics Office
	Multiple Indicator Cluster Survey (MICS)	Feb-11	May-11	36 592	238 327	UNICEF, Central Organization for Statistics and Information Technology, Kurdistan Regional Statistics Office, Ministry of Health
	Household Socioeconomic Survey	Jan-12	Jan-13	25 146	176 042	Central Organization for Statistics and Information Technology, Kurdistan Regional Statistics Office, Ministry of Planning, Living Conditions Statistics Directorate

Country	Survey name	Start of data collection	End of data collection	Number of households in sample	Number of individuals in sample	Agencies involved
	Multiple Indicator Cluster Survey (MICS)	Mar-18	May-18	20 521	70 178	UNICEF, Central Organization for Statistics and Information Technology, Kurdistan Regional Statistics Office, Ministry of Health
Libra	National Survey on Family Health	May-07	Oct-07	18 629	118 183	League of Arab States – Pan Arab Project for Family Health (PAPFAM), National Centre of Disease Control, Ministry of Health, others
Libya	National Survey on Family Health ^a	Jan-14	Mar-14	18 579	101 872	League of Arab States – Pan Arab Project for Family Health (PAPFAM), Bureau of Statistics and Census, National Centre of Disease Control, others
	Multiple Indicator Cluster Survey (MICS)	Aug-06	Sep-06	3 586	26 082	UNICEF, Ministry of Public Health and Population, League of Arab States – Pan-Arab Project for Family Health (PAPFAM)
Yemen	Household Budget Survey (HBS)	Apr-05	Mar-06	13 136	98 941	UNDP, World Bank, Central Statistical Organization
	Demographic and Health Survey (DHS)	Jan-13	Dec-13	17 351	120 923	Central Statistical Organization, Ministry of Public Health and Population

Source: ESCWA.

The 2014 wave of the National Survey on Family Health for Libya appears to be problematic for some indicators, and these poor responses lead to low data quality. Specifically, school attendance showed a straight line and pattern of responses indicating that the data may not represent the respondent's actual situation. Moreover, similar problems are observed for anthropometric information collected in the survey.

B. Data for the intensity of armed conflict

In addition to household surveys, the estimation methodology required a measure of conflict intensity. However, in parallel to the problems described above for macro-level data, country-level measures of conflict (such as the total number of battle-related deaths) were insufficient. What was needed was an indicator that provided information on the intensity of violence with a higher geographical and temporal precision.

There were several other options available in the literature, although not all of them provided the coverage required for the present study. The most widely known database is the Georeferenced Event Dataset (GED) produced by the Uppsala Conflict Data Program (UCDP). ⁹⁵ This is a database with violent events as the unit of observation. A violent event is broadly defined as an "incident where armed force was used by an organized actor against another organized actor, or against civilians, resulting in at least 1 direct death at a specific location and a specific date". ⁹⁶ It covers events from 1989 to 2017 (in its current version 18.1) and is linked to the other databases produced by the institute, including the well-established Armed Conflict Dataset of UCDP and the Peace Research Institute Oslo (PRIO). Each event is accompanied by information on the actors involved, the type of incident, the geographical location, and an estimate of deaths caused by the incident.

For the present study, the GED was the main source of data on armed conflict because of its broad definition, the precise geographical information that enabled calculation of measures of conflict intensity at the subnational level, and the extensive information that it provided for each event.⁹⁷

C. Methodology

1. Violence Clusters

We used an iterative clustering procedure that partition the governorates into four groups. or clusters according to the violence level. The procedure begins with four initial group centres. Observations are assigned to the group with the closest centre. The mean or median of the observations assigned to each of the groups is computed, and the process is repeated. These steps continue until all observations remain in the same group from the previous iteration. To avoid endless loops, an observation will be reassigned to a different group only if it is closer to the other group centre. For a tied distance between an observation and two or more group centres, the observation is assigned to its current group if that is one of the closest and to the lowest numbered group otherwise.⁹⁸

Table A.2 Iraq violence clusters

	2003-2004	2015-2016
Governorate	Cluster	Cluster
Baghdad	High violence	Medium violence
Ninewa	High violence	High violence
Anbar	High violence	High violence
Kirkuk Medium violence		Medium violence
Diala	Medium violence	Low Violence
Sulaimaniya	Low violence	No violence
Wasit	Low violence	No violence
Qadisyah	Low violence	No violence
Misan	Low violence	No violence
Salahaddin	Low violence	Medium violence
Duhok	Low violence	Low Violence
Muthana	Low violence	Low Violence
Thi-qar	Low violence	Low Violence
Erbil	No violence	No violence
Najaf	No violence	No violence
Babil	No violence	Low Violence
Karbalah	No violence	Low Violence
Basrah	No violence	Low Violence

Source: ESCWA, Emerging and Conflict-related Issues (ECRI) Division calculations based on UCDP GED data.

Table A.3 Libya violence clusters 2011-2014

Governorate	Cluster
El-Merqab	High violence
Jfara	High violence
Zwara	High violence
Ben-Ghazi	Medium violence
El-Wahat/El-Kufra	Medium violence
Murzuk	Low violence
Wadi El-Hayat	Low violence
Musrata	Low violence
Qasr Ben-Ghesheer	Low violence
Tubruk	No violence

Governorate	Cluster
Derna	No violence
El-Jabal El-Akhdar	No violence
El-Marj	No violence
Ajdabya	No violence
Sert/Jafra	No violence
Sebha/El-Shate	No violence
Tarhuna	No violence
Tripoli	No violence
El-Zawya	No violence
El-Jabal El-Gharbi	No violence
Nalut	No violence

Source: ESCWA – ECRI calculations based on UCDP GED data.

Table A.4 Yemen violence clusters 2011-2013

Governorate	Cluster
Abyan	High Violence
Sanaa City	Medium Violence
Al-Baidha	Medium Violence
Hadramout	Medium Violence
Shabwah	Medium Violence
Mareb	Medium Violence
lbb	Low Violence
Taiz	Low Violence
Al-Jawf	Low Violence
Hajjah	Low Violence
Al-Hodiedah Al-Hodiedah	Low Violence
Dhamar	Low Violence
Sadah	Low Violence
Sanaa	Low Violence
Aden	Low Violence
Lahj	Low Violence
Al-Mhweit	Low Violence
Al-Mhrah	Low Violence
Amran	Low Violence
Aldhalae	Low Violence
Reimah	Low Violence

Source: ESCWA – ECRI calculations based on UCDP GED data.

2. Testing for Structural Change

We are also concerned with methodological issues related to estimation, testing and computation in the context of structural changes in these linear trends. We carried out tests to test break dates for single equations without restrictions, using the Zivot-Andrews (1992) test (Baum, 2015); such test assumes the time of the break as an exogenous phenomenon. Zivot and Andrews propose a variation of Perron's original test in which they assume that the exact time of the breakpoint is unknown. Instead a data dependent algorithm is used to proxy Perron's subjective procedure to determine the break points.

Table A.5 Tests for structural break. Iraq 2003-2005

Test	Violence level	Break date	Indicator		
Zivot-Andrews unit root test	No violence	2002m7	Child marriage		
Zivot-Andrews unit root test	No violence	2002m12	Average age at marriage		
Gregory-Hansen Test for Cointegration with Regime Shifts	No violence	Child marriage	Test Statistic	Break point	Date
		ADF	-2.27	118	1999m11
		Zt	-2.01	63	1995m4
		Za	-13.73	63	1995m4
Zivot-Andrews unit root test	Low violence	2001m9	Child marriage		
Zivot-Andrews unit root test	Low violence	2001m12	Average age at marriage		
Gregory-Hansen Test for Cointegration with Regime Shifts	Low violence	Child marriage	Test Statistic	Break point	Date
		ADF	-2.29	163	2003m8
		Zt	-1.9	189	2005m10
		Za	-12.57	189	2005m10
Zivot-Andrews unit root test	Medium violence	2002m4	Child marriage		
Zivot-Andrews unit root test	Medium violence	2004m11	Average age at marriage		

Test	Violence level	Break date	Indicator		
Gregory-Hansen Test for Cointegration with Regime Shifts	Medium violence	Child marriage	Test Statistic	Break point	Date
		ADF	-2.41	185	2005m6
		Zt	-2	186	2005m7
		Za	-9.75	186	2005m7
Zivot-Andrews unit root test	High violence	2003m1	Child marriage		
Zivot-Andrews unit root test	High violence	2002m9	Average age at marriage		
Gregory-Hansen Test for Cointegration with Regime Shifts	High violence	Child marriage	Test Statistic	Break point	Date
		ADF	-2.35	200	2006m9
		Zt	-3.21	207	2007m4
		Za	-31.03	207	2007m4

Table A.6 Tests for structural break, Iraq 2015-2016

Test	Violence level	Break date	Indicator		
Zivot-Andrews unit root test	No violence	2012m11	Child marriage		
Zivot-Andrews unit root test	No violence	2012m12	Average age at marriage		
Gregory-Hansen Test for Cointegration with Regime Shifts	No violence	Child marriage	Test Statistic	Break point	Date
		ADF	-2.76	64	2015m5
		Zt	-2.54	64	2015m5
		Za	-10.46	64	2015m5
Zivot-Andrews unit root test	Low violence	2016m4	Child marriage		
Zivot-Andrews unit root test	Low violence	2017m1	Average age at marriage		

Test	Violence level	Break date	Indicator		
Gregory-Hansen Test for Cointegration with Regime Shifts	Low violence	Child marriage	Test Statistic	Break point	Date
		ADF	-2.37	60	2015m1
		Zt	-2.35	61	2015m2
		Za	-8.4	61	2015m2
Zivot-Andrews unit root test	Medium violence	2013m9	Child marriage		
Zivot-Andrews unit root test	Medium violence	2016m2	Average age at marriage		
Gregory-Hansen Test for Cointegration with Regime Shifts	Medium violence	Child marriage	Test Statistic	Break point	Date
		ADF	-2.14	73	2016m2
		Zt	-2.06	60	2015m1
		Za	-6.68	60	2015m1
Zivot-Andrews unit root test	High violence	2011m9	Child marriage		
Zivot-Andrews unit root test	High violence	2012m6	Average age at marriage		
Gregory-Hansen Test for Cointegration with Regime Shifts	High violence	Child marriage	Test Statistic	Break point	Date
		ADF	-2.04	61	2015m2
		Zt	-2.05	48	2014m1
		Za	-7.11	48	2014m1

Table A.7 Tests for structural break, Libya 2011-2014

Test	Violence level	Break date	Indicator		
Zivot-Andrews unit root test	No violence	1998m1	Child marriage		
Zivot-Andrews unit root test	No violence	2005m6	Average age at marriage		
Gregory-Hansen Test for Cointegration with Regime Shifts	No violence	Child marriage	Test Statistic	Break point	Date

Test	Violence level	Break date	Indicator		
		ADF	-2.21	198	2006m7
		Zt	-2.46	230	2009m3
		Za	-21.88	230	2009m3
Zivot-Andrews unit root test	Low violence	2008m5	Child marriage		
Zivot-Andrews unit root test	Low violence	2005m4	Average age at marriage		
Gregory-Hansen Test for Cointegration with Regime Shifts	Low violence	Child marriage	Test Statistic	Break point	Date
		ADF	-2.29	207	2007m4
		Zt	-2.14	231	2009m4
		Za	-16.65	231	2009m4
Zivot-Andrews unit root test	Medium violence	2003m3	Child marriage		
Zivot-Andrews unit root test	Medium violence	2009m7	Average age at marriage		
Gregory-Hansen Test for Cointegration with Regime Shifts	Medium violence	Child marriage	Test Statistic	Break point	Date
		ADF	-2.25	173	2004m6
		Zt	-1.89	177	2004m10
		Za	-8.95	177	2004m10
Zivot-Andrews unit root test	High violence	1995m6	Child marriage		
Zivot-Andrews unit root test	High violence	2009m7	Average age at marriage		
Gregory-Hansen Test for Cointegration with Regime Shifts	High violence	Child marriage	Test Statistic	Break point	Date
		ADF	-1.98	149	2002m6
		Zt	-1.79	210	2007m7
		Za	-9.25	210	2007m7

 Table A.8 Tests for structural break, Yemen 2011-2013

Test	Violence level	Break date	Indicator		
Zivot-Andrews unit root test	Low violence	2003m3	Child marriage		
Zivot-Andrews unit root test	Low violence	2002m2	Average age at marriage		
Gregory-Hansen Test for Cointegration with Regime Shifts	Low violence	Child marriage	Test Statistic	Break point	Date
		ADF	-2.89	127	2000m8
		Zt	-5.52	111	1999m4
		Za	-68.15	111	1999m4
Zivot-Andrews unit root test	Medium violence	2001m1	Child marriage		
Zivot-Andrews unit root test	Medium violence	2000m8	Average age at marriage		
Gregory-Hansen Test for Cointegration with Regime Shifts	Medium violence	Child marriage	Test Statistic	Break point	Date
		ADF	-2.16	144	2002m1
		Zt	-3.48	75	1996m4
		Za	-37.12	75	1996m4
Zivot-Andrews unit root test	High violence	1994m6	Child marriage		
Zivot-Andrews unit root test	High violence	2008m3	Average age at marriage		
Gregory-Hansen Test for Cointegration with Regime Shifts	High violence	Child marriage	Test Statistic	Break point	Date
		ADF	-2.22	153	2002m1 0
		Zt	-2.05	153	2002m1 0
		Za	-8.93	153	2002m1 0

Bibliography

- Akoush, Hussein and Ellen Ioanes (2018). 'I gave birth after my husband's death': Syrians who wed foreign fighters. *The Guardian*, 20 March. Available at https://www.theguardian.com/global-development/2018/mar/20/syrian-women-wed-foreign-fighters.
- Akresh Richard, Leonardo Lucchetti and Harsha Thirumurthy (2012). Wars and child health evidence from the Eritrean Ethiopian conflict. *Journal of Development Economics*, vol. 99, No. 2, pp. 330-340.
- Almond, Douglas, Janet Currie and Valentina Duque (2016). Childhood circumstances and adult outcomes: act II. *Journal of Economic Literature*, vol. 56, No. 4, pp. 1360-1446.
- Amnesty International (2020). The Devastating Impact of Child Marriage on Girls around the World. Available at https://www.amnestyusa.org/the-devastating-impact-of-child-marriage-on-girls-around-the-world/.
- Baum, Christopher (2015). ZANDREWS: Stata module to calculate Zivot-Andrews unit root test in presence of structural break. *EconPapers*. Available at https://econpapers.repec.org/software/bocbocode/s437301.htm.
- Becker, Gary S. (1981). A Treatise on the Family. Cambridge: Harvard University Press.
- Behrman, J.R., and others (2017). Intergenerational transmission of poverty and inequality: parental resources and schooling attainment and children's human capital in Ethiopia, India, Peru, and Vietnam. *Economic Development and Cultural Change*, vol. 65, No. 4, pp. 657-697.
- Black, Sandra E. and Paul J. Devereux (2010). *Recent Developments in Intergenerational Mobility*. NBER Working Paper No. 15889. Available at https://www.nber.org/papers/w15889.pdf.
- Blanc, Ann K. (2004). The role of conflict in the rapid fertility decline in Eritrea and prospects for the future. *Studies in Family Planning*, vol. 35, No. 4, pp. 236-245.
- Brown, R. (2018). The Mexican drug war and early-life health: the impact of violent crime on birth outcomes. *Demography*, vol. 55, No. 1, pp. 319-340.
- Buvinic, Mayra, and others (2013). *Violent Conflict and Gender Inequality: An Overview.* Policy Research working paper, No. 6371. Washington, DC: World Bank Group. Available at http://documents.worldbank.org/curated/en/270811468327340654/Violent-conflict-and-gender-inequality-an-overview.
- Callamachi, Rukhmini (2015). ISIS enshrines a theology of rape. *The New York Times*, 13 August. Available at https://www.nytimes.com/2015/08/14/world/middleeast/isis-enshrines-a-theology-of-rape.html.
- (2016). To maintain supply of sex slaves, ISIS pushes birth control. *The New York Times*, 12 March. Available at https://www.nytimes.com/2016/03/13/world/middleeast/to-maintain-supply-of-sex-slaves-isis-pushes-birth-control.html.
- Camacho, Adriana (2008). Stress and birth weight: evidence from terrorist attacks. *American Economic Association*, vol. 98, No. 2, pp. 511-515.
- Central Statistical Organization (CSO) [Iraq], and others (2019). *Iraq Multiple Indicator Cluster Survey (2018) Survey Findings Report.*Available at https://washdata.org/sites/default/files/documents/reports/2019-05/Iraq%20MICS%202018%20SFR.pdf.
- Cetorelli, Valeria (2014). The effect on fertility of the 2003-2011 war in Iraq. *Population and Development Review*, vol. 40, No. 4, pp. 581-604.

- Clifford, David (2009). Marriage and fertility change in post-Soviet Tajikistan. PhD Thesis, School of Social Sciences, University of Southampton, United Kingdom.
- Clifford, David, Jane Falkingham and Andrew Hinde (2010). Through civil war, food crisis and drought: trends in fertility and nuptiality in post-Soviet Tajikistan. *The European Journal of Population*, vol. 26, pp. 325-350.
- Cohn, Carol, ed. (2013). Women and Wars: Contested Histories, Uncertain Futures. Cambridge: Polity Press.
- Corak, Miles (2006). Do Poor Children become Poor Adults? Lessons from a Cross Country Comparison of Generational Earnings Mobility. IZA Discussion Paper No. 1993. Available at http://ftp.iza.org/dp1993.pdf.
- Croicu, Mihai, and Ralph Sundberg (2017). *UCDP Georeferenced Event Dataset Codebook Version 18.* Department of Peace and Conflict Research, Uppsala University. Available at https://ucdp.uu.se/downloads/ged/ged/181.pdf.
- Cunha, Flavio and James Heckman (2007). The technology of skill formation. American Economic Review, vol. 97, No. 2, pp. 31-47.
- Curlin, G.T., L.C. Chen and S.B. Hussein (1976). Demographic crisis: the impact of the Bangladeshi civil war (1971) on births and deaths in a rural area of Bangladesh. *Population Studies*, vol. 30, pp. 87-105.
- Currie, Janet and Douglas Almond (2011). Human capital development before age 5. In *Handbook of Labor Economics Volume 4, Part B*, David Card, Orley Ashenfelter, eds. Amsterdam: Elsevier, pp. 1315-1486.
- de Walque, Damien (2006). The socio-demographic legacy of the Khmer Rouge period in Cambodia. *Population Studies*, vol. 60, No. 2, pp. 223-231.
- Department of Peace and Conflict Research, Uppsala University (n.d.). *Definitions*. Available at https://www.pcr.uu.se/research/ucdp/definitions/.
- Duque, Valentina (2017). Early-life conditions and child development: evidence from a violent conflict. SSM Population and Health, vol. 3, pp. 121-131.
- Fargues, Philippe (2000). Protracted national conflict and fertility change: Palestinians and Israelis in the twentieth century. Population Development Review, vol. 26, No. 3, pp. 441-82.
- Gibril, Jazia, and Marwan Tashani (2019). Child marriage in Libya: ignored by society, unprotected by legislation. Legal Agenda, 5 July. Available at https://www.legal-agenda.com/en/article.php?id=5551.
- Girls Not Brides (n.d.). Atlas. Available at https://www.girlsnotbrides.org/where-does-it-happen/atlas/#/.
- Heuveline, Patrick, and Bunnak Poch (2007). The phoenix population: demographic crisis and rebound in Cambodia. *Demography*, vol. 44, No. 2, pp. 405-26.
- Hill, Amelia (2004). Revealed: the child brides who are forced to marry in Britain. *The Guardian*, 22 February. Available at https://www.theguardian.com/uk/2004/feb/22/ukcrime.gender.
- Human Rights Watch (HRW) (2017). *Iraq: Parliament Rejects Marriage for 8-Year-Old Girls*. Available at https://www.hrw.org/news/2017/12/17/iraq-parliament-rejects-marriage-8-year-old-girls.
- (2019). Human Rights Watch Submission to the Committee on the Elimination of All Forms of Discrimination Against Women on Iraq. 74th Pre-Sessional Working Group. Available at https://www.hrw.org/news/2019/03/05/human-rights-watch-submission-committee-elimination-all-forms-discrimination-0#_ftnref1.
- Jefferson, LaShawn R. (n.d.). In War as in Peace: Sexual Violence and Women's Status. Available at https://www.refworld.org/pdfid/402bac094.pdf.
- Kraehnert, Kati, and others (2019). The effects of conflict on fertility: evidence from the genocide in Rwanda. *Demography*, vol. 56, pp. 935-968.

- Khawaja, Marwan (2000). The recent rise in Palestinian fertility: permanent or transient? Population Studies, vol. 54, No. 3, pp. 331-46.
- Khawaja, Marwan and Sara Randall (2006). Intifada, Palestinian fertility and women's education. Genus, vol. 62, No. 1, pp. 21-51.
- Khawaja, Marwan, Shireen Assaf and Yara Jarallah (2009). The transition to lower fertility in the west Bank and Gaza Strip: evidence from recent surveys. *Journal of Population Research*, vol. 26, pp. 153-174.
- Leon, Gianmarco (2012). Civil conflict and human capital accumulation the long-term effects of political violence in Peru. *Journal of Human Resources*, vol. 47, No. 4, pp. 991-1022.
- Mason, Richard O. (1986). Four ethical issues of the information age. MIS Quarterly, vol. 10, No. 1, pp. 5-12.
- Ministry of Public Health and Population-MOPHP/Yemen and others (2015). Yemen National Health and Demographic Survey 2013. Rockville, Maryland, USA: MOPHP, CSO, PAPFAM, and ICF International. Available at https://dhsprogram.com/pubs/pdf/FR296/FR296.pdf.
- Moussa, Tamara (2018). Four Years On: Yezidi Women's Struggles Continue. Available at https://www.amnesty.org/en/latest/campaigns/2018/08/four-years-on-yezidi-women-struggles-continue/.
- Neal, Sarah, Nicole Stone and Roger Ingham (2016). The impact of armed conflict on adolescent transitions: a systematic review of quantitative research on age of sexual debut, first marriage and first birth in young women under the age of 20 years. *BMC Public Health*, vol. 16, No. 225. Available at https://bmcpublichealth.biomedcentral.com/articles/10.1186/s12889-016-2868-5#Decs.
- Nobles, Jenna, Elizabeth Frankenberg and Duncan Thomas (2015). The effects of mortality on fertility: population dynamics after a natural disaster. *Demography*, vol. 52, No. 1, pp. 15-38.
- Randall, Sara (2005). The demographic consequences of conflict, exile and repatriation: a case study of Malian Tuareg. *European Journal of Population*, vol. 21, pp. 291-320.
- Rashad, Hoda (2015). The tempo and intensity of marriage in the Arab region: key challenges and their implications. *DIFI Family Research and Proceedings*, vol. 2. Available at https://www.qscience.com/content/journals/10.5339/difi.2015.2.
- Rashad, Hoda, Magued Osman and Farzaneh Roudi-Fahimi (2005). *Marriage in the Arab World*. Population Reference Bureau. Available at https://www.prb.org/wp-content/uploads/2005/12/MarriageInArabWorld Eng.pdf.
- Reilly, Niamh (2009). Women's Human Rights: Seeking Justice in a Globalizing Age. Cambridge: Polity Press.
- Rosenzweig, Mark and T. Schultz (1989). Schooling, information and nonmarket productivity: contraceptive use and its effectiveness. *International Economic Review*, vol. 30, No. 2, pp. 457-477.
- Rutstein, Shea Oscar and Guillermo Rojas (2006). *Guide to DHS Statistics: Demographic and Health Surveys Methodology.* United States Agency for International Development (USAID). Available at https://dhsprogram.com/pubs/pdf/DHSG1/Guide to DHS Statistics 290ct2012 DHSG1.pdf.
- Saieh, Alexandra (2019). Barriers from Birth: Undocumented Children in Iraq Sentenced to a Life on the Margins. Norwegian Refugee Council. Available at https://www.nrc.no/globalassets/pdf/reports/iraq/barriers-from-birth/barriers-from-birth-med-pages.pdf.
- Save the Children (2014). Too Young to Wed: The Growing Problem of Child Marriage among Syrian Girls in Jordan. London. Available at https://reliefweb.int/sites/reliefweb.int/files/resources/T00_Y0UNG_T0_WED_REPORT_0714_0.PDF.
- Saxena, Prem C., Andre Kulczycki and Rozzet Jurdi (2004). Nuptiality transition and marriage squeeze in Lebanon: consequences of sixteen years of civil war. *Journal of Comparative Family Studies*, vol. 35, No. 2, pp. 241-58.
- Schultz, T. Paul (1981). The Formation of Human Capital and the Economic Development of Africa: Returns to Health and Schooling Investments. Economic Research Papers, No. 37, African Development Bank. Available at https://www.afdb.org/fileadmin/uploads/afdb/Documents/Publications/00157608-EN-ERP-37.PDF.

- Shemyakina, Olga (2009). The Marriage Market and Tajik Armed Conflict. HiCN Working Papers 66, Households in Conflict Network. Available at http://www.hicn.org/wordpress/wp-content/uploads/2012/06/wp66.pdf.
- ______(2013). Patterns in female age at first marriage and Tajik armed conflict. *European Journal of Population*, vol. 29, No. 3, pp. 303-343.
- Shoumaker, Bruno (2013). A Stata module for computing fertility rates and TFRs from birth histories: tfr2. *Demographic Research*, vol. 28, No. 38, pp. 1093-1144.
- Sieverding, Maya, Nasma Berri and Sawsan Abdulrahim (2018). Marriage and fertility patterns among Jordanians and Syrian refugees in Jordan. Working Papers 1187, Economic Research Forum.
- Solon, Gary (1999). Intergenerational Mobility in the Labor Market. In *Handbook of Labor Economics Volume 3, Part A*, Orley Ashenfelter and David Card, eds. Amsterdam: Elsevier, pp. 1761-1800.
- ______ (2002). Cross-country differences in intergenerational earnings mobility. *Journal of Economic Perspectives*, vol. 16, No. 3, pp. 59-66.
- STATA, cluster kmeans and kmedians. Available at https://www.stata.com/manuals13/mvclusterkmeansandkmedians.pdf.
- Staveteig, Sarah (2011). Genocide, nuptiality, and fertility in Rwanda and Bosnia-Herzegovina. PhD thesis, Sociology and Demography, University of California, Berkeley.
- Stewart, Mark B. (2007). The interrelated dynamics of unemployment and low-wage employment. *Journal of Applied Econometrics*, vol. 22, No. 3, pp. 511-531.
- Sundberg, Ralph, and Erik Melander (2013). Introducing the UCDP Georeferenced Event Dataset. *Journal of Peace Research*, vol. 50, No. 4, pp. 523-532.
- Svanemyr, Joar, and others (2013). *The contribution of laws to change the practice of child marriage in Africa*. Inter-Parliamentarian Union. Available at https://www.girlsnotbrides.org/wp-content/uploads/2018/04/IPU-WHO-Child-marriage_study-October-2013.pdf.
- Torres, Andrés Felipe Castro, and B. Piedad Urdinola (2018). Armed conflict and fertility in Colombia, 2000—2010. *Population Research and Policy Review*, vol. 38, No. 2, pp. 173-213.
- Trew, Bel (2019). "Human timebomb": 45,000 children may soon become stateless in post-Isis Iraq, warns rights group. *Independent*, 30 April. Available at https://www.independent.co.uk/news/world/middle-east/iraq-children-isis-human-timebomb-islamic-state-nrc-a8893306.html.
- United Nations Economic and Social Commission for Western Asia (ESCWA). (2015). Child Marriage in Humanitarian Settings in the Arab Region: Dynamics, Challenges and Policy Options. E/ESCWA/ECW/2015/2. Beirut.
- (2017). The Impact of Conflict on Human Development from Childhood to Adulthood: Evidence for the Arab Region.

 Trends and Impacts in Conflict Settings Issue No. 5. E/ESCWA/ECRI/2017/2. Beirut.
- United Nations Population Fund (UNFPA) (2013). State of the World's Population 2013: Motherhood in Childhood: Facing the challenge of adolescent pregnancy. New York. Available at https://www.unfpa.org/publications/state-world-population-2013.
- _____ (2017). State of the World's Population 2017: Worlds apart: Reproductive health and rights in an age of inequality. New York. Available at https://esaro.unfpa.org/en/publications/worlds-apart-reproductive-health-and-rights-age-inequality.
- United Nations Children's Fund (UNICEF) (n.d.). Child marriage. Available at https://www.unicef.org/protection/child-marriage.
- ______(2001). Early Marriage: Child Spouses. Innocenti Digest, No. 7. Available at https://www.unicef-irc.org/publications/pdf/digest7e.pdf.

- (2005). Early Marriage: A Harmful Traditional Practice. New York: UNICEF. Available at https://www.unicef.org/publications/index_26024.html. (2014). Ending Child Marriage: Progress and Prospects. Available at https://data.unicef.org/resources/ending-childmarriage-progress-and-prospects/. United Nations Children's Fund (UNICEF) and International Center for Research on Women (ICRW) (2018). Child Marriage in the Middle East and North Africa. Available at https://www.icrw.org/wp-content/uploads/2018/04/Full-Report-FINAL.pdf. Urdal, Henrik and Chi Primus Che (2013). War and gender inequalities in health: the impact of armed conflict on fertility and maternal mortality. International Interactions, vol. 39, No. 4, pp. 489-510. Urzúa, S. (2016). Keynote speech. Presented at the Expert Group Meeting Conference on the "Socioeconomic Ramifications of Conflict: A Life Cycle Approach Recent Research and Implications for the Arab Region". Valente, Christine (2011a). Children of the Revolution: Fetal and Child Health amidst Violent Civil Conflict. Health, Econometrics and Data Group (HEDG) Working Papers 11/12, HEDG, c/o Department of Economics, University of York. (2011b). What Did the Maoists Ever Do for Us? Education and Marriage of Women Exposed to Civil Conflict in Nepal. Policy Research Working Paper No. 5741. Washington DC: The World Bank. Available at https://openknowledge.worldbank.org/bitstream/handle/10986/3504/WPS5741.pdf?sequence=1&isAllowed=y. Verwimp, Philip and Jan Van Bavel (2005). Child survival and fertility of refugees in Rwanda. European Journal of Population, vol. 21, pp. 271-290. Verwimp, Philip, Davide Osti and Gudrun Østby (2017). Migration, Forced Displacement and Fertility during Civil War: A Survival Analysis. Households in Conflict Network, HiCN Working Papers No. 246.
- Waheed, Muhammad, Tasneem Alam, and Saghir Pervaiz Ghaur (2006). Structural Breaks and Unit Root: Evidence from Pakistani Macroeconomic Time Series. Available at https://ssrn.com/abstract=963958 or http://dx.doi.org/10.2139/ssrn.963958.
- Wodon, Quentin, and others (2017). Ending Child Marriage: Child Marriage Laws and Their Limitations. Children's Investment Fund Foundation, Global Partnership for Education, Save the Children, and the World Bank. Available at http://pubdocs.worldbank.org/en/134161519943385981/WBL2017-Child-Marriage-Laws.pdf.
- Woldemicael, Gebremariam (2010). Declining fertility in Eritrea since the mid-1990s: a demographic response to military conflict. *International Journal of Conflict and Violence*, vol. 4, No. 1.
- (2008). Recent fertility decline in Eritrea: is it a conflict-led transition? Demographic Research, vol. 18, No. 2, pp. 27-58.
- Yazda and The Free Yezidi Foundation (2015). ISIL: Nationals of ICC States Parties Committing Genocide and Other Crimes against the Yazidis. Available at https://www.freeyezidi.org/wp-content/uploads/Corr-RED-ISIL-committing-genocide-ag-the-Yazidis.pdf.

Endnotes

Executive Summary

- 1. Rashad, 2005.
- 2. Cetorelli, 2014.

Introduction

- 3. Neal, Stone and Ingham, 2016.
- 4. UNICEF, n.d.
- 5. Cetorelli, 2014; Save the Children, 2014; Clifford, 2009; Shemyakina, 2009, 2010; Randall, 2005.
- 6. Reilly (2009); Cohn (2013).

Chapter 1

- 7. Stewart, 2007.
- 8. Cunha and Heckman, 2007; Currie and Almond, 2011.
- 9. Almond, Currie and Duque, 2016.
- 10. Camacho, 2008; Akresh, Lucchetti and Thirumurthy, 2012; Brown, 2018; Valente, 2011a; Leon, 2012; Duque 2017.
- 11. Duque, 2017.
- 12. Ibid.
- 13. UNFPA, 2013.
- 14. Amnesty International, 2020.
- 15. Heckman and Cuhna, 2007.
- 16. Ibid.
- 17. Buvinic and others, 2013.
- 18. Behrman and others, 2017.
- 19. UNICEF, 2001.
- 20. Behrman and others, 2017; Black and Devereux 2010; Corak 2006; Solon 1999, 2002.
- 21. For a detailed analysis on the effects of early pregnancy on girls' health, human capital and economic potential, please see UNFPA, 2017.
- 22. UNFPA, 2017; Rashad, Osman and Roudi-Fahimi, 2015.

Chapter 2

- 23. Nobles, Frankenburg and Thomas, 2015; Urdal and Che, 2013; Verwimp, Osti and Østby, 2017.
- 24. Neal, Stone and Ingham, 2016.
- 25. Ibid.
- 26. Staveteig, 2011.
- 27. Ibid.

- 28. Randall (2005) in Mali; Clifford (2010) and Valente (2011b) in Nepal; Staveteig (2011) in Rwanda; Cetorelli (2014) in Iraq; and Sieverding, Berri and Abdulrahim (2018) for Syrian refugees in Jordan.
- 29. The demographic transition refers to a series of changes in mortality and fertility rates that a country goes through when transitioning from non-industrial to industrial, transitioning from a stage of high birth and death rates to a stage of low birth and death rates.
- 30. Saxena, Kulcyczki and Jurdi (2004) in Lebanon; Blanc (2004) and Woldemiceal (2008, 2010) in Eritrea, de Walque (2006) and Heuveline and Poch (2007) in Cambodia, and Khawaja et al (2009) in the West Bank and Gaza.
- 31. Hill, 2004.
- 32. Kraehnert, and others, 2019.
- 33. Neal, Stone and Ingham, 2016.
- 34. Becker 1981; Schultz 1981.
- 35. Verwimp and van Bavel, 2005.
- 36. Rosenzweig and Schultz 1989.
- 37. Staveteig, 2011.
- 38. Mason, 1986.
- 39. Neal, Stone and Ingham, 2016.

Chapter 3

- 40. Rashad, 2005, p. 1.
- 41. Rashad, Osman and Roudi-Fahimi, 2015.
- 42. Rashad, 2005, p. 1.
- 43. Ibid.
- 44. UNICEF and ICRW, 2018, p. 40; The rates in the Arab region are lower than the regions of South Asia, sub-Saharan Africa, and Latin America and the Caribbean.
- 45. Rashad, Osman and Roudi-Fahimi, 2015.

Chapter 4

- 46. Wodon and others, 2017.
- 47. ESCWA, 2015.
- 48. Ibid.
- 49. Wodon and others, 2017.
- 50. ESCWA, 2015.
- 51. United Nations, International Covenant on Economic, Social and Cultural Rights 1966, Treaty Series, vol. 993, No. 14531.
- 52. United Nations, International Covenant on Civil and Political Rights 1966, Treaty Series, vol. 999, No. 14668.
- 53. General Assembly resolution 1763 A (XVII).
- 54. General recommendation No. 21.
- 55. General recommendation No. 24.
- 56. CEDAW/C/GC/30.
- 57. CEDAW Committee and the Committee on the Rights of the Child Joint General recommendation No. 31.
- 58. CEDAW/C/GC/35.
- 59. Iraq submitted its VNR in 2019 and Libya will submit its VNR in 2020. See https://sustainabledevelopment.un.org/vnrs/.
- 60. See the Yemen page on https://www.girlsnotbrides.org/where-does-it-happen/atlas/.
- 61. See the Libya page on https://www.girlsnotbrides.org/where-does-it-happen/atlas/.
- 62. A/74/249.

- 63. HRW, 2017.
- 64. Gibril and Tashani, 2019.
- 65. CEDAW/C/IRQ/CO/4-6, p. 7.
- 66. Ibid., p. 16.
- 67. CRC/C/IRQ/CO/2-4.
- 68. Ibid.
- 69. CEDAW/C/YEM/CO/6.
- 70. CRC/C/YEM/CO/4.

Chapter 5

- 71. Department of Peace and Conflict Research, Uppsala University, n.d.
- 72. Sundberg and Melander, 2013; Uppsala Conflict Data Program, 2019.
- 73. Croicu and Sundberg, 2017.
- 74. Ibid.

Chapter 6

- 75. A Stata module for computing fertility rates and TFRs from birth histories: tfr2; see Shoumaker, 2013, p. 1095.
- 76. Rutstein and Rojas, 2006.
- 77. Ibid.
- 78. Cetorelli, 2014.
- 79. Ibid.
- 80. Ibid.
- 81. No violence region = Dohuk, Sulaymaniyah, and Missan; Low violence = Erbil, Karbala, Wasit, Najaf, Al-Qadisiya, Thi-Qar and Basra; Medium violence = Kirkuk, Diyala, Al-Anbar, Babil, and Salahaddin; and High violence = Ninewa and Baghdad. The classification uses clustering based on kernel density estimation nearest local maximum searching algorithm of the UCDP GED data.
- 82. The tests for structural break are presented in the appendix.
- 83. No violence region = Tubruk, Derna El-Jabal, El-Akhdar, Ajdabya, Sert/Jafra, Sebha/El-Shate, Tarhuna, Tripoli and El-Jabal El-Gharbi; Low violence = Zwara, Murzuk, Wadi El-Hayat, Musrata and Qasr Ben-Ghesheer; Medium violence = Ben-Ghazi and El-Wahat/El-Kufra; High violence = El-Merqab, Jfara and Zwara.
- 84. Girls Not Brides, n.d.
- 85. Low violence = Ibb, Taiz, Al-Jawf, Hajjah, Al-Hodiehah, Dhamar, Sadah, Sanaa, Aden, Lahj, Al-Mhweit, Al-Mhrah, Amran, Aldhalae and Reimah; Medium violence = Sanaa City, Al-Baidha, Hadramout, Shabwah and Mareb; High violence = Abyan.

Chapter 7

- 86. Cetorelli, 2014.
- 87. Shoumaker, 2013, p. 1097; Rutstein and Rojas, 2006.
- 88. The surveys overlap at the years of transition and the confidence intervals suggest that we are neither over nor underestimating the rates.
- 89. An important source of variation, even under the best of circumstances, is sampling error.
- 90. Ministry of Public Health and Population-MOPHP/Yemen and others, 2015, p. 44.

Chapter 8

- 91. Central Statistical Organization (CSO) [Iraq], and others (2019).
- 92. Svanemyr, and others (2013).

Appendix

- 93. See, for example, the previous issue in the present report's series, ESCWA, 2015, and its references.
- 94. The series of National Surveys on Family Health for Libya (1997, 2003 and 2007) recently added a new survey for the year 2014. As soon as the data quality of the most recent survey is verified, it would be possible to undertake an assessment of the impact of the recent wave of violence on the health status of the population (and other variables, as enabled by the surveys).
- 95. Sundberg and Melander, 2013. Data and related documents are available at http://ucdp.uu.se/downloads.
- 96. Croicu and Sundberg, 2016, p. 9.
- 97. The GED currently excludes the Syrian Arab Republic because of consistency and clarity issues. However, that did not affect the present study, since only Iraq and Yemen are included in the econometric analysis.
- 98. See Stata Cluster kmeans and kmedians https://www.stata.com/manuals13/mvclusterkmeansandkmedians.pdf.



It is universally agreed that child marriage is a core development and human rights issue, as it hinders the achievement of the 2030 Agenda for Sustainable Development and its Sustainable Development Goals, and contravenes several human rights frameworks. Furthermore, child marriage and increased adolescent fertility are likely to have long-term effects not only on girls and their immediate family, but also on society as a whole, given that child marriage severely hinders the ability of women and girls to participate in a robust, thriving and stable society and region.

This research considers the growing adversities faced by women and girls in conflict-affected Arab countries, noting that younger girls are increasingly disadvantaged by heightened perceptions of insecurity and exposure to violence in their communities, including child marriage. Child marriage has also been linked to the transmission of intergenerational disadvantage. This research adds another dimension to the links between violent conflict, marriage patterns and fertility among young women, and the role of public policies in mitigating such practices in conflict-affected countries. The results add to the understanding of how demographic changes can generate dynamics of social exclusion, leading to self-perpetuating poverty traps and long-term disempowerment of women and girls.

